UNIVERSITY OF NEW SOUTH WALES CRICKET CLUB

ANNUAL REPORT

2003/04

CONTENTS

Past Office Bearers	4
Office Bearers 03/04	6
Award Winners	7
Club Honours	11
Premiership Winning Teams	12
President's Report	14
2003/04 Captains' Statistics	15
Coaching Report	16
First Grade Report	17
Second Grade Report	30
Second Grade Report	30
Fourth Grade Report	47
Fifth Grade Report	56
Sixth Grade Report	64
Poidevin-Gray Shield Report	72
A.W. Green Shield Report	80
AUG 2003 Report	80
Dubbo "Country Tour" Report	80
Combined Club Statistics	85
Ladies Team Report	95
Career Statistics	96
Club Records	110
Partnership Records	115
Treasurer's Report 2004	115





PAST OFFICE BEARERS

PATRON

Prof RH Myers	1973-81
Prof M Birt	1981-85

Hon G Samuels AC, QC 1985-94 (Life Patron 1994)

Sir Anthony Mason AC 1994-

PRESIDENT

Major Wilthew	1951-53	Y Marshall	1976-77
Prof AE Alexander	1953-57	A Epstein	1977-79
Prof EB Smyth	1957-61	Dr J Ingleson	1979-86
Prof HJ Oliver	1961-63	D Meagher	1986-90
Prof SE Livingstone	1963-64	G Clark	1990-91
Dr EC Watton	1964-66	C Chapman	1991-01
CH Barrington	1966-76	P Jourdain	2001-

HONORARY SECRETARY

V Turner	1951-53	JR Wegner	1969-72
		ē	
J Brooks	1953-54	Dr JP Barford	1972-75
C Davis	1954	RP Zabell	1975-76
Dr EC Watton	1954-55	GF Mullins	1976-77
Dr B Frawley	1955-56	Ms J Ratcliffe	1977-79
JR Beard	1956-58	AN McMaster	1979-83
R Warroner	1958-59	S Campbell	1983-84
MJ Reidy	1959-60	L Darmody	1984-87
CH Barrington	1960-62	P Godber	1987-93
D Lacey	1962-63	JO Carmichael	1993-96
GM Garland	1963-65	AC Jones	1996-97
MJ Gosling	1965-66	C Vonwiller	1997-98
Dr PJ Schofield	1966-67	M Sanders	1998-03
JE Pratley	1967-69	P Serov	2003-
=			

HONORARY TREASURER

R Emerson	1954-56	HW Hopkins	1971-74
G Wilton	1956-57	RW Merrell	1974-79
W Dwyer	1957-60	PE James	1979-80
J MckMiddleton	1960-61	MT Sample	1980-86
JT Hall	1961-64	P Jourdain	1986-97
J Chegwyn	1964-66	D Quinlin	1997-01
A Conomos	1966-67	T Buckett	2001-02
GJ Cole	1967-69	J Dixon	2002-
D Wills	1969-70		
PC Emery	1970-71		

Annual Report 2003/04

OFFICE BEARERS 2003/04

PRESIDENT Peter Jourdain

HONORARY SECRETARY Paul Serov

CHAIRMAN OF SELECTORS Jim Dixon

HONORARY TREASURER Jim Dixon

HONORARY AUDITOR David Quinlin

MANAGEMENT COMMITTEE

P Jourdain (Chairman) O Higgins M Leahy
J Dixon D Sue P Serov
G Lawson G Clark M Sanders
G Livingstone J Plunkett-Cole D Jebb
C Thomas P Maguire M Hone

LIFE MEMBERS

HC Bundy MJ Reidy J Beard Dr EC Watton Pr SE Livingstone J Mck Middleton **CH** Barrington GN Garland A Taylor **RW Merrell** A Epstein I Martel J Rogers M Ray JD MacFarlane Pr J Barford PE James G Lawson

G Livingstone JG Robson G Robinson
D Meagher J Dixon M Slater
C Chapman G Clark M Sanders
D Lemon T Boyce P Jourdain

R Stark

UNSW SPORTS ASSOCIATION LIFE MEMBERSHIP

J Martel G Lawson

SELECTION COMMITTEE

J Dixon (Chairman) D Carson T Buckett/M Leahy

D Jebb R Bennett/P Mitchell P Serov

BLUES COMMITTEE

G Lawson G Livingstone J Martel

SCA DELEGATES

G Lawson (NSWCA) M Sanders

SPORTS ASSOCIATION DELEGATES

P Maguire C Thomas

AWARD WINNERS

AUSTRALIAN REPRESENTATIVES

1979-90 G Lawson1993- M Slater

THE AUSTRALIAN SPORTS MEDAL

1999-00 G Lawson

THE UNSW SPORTING HALL OF FAME

2002-03 G Lawson

SHEFFIELD SHIELD REPRESENTATIVES

1977-78 G Watson	1982-83	M Ray	1995-96 J Young
1977-92 G Lawson	1991-	M Slater	

BLUES WINNERS

LJ Lawrence	J Rogers	G Watson
J Piggott	J Mck Middleton	JG Robson
D March	DC Clark	JS Dixon
RSJ Levi	RWD Robertson	J Baker
HC Bundy	GC Robinson	G Livingstone
PA Ward	JB Martel	M Back
MJ Reidy	M Ray	A White
K Daly	S Van der Sluys	M Phelps
J Chegwyn	P Grattan-Smith	D Carson
JM Healy	C Chapman	T Richardson
R Warrener	G Lawson	

SPORTS RECOGNITION AWARD

CH Barrington	JE Ingleson	J Rogers
A Epstein	RW Merrell	J Dixon
GM Garland	JD MacFarlane	M Sanders

BEN LEXCEN SCHOLARSHIPS

W Faulkner	D Carson	D Christian
A Fleming	T Hoare	J Day
M Phelps	T Richardson	S McKay

TED DAVIS TROPHY - PLAYER OF THE YEAR


1967-68 GJ Cole	1980-81 M Ray	1993-94 J Young
1968-69 AJ Taylor	1981-82 JG Robson	1994-95 M Phelps
1969-70 GM Garland	1982-83 N Perger	1995-96 JG Robson
1970-71 GM Garland	1983-84 G Robinson	1996-97 A Lindsay
1971-72 PJ Schofield	1984-85 G Clark	1997-98 J Stam
1972-73 GM Garland	1985-86 G Livingstone	1998-99 I Salisbury

1973-74 M	Ray	1986-87	M Gregg	1999-00 A Lamb
1974-75 M	Ray	1987-88	A Clements	2000-01 D Carson
1975-76 M	Ray	1988-89	J Baker	2001-02 R Stark
1976-77 S (Campbell	1989-90	JG Robson	2002-03 R Stark
	-	1990-91	J Baker	2003-04 D Christian
1978-79 M	O	1991-92	M Slater	
1979-80 I K	•	1992-93	D Gallop	
	Morris Fielding		•	
CAI TAIN JOHN I	VIORKIS I IELDING	IKOIII	<u>. 1</u>	
1958-59 J N	/liddleton	1974-75	I Smith	1990-91 A Pratt
1959-60 R V	Werley	1975-76	C Chapman	1991-92 S Norbury
1960-61 D	Lacey	1976-77	D Meagher	1992-93 G Hill
1961-62 H	Boulton	1977-78	D Meagher	1993-94 A Pratt
1962-63 R S	Smith	1978-79	J Barford	1994-95 M Kovacs
1963-64 G S	Sylvester	1979-80	C Hanger	1995-96 B Schirmer
1964-65 J N	•		I Sackett	1996-97 A Lamb
1965-66 D		1981-82	J Sackett	1997-98 S Mohideen
1966-67 GJ			B Everett	1998-99 A Neilan
1967-68 RS			B Everett	1999-00 A Lamb
1968-69 D			M Back	2000-01 A Pratt
			J Dixon	2001-02 A Neilan
			M Back	2002-03 C Britton
1971-72 J N			M Kovacs	2003-04 A Neilan
1971-72 J N			D Cummins	2005-04 A INCHAIT
1972-73 J N			A Pratt	
		1909-90	Arrau	
BARR-TURN TRO	<u>PHY</u>			
1968-69 R I	Lucas	1980-81	D Meagher	1992-93 D Trafford
1969-70 G			J Robson	1993-94 M Phelps
1970-71 R I			R Stark	1994-95 M Gregg
1971-72 PI		1983-84		1995-96 T Buckett
			P Scolari	1996-97 D Jebb
1973-74 R I			M Ryan	1997-98 D Stephen
1974-75 Jol			E Robb	1998-99 T Hoare
1975-76 Ric	J		J Dixon	1999-00 MPlunkett-Cole
	•		J Gallagher	2000-01 M Mag
1977-78 J C			M Kovacs	2001-02 P Carson
1978-79 G			P Sinclair	2002-03 M Leahy
1979-80 D			M Hayward	2003-04 A Langdon
		1771-72	Wi Hay waru	2005-04 A Languon
CLUBMAN OF TH	<u>E YEAR</u>			
1991-92 P T	Trimble 1	1996-97	AC Jones	2000-01 D Jebb
1992-93 D	Downing	1997-98	GLawson/JDixon	2001-02 P Richardson
1994-95 M	Kovacs	1998-99	M Sanders	2002-03 D Sue
1995-96 J C	Carmichael	1999-00	J Plunkett-Cole	2003-04 P Serov
JOHN ROGERS T			RAY PLAYER OF THE Y	(EAR
•				
1983-84 M	,		P Sinclair	1997-98 A Lamb
1984-85 L C	•		M Hayward	1998-99 R Hamman
1985-86 S C			D Gainsford	1999-00 T Hoare
1986-87 M			M Payne	2000-01 M Elliott
1987-88 A			S Mohideen	2001-02 A Langdon
1988-89 A	Flemming	1995-96	B Nott	2002-03 D Christian


1989-90 A Flemming ROOKIE AWARD	1996-97 P Hemphill	2003-04 D Christian
ROORIE AWARD		
1989-90 B Calver	1993-97 Not Awarded	2000-01 S Bray
1990-91 D Trafford	1997-98 T Hoare	2001-02 G McDonald
1991-92 M Hayward	1998-99 T Cox	2002-03 M O'Connor
1992-93 M Phelps	1999-00 D Bandhari	2003-04 M Creed
LADIES PLAYER OF THE YEAR		
1989-90 J Van Ardenne	1995-96 A Sanders	2000-01 G Connolly
1990-91 J Van Ardenne	1996-97	2001-02 J Miller
1991-92 J Van Ardenne	1997-98 G Connolly	2002-03 G Connolly
1992-93 P van Oploo	1998-99	2003-04 No Ladies Team
1994-95 S Zeppos	1999-00	

DOUBLE WICKET COMPETITION

1971-72	D Wills/J Howe	1983-84 No contest
1972-75	No contest	1984-85 M Back/E Robb
1975-76	P Grattan-Smith/G Lawson	1985-86 Rained out
1976-77	No contest	1986-87 J Abbott/J Wilcher
1977-78	N Jansson/M Herring	1987-88 G Lawson/A Shaw
1978-79	S Campbell/I Kellaway	1988-93 No contest
1979-81	No contest	1993-94 M Hayward/R Wickramasena
1981-82	J Robson/J Gallagher	1994-04 No contest
1982-83	I Robson/P Jourdain	



Watching on at the inaugural UNSW City vs Country match – M Slater, J Dixon, D Christian and P Serov



Above: Crewers hands on the Barr-Turn jacket to a very deserving recipient – "Alfie" Langdon.

Below: Andrew Neilan was the leading $1^{\rm st}$ Grade keeper in Sydney and a worthy winner of the Club Fielding award. Shaker doing his best to make two otherwise ordinary blokes look good.



CLUB HONOURS

MUNICIPAL AND SHIRES COMPETITION (ENTERED 1951)

B Division Premiers	1963-64
A Division Premiers	1964-65
Club Champions	1964-65
A Division Premiers	1965-66
Club Champions	1965-66
B Division Premiers	1966-67
Club Champions	1966-67
A Division Premiers	1967-68
B Division Premiers	1967-68
Club Champions	1967-68
Club Champions	1968-69
A Division Premiers	1970-71
Club Champions	1970-71
A Division Premiers	1971-72
Club Champions	1971-72
D Division One-Day Premiers	1986-87

GRADE COMPETITION (ENTERED 1973-74)

2nd Grade Encouragement Award	1974-75
3rd Grade Encouragement Award	1975-76
1st Grade Premiers	1976-77
Poidevin-Gray Premiers	1976-77
2nd Grade Premiers	1977-78
Club Champions	1978-79
1st Grade Premiers	1980-81
Fifth Grade Premiers	1995-96

INTER-VARSITY

Champions	1974-75
Champions	1986-87
Champions	1988-89
Champions	1995-96
Champions	2003-04

WOMEN'S CRICKET

Third Grade Premiers 2001-02

PREMIERSHIP WINNING TEAMS

B Division 1963-64

HC Bundy (C), TD Creer (VC), RG Ballantyne, R Bayfield, DC Clark, J Hollington, I Lowe, F Martin, I Potter, G Sylvester, RW Smith, C Relton (12th).

A DIVISION 1964-65

J Chegwyn (C), J Mck Middleton (VC), BG Andrews, DC Clark, RG Ballantyne, K Daly, G Garland, J Piggott, G Sylvester, JJ Reidy, PA Wark.

A DIVISION 1965-66

J Chegwyn (C), J Mck Middleton (VC), CH Barrington, R Bayfield, A Bishop, GJ Cole, D Lacey, D Popcock, AJ Taylor, AR Turner, DE Willis.

A DIVISION 1967-68

HC Bundy (C), JE Pratley (VC), BG Andrews, RG Ballantyne, JN Healey, H Herbert, RSJ Levi, I Lowe, PJ McEarchran, J Mck Middleton, DE Wills, PC Emery (12th).

B Division 1967-68

RW Lucas (C), PJ Schofield (VC), CH Barrington, D Brady, R Bayfield, GJ Cole, J Piggott, C Relton, AJ Taylor, AR Turner, PA Ward.

A DIVISION 1970-71

JE Pratley (C), GM Garland (VC), GJ Cole, BR Cos, AE Dietsch, PA Heaney, JB Martel, Z Pirjevec, RWD Robertson, GG Robinson, DG Smith.

A Division 1971-72

GM Garland (C), AE Dietsch (VC), GJ Cole, BR Cos, PA Heaney, JB Martel, GAN Preston, CAP Samerasekera, AJ Taylor, P Whalen, DE Wills, HW Hopkins, RWD Robertson, GG Robinson.

INTER-VARSITY CHAMPIONS 1974-75

J Martel (C), C Chapman, J Robson, P James, J Barford, S Tait, R March, S Wiblin, C Brown, R Zabell, G Kirkwood, D Barbour, M Ray, P Grattan-Smith.

2ND GRADE ENCOURAGEMENT AWARD 1974-75

R Robertson, G Garland, A Taylor, P Burnett, D Smith, D Barbour, P Watkins, C Brown, G Kirkwood, A Jacobs, P Grattan-Smith, A Wijeratne, P Noble.

3RD GRADE ENCOURAGEMENT AWARD 1975-76

J Ingleson, C Kiefel, I Smith, B Cox, G Cole, G Garland, S Howard, M Bryce, R Zabell, J Cutler, T Haymet.

1ST GRADE 1976-77

J Rogers (C), J Martel, R Pym, G Watson, G Livingstone, C Chapman, J Robson, G Lawson, J O'Brien, P Deegan, M Ray, S Campbell, P Grattan-Smith, M Watt.

POIDEVIN-GRAY 1976-77

J Robson (C), M Bryce, J Carmichael, S Howard, N Jansson, P Jourdain, G Kirkwood, G Lawson, G Livingstone, D Meagher, N Perger, M Watt.

2ND GRADE 1977-78

T Buddin (C), P Deegan, R Campbell, N Jansson, P Tout, B Handley, G Kirkwood, R Pym, R March, G Robinson, I Smith, J Martel, N Perger, D Pratt, P Emery, J Sands, P Jourdain.

1ST GRADE 1980-81

M Ray (C), T Buddin, C Chapman, G Lawson, B Handley, C Hanger, J Dixon, P Tout, N Perger, S Campbell, N Jansson, G Livingstone, J Robson, A Wijeratne, D Meagher.

D DIVISION M&S ONE-DAY PREMIERS 1986-87

D Bell (C), D Hughes, J Hughes, P Bush, S Bell, M Howe, D Joseph, G Morgan, D Graham, J Warrington, D Fitzsimmons.

INTERVARSITY CHAMPIONS 1986-87

J Baker (C), J Abbott, B Cooper, A Szabo, J Martin, S O'Brien, D Roper, W McKay, L Gray, P Warrington, M Palin, N Horne, M Back, J Orchard.

INTERVARSITY CHAMPIONS 1988-89

A Shaw (C), P Sinclair, D Coots, A Flemming, M Kovacs, N Wood, A White, A McCallum, T Grosser, S Raju, D Cummins.

INTERVARSITY CHAMPIONS 1995-96

M Phelps (C), P Carson, D Carson, D Culhane, S Mohideen, M Leahy, P Levett, P Searle, S Gerber, M Hayward, A Cavill, G Shanthan

FIFTH GRADE PREMIERS 1995-96

R Stark (C), P Searle, C Neal, C Jameson, S Gerber, T Buckett, G Shepherd, P Carson, G Harris, P Levett, M Robson, G Clark, M Hughes.

WOMEN'S THIRD GRADE PREMIERS 2001-02

Jess Miller, Anita Martel, Jo Skinner, Cathy Firkin, Michelle Hone, Cassandra Lees, Karen Soo, Jill Kinna, Gemma Connolly, Lena Caruso, Nikki Martel, Sophie Anderson, Jackie Kimber

INTERVARSITY CHAMPIONS 2003-04

Chris Thomas ©, Sohail Mohideen, Omar Zaffar, Jim Day, David Mann, David Mitchell, Jim Byrne, John MacCallum, Nigel Singh, Will Sommerville, Nathan Ball, Michael Watson

PRESIDENT'S REPORT

PETER JOURDAIN

CAPTAIN'S RECORDS 2003/2004

Grade	Captain	Mts	Res	ult C	ode								Pts	Pts	Pts	%	Pos
	•		01-	03-	07-	08-	09a	09b	10-	11-	13-	00-	For	Ag.	Av.		
1st	Carson, David. J.	10	0	0	2	0	1	2	4	0	1	0	12	34	64	18.75	
	Slater, Micheal. J.	2	0	0	0	0	1	0	1	0	0	0	0	6	12	0.00	
	Total	12	0	0	2	0	2	2	5	0	1	0	12	40	76	15.79	17th
2nd	Buckett, Timothy. F.	7	0	0	4	0	0	0	3	0	0	0	24	18	42	57.14	
	Leahy, Mark. C.	8	1	0	2	0	1	1	2	0	1	0	22	22	56	50.00	
	Total	15	1	0	6	0	1	1	5	0	1	0	46	40	98	46.94	7th
3rd	Dixon, James. S.	15	0	0	7	0	0	2	6	0	0	0	42	36	90	46.67	
	Total	15	0	0	7	0	0	2	6	0	0	0	42	36	90	46.67	9th
4th	Jebb,David.C.	15	0	0	8	0	0	1	6	0	0	0	48	36	90	53.33	
	Total	15	0	0	8	0	0	1	6	0	0	0	48	36	90	53.33	7th
5th	Bennett,Robert.J.	3	0	0	0	0	1	0	2	0	0	0	0	12	18	0.00	
	Fuss,Gary	2	0	0	0	0	1	0	1	0	0	0	0	6	12	0.00	
	Mitchell, Peter.B.	9	0	0	3	0	1	1	4	0	0	0	18	24	54	33.33	
	Robson, James. G.	1	0	0	0	0	0	0	1	0	0	0	0	6	6	0.00	
	Total	15	0	0	3	0	3	1	8	0	0	0	18	48	90	20.00	18th
MC	Serov,Paul	14	0	0	6	0	0	0	7	0	1	0	36	52	88	40.91	
	Total	14	0	0	6	0	0	0	7	0	1	0	36	52	88	40.91	8th
GS	Matthews, Nolan. G.P.	7	0	0	1	0	0	0	6	0	0	0	6	36	42	14.29	
	Total	7	0	0	1	0	0	0	6	0	0	0	6	36	42	14.29	20th
LO	Carson, David. J.	5	0	0	2	0	0	0	3	0	0	0	12	18	30	40.00	
	Slater, Micheal. J.	2	0	0	1	0	0	0	1	0	0	0	6	6	12	50.00	
	Total	7	0	0	3	0	0	0	4	0	0	0	18	24	42	42.86	9th
PG	Christian, Daniel. T.	6	0	0	0	0	0	1	5	0	0	0	0	30	36	0.00	
	Total	6	0	0	0	0	0	1	5	0	0	0	0	30	36	0.00	20th
Club	Total	106	1	0	36	0	6	8	52	0	3	0	226	342	652	34.66	16th

Explanation of Headings

Mts	Matches a	s Captain

- 01- Outright win after leading on first innings
- 03- Outright win after trailing on first innings
- 07- Win on first innings
- 08- Tie on first innings
- 09a- Draw
- 09b- No Result
- 10- Loss on first innings
- 11- Outright loss after leading on first innings
- 13- Outright loss after trailing on first innings
- 00- Bye
- Pts for Points obtained
- Pts Ag. Points obtained by opposition against
- Pts Av. Points available
 - % Percentage of points obtained against points available
 - Pos Final position/placing in competition

COACHING REPORT

My first Report as Club Coach...a report on a year that saw us "soar" from a decidedly mediocre 12th in the Club Championship last season to an extremely ordinary 16th this year. On the basis of those raw facts I probably should hand in my resignation right here and now in this appropriate public forum.

But I am encouraged by what some have said to me about the higher standards of trainings and am keen to keep going and see if our Club Championship performance can head substantially in a positive direction next season. I know it will because our Club Championship performance normally mirrors that of 1st Grade and there is already a much more committed and enthused attitude among the higher grade players for next season. This is a direct result of the fact that Warren Smith will be taking on the 1st Grade and "Elite" batting and fielding coach role next season. This is a most welcome and needed development for the Club and particularly for the higher grade players – I do hope the signs these players are displaying in the off season extend into the pre-season and season proper as they will need this to improve on their performances (read thinking, commitment and attitude) last year.

Most people who know me understand that I have trouble compiling a "Report" as such and easily lapse into essay and opinion...the following is no exception. But please indulge me as I try to summarise some of the issues I steadfastly believe we need to overcome if we are to dominate grade cricket. Hearteningly, some of these issues seem to be being dealt with if what I am seeing from the higher grade players now (mentioned already above) is a good indication.

Throughout the Club the vast majority of players continue to play, train and otherwise prepare for their cricket at levels far below what is needed of grade cricketers and far below what they are capable of. And it is not as though players have not been informed of the need for greater efforts and thought...Henry and I (at least) say it all the time and have done so for years.

My big disappointment is not necessarily our lowly Club Championship showing, as winning is not the goal per se...it is, of course, a common outcome if our real goals are achieved (ie enjoying our cricket and putting in maximum effort to ensure we play as well as we can for the benefit of our team/Club). But it is these real goals that are seemingly miles away from achievement, although it is hoped that Warren's involvement at the Club next year will help change this, at least in the higher grades.

In our "Player's Handbook 2003/04" I included a fairly extensive discussion of what I was looking for, as Club Coach, from players at training and in their broader preparation for playing at the high standards required of grade cricket. I feel like people must, regardless of what they say to my face, not take me seriously, because I would suggest that no more than perhaps 3 or 4 players could tell me I even wrote this "Coaches Message", let alone know what I had asked from the Club players. Perhaps I should have constantly been testing people on it...and perhaps that is what I will do next season...but it seems to me to be symptomatic of a Club Culture that has been developing for way too long. A culture of feeling (even knowing) you are a talented cricketer and being satisfied (normally within yourself) that the experience of going out each match day and feeling like you have tried hard is sufficient. Any preparation required for that match day effort is something other people (ie the Club) need to place on the proverbial platter (silver spoon?) for them.

Cricket is not to live and die for and I appreciate at least as much as anyone that there are plenty of more important things in life. And yes, the Club can and should try to co-ordinate and run better practices for the benefit of its playing members...a task I specifically wanted to do and believe I had at least a modicum of success with in Season 2003/04. But that is not the point! The point is that individuals need to understand that Grade cricket requires significant individual (and team)

preparation and effort if we want to perform as well as we can and, much more importantly, not let your team and club mates down. And that effort is not really that onerous if people think about what they are doing and use their time wisely (even, perhaps, reading the Club Coach's message and understanding what he is trying to do). But it will ALWAYS be up to the individual to make what he will out of the opportunities available in Grade cricket – and most of our Club miss that point. There are plenty of people worth listening to and learning from at this great Club so everyone should make use of that resource...but please, each and every individual, put in "the hard yards" that are so often talked about and required. Your team, the Club and yourself will benefit immensely from some additional effort and thought. I hope that next season a Pom (like Bill Kirby last season) will not be the best, smartest and most committed person at each training session.

Thanks to Henry for his (always) wise words on the coaching front and for getting involved much more than his time really permits. The "Club Legend" of Club Legends. Also to Ferls for introducing some handy fielding drills and doing a great job with the Green Shield side in difficult circumstances. Thanks to Shaker for doing so much to try to instill a fitness consciousness in some very lazy club members, and to Ollie for stepping into that breach on a few occasions. As always, the practises only run as smoothly and effectively as they do through the tireless and selfless contribution of Peter Richardson in organising the net sessions, helping me set things up and pull them down at the end of practises (a lot of it done on his own), and being a great resource to tap into for ideas and training options.

Bring on 2004/05!

JIM DIXON

FIRST GRADE REPORT



MATCH SUMMARIES

1st Grade Two Day Matches 2003/2004

	Venue	LO 1st Inns of:	Score	Ov.	1st Inns of:	Score	Ov.
2	Village Green	Uni.of NSW	311	95.2	Mosman	1/125	23.2
		Watson, Michael. G.	96	-163	Hayward, Matthew. W.	1/23	4
		Elliott,Michael.R.	59	-131			
		Hayward, Matthew. W.	49	-87			
		Ferley,Robert.S.	44	-111			
		Play Stopped Due to Rain	n				
	Result:	09-No Result (0 points)					
3	North Sydney 1	Uni.of NSW	109	44	North Sydney	4/236 d.	64
		Carson,David.J.	27	-68	Cox, Timothy.D.	2/32	9
		Watson, Michael. G.	22	-21	Hayward, Matthew. W.	2/42	13
		(2nd Inns):	6/191	76			
		Slater, Michael. J.	73	-84			
	Result:	10-Loss on first innings (0) points)				
4	Waitara Oval	Uni.of NSW	269	101	Northern Districts	1/270	74.3
		O'Connor, Mitchell.W.	63	-93	Cox,Timothy.D.	1/52	14
		Watson, Michael. G.	41	-84			
		Ferley,Robert.S.	40	-126			
		Day, James. R.F.	28	-50			

	Result:	10-Loss on first innings	(0 points)				
5	Howell Oval	Uni.of NSW	242	93.4	Penrith	9/246	74.4
J	Tiowen ovar	O'Connor, Mitchell.W.	82		Ferley,Robert.S.	5/111	29.4
		Carson, David. J.	55	-148	•	2/37	14
		Christian, Daniel. T.	36	-98	Danenbergsons, Karl	2/59	23
	Result:			-90	Danenbergsons, Kan	2/39	23
,		10-Loss on first innings Uni.of NSW		06	Ct Carres	NT/-	
6	Village Green		7/376	96	St.George	N/a	
		Christian, Daniel.T.	120	-238			
		Elliott,Michael.R.	96 5 0	-114			
		Carson, David. J.	59	-139			
		Ferley, Robert.S.	49*	-35			
		(No Play Day Two Due	to Rain)				
	Result:	09-No Result (0 points)					
7	Village Green	Eastern Suburbs	6/414 d.	96	Uni.of NSW	269	70.3
		Cox,Timothy.D.	2/83	25	Christian, Daniel. T.	63	-100
		Ferley,Robert.S.	2/151	34	Carson, David. J.	45	-69
					Ferley, Robert.S.	35	-47
	Result:	10-Loss on first innings	(0 points)				
8	Bankstown Oval	Uni.of NSW	114	55.1	Bankstown	9/165 d.	29
		Carson, David. J.	25	-76	Thomas, Christopher. M.	4/41	6
					Cox, Timothy.D.	3/30	10
		(2nd Inns):	136	36.1	(2nd Inns):	3/86	17.5
		O'Connor, Mitchell.W.	42	-41	Stephen, Darren. J.	2/28	9
		Watson, Michael. G.	33	-58	1 , ,		
	Result:	13-Outwright loss after	trailing on	first in	nnings (0 points)		
		Ü	Ü				
10	Caringbah Oval	Sutherland	254	85.5	Uni.of NSW	0/17	7
		Ferley,Robert.S.	4/80	29			
		Christian, Daniel. T.	3/10	4.5			
			5/10	4.5			
		(No Play Day Two Due		1.5			
	Result:			4.0			
11	Result: Village Green	(No Play Day Two Due			Uni.of NSW	95	34.1
11		(No Play Day Two Due 09-No Result (0 points)	To Rain)		Uni.of NSW Christian,Daniel.T.	95 35	34.1 -54
11		(No Play Day Two Due 09-No Result (0 points) UTS-Balmain	To Rain) 242	80.2			
11		(No Play Day Two Due 09-No Result (0 points) UTS-Balmain Christian,Daniel.T.	To Rain) 242 3/28	80.2 9			
11		(No Play Day Two Due 09-No Result (0 points) UTS-Balmain Christian,Daniel.T.	To Rain) 242 3/28	80.2 9	Christian,Daniel.T.	35	-54
11		(No Play Day Two Due 09-No Result (0 points) UTS-Balmain Christian,Daniel.T.	To Rain) 242 3/28	80.2 9	Christian,Daniel.T. (2nd Inns):	35 4/164	-54 49
11		(No Play Day Two Due 09-No Result (0 points) UTS-Balmain Christian,Daniel.T.	To Rain) 242 3/28 2/37	80.2 9	Christian,Daniel.T. (2nd Inns): Ferley,Robert.S.	35 4/164 77*	-54 49 -126
11	Village Green	(No Play Day Two Due 09-No Result (0 points) UTS-Balmain Christian,Daniel.T. Cox,Timothy.D.	To Rain) 242 3/28 2/37	80.2 9	Christian,Daniel.T. (2nd Inns): Ferley,Robert.S.	35 4/164 77*	-54 49 -126
	Village Green Result:	(No Play Day Two Due 09-No Result (0 points) UTS-Balmain Christian,Daniel.T. Cox,Timothy.D.	To Rain) 242 3/28 2/37 (0 points)	80.2 9 23	Christian, Daniel. T. (2nd Inns): Ferley, Robert. S. Bhandari, Danny	35 4/164 77* 33	-54 49 -126 -85
	Village Green Result:	(No Play Day Two Due 09-No Result (0 points) UTS-Balmain Christian, Daniel.T. Cox, Timothy.D. 10-Loss on first innings Western Suburbs	To Rain) 242 3/28 2/37 (0 points) 181	80.2 9 23	Christian,Daniel.T. (2nd Inns): Ferley,Robert.S. Bhandari,Danny Uni.of NSW	35 4/164 77* 33 7/310 d.	-54 49 -126 -85
	Village Green Result:	(No Play Day Two Due 09-No Result (0 points) UTS-Balmain Christian,Daniel.T. Cox,Timothy.D. 10-Loss on first innings Western Suburbs Christian,Daniel.T.	To Rain) 242 3/28 2/37 (0 points) 181 4/30	80.2 9 23 73 7	Christian,Daniel.T. (2nd Inns): Ferley,Robert.S. Bhandari,Danny Uni.of NSW Elliott,Michael.R.	35 4/164 77* 33 7/310 d. 131*	-54 49 -126 -85 83 -146
	Village Green Result:	(No Play Day Two Due 09-No Result (0 points) UTS-Balmain Christian,Daniel.T. Cox,Timothy.D. 10-Loss on first innings Western Suburbs Christian,Daniel.T. Cox,Timothy.D.	To Rain) 242 3/28 2/37 (0 points) 181 4/30 2/25	80.2 9 23 73 7 13	Christian,Daniel.T. (2nd Inns): Ferley,Robert.S. Bhandari,Danny Uni.of NSW Elliott,Michael.R. Creed,Murray.W.	35 4/164 77* 33 7/310 d. 131* 70	-54 49 -126 -85 83 -146 -197
	Village Green Result:	(No Play Day Two Due 09-No Result (0 points) UTS-Balmain Christian,Daniel.T. Cox,Timothy.D. 10-Loss on first innings Western Suburbs Christian,Daniel.T. Cox,Timothy.D.	To Rain) 242 3/28 2/37 (0 points) 181 4/30 2/25	80.2 9 23 73 7 13	Christian,Daniel.T. (2nd Inns): Ferley,Robert.S. Bhandari,Danny Uni.of NSW Elliott,Michael.R. Creed,Murray.W.	35 4/164 77* 33 7/310 d. 131* 70	-54 49 -126 -85 83 -146 -197
	Village Green Result:	(No Play Day Two Due 09-No Result (0 points) UTS-Balmain Christian,Daniel.T. Cox,Timothy.D. 10-Loss on first innings Western Suburbs Christian,Daniel.T. Cox,Timothy.D. Ferley,Robert.S.	To Rain) 242 3/28 2/37 (0 points) 181 4/30 2/25 2/38 1/51	80.2 9 23 73 7 13 14	Christian,Daniel.T. (2nd Inns): Ferley,Robert.S. Bhandari,Danny Uni.of NSW Elliott,Michael.R. Creed,Murray.W.	35 4/164 77* 33 7/310 d. 131* 70	-54 49 -126 -85 83 -146 -197
13	Village Green Result: Village Green	(No Play Day Two Due 09-No Result (0 points) UTS-Balmain Christian,Daniel.T. Cox,Timothy.D. 10-Loss on first innings Western Suburbs Christian,Daniel.T. Cox,Timothy.D. Ferley,Robert.S. (2nd Inns):	To Rain) 242 3/28 2/37 (0 points) 181 4/30 2/25 2/38 1/51	80.2 9 23 73 7 13 14	Christian,Daniel.T. (2nd Inns): Ferley,Robert.S. Bhandari,Danny Uni.of NSW Elliott,Michael.R. Creed,Murray.W.	35 4/164 77* 33 7/310 d. 131* 70	-54 49 -126 -85 83 -146 -197
13	Village Green Result: Village Green Result:	(No Play Day Two Due 09-No Result (0 points) UTS-Balmain Christian,Daniel.T. Cox,Timothy.D. 10-Loss on first innings Western Suburbs Christian,Daniel.T. Cox,Timothy.D. Ferley,Robert.S. (2nd Inns): 07-Won on first innings	To Rain) 242 3/28 2/37 (0 points) 181 4/30 2/25 2/38 1/51 (6 points)	80.2 9 23 73 7 13 14 13	Christian, Daniel. T. (2nd Inns): Ferley, Robert. S. Bhandari, Danny Uni. of NSW Elliott, Michael. R. Creed, Murray. W. Zehner, Eric. J. W.	35 4/164 77* 33 7/310 d. 131* 70 50*	-54 49 -126 -85 83 -146 -197 -48
13	Village Green Result: Village Green Result:	(No Play Day Two Due 09-No Result (0 points) UTS-Balmain Christian, Daniel.T. Cox, Timothy.D. 10-Loss on first innings Western Suburbs Christian, Daniel.T. Cox, Timothy.D. Ferley, Robert.S. (2nd Inns): 07-Won on first innings Uni.of NSW	To Rain) 242 3/28 2/37 (0 points) 181 4/30 2/25 2/38 1/51 (6 points) 289	80.2 9 23 73 7 13 14 13 94	Christian,Daniel.T. (2nd Inns): Ferley,Robert.S. Bhandari,Danny Uni.of NSW Elliott,Michael.R. Creed,Murray.W. Zehner,Eric.J.W. Randwick-Petersham	35 4/164 77* 33 7/310 d. 131* 70 50*	-54 49 -126 -85 83 -146 -197 -48
13	Village Green Result: Village Green Result:	(No Play Day Two Due 09-No Result (0 points) UTS-Balmain Christian,Daniel.T. Cox,Timothy.D. 10-Loss on first innings Western Suburbs Christian,Daniel.T. Cox,Timothy.D. Ferley,Robert.S. (2nd Inns): 07-Won on first innings Uni.of NSW Creed,Murray.W.	To Rain) 242 3/28 2/37 (0 points) 181 4/30 2/25 2/38 1/51 (6 points) 289 76	80.2 9 23 73 7 13 14 13 94 -128	Christian,Daniel.T. (2nd Inns): Ferley,Robert.S. Bhandari,Danny Uni.of NSW Elliott,Michael.R. Creed,Murray.W. Zehner,Eric.J.W. Randwick-Petersham Ferley,Robert.S.	35 4/164 77* 33 7/310 d. 131* 70 50*	-54 49 -126 -85 83 -146 -197 -48
13	Village Green Result: Village Green Result:	(No Play Day Two Due 09-No Result (0 points) UTS-Balmain Christian,Daniel.T. Cox,Timothy.D. 10-Loss on first innings Western Suburbs Christian,Daniel.T. Cox,Timothy.D. Ferley,Robert.S. (2nd Inns): 07-Won on first innings Uni.of NSW Creed,Murray.W. Carson,David.J.	To Rain) 242 3/28 2/37 (0 points) 181 4/30 2/25 2/38 1/51 (6 points) 289 76 41	80.2 9 23 73 7 13 14 13 94 -128 -91	Christian,Daniel.T. (2nd Inns): Ferley,Robert.S. Bhandari,Danny Uni.of NSW Elliott,Michael.R. Creed,Murray.W. Zehner,Eric.J.W. Randwick-Petersham Ferley,Robert.S.	35 4/164 77* 33 7/310 d. 131* 70 50*	-54 49 -126 -85 83 -146 -197 -48
13	Village Green Result: Village Green Result:	(No Play Day Two Due 09-No Result (0 points) UTS-Balmain Christian,Daniel.T. Cox,Timothy.D. 10-Loss on first innings Western Suburbs Christian,Daniel.T. Cox,Timothy.D. Ferley,Robert.S. (2nd Inns): 07-Won on first innings Uni.of NSW Creed,Murray.W. Carson,David.J. Christian,Daniel.T.	To Rain) 242 3/28 2/37 (0 points) 181 4/30 2/25 2/38 1/51 (6 points) 289 76 41 37	80.2 9 23 73 7 13 14 13 94 -128 -91 -68	Christian,Daniel.T. (2nd Inns): Ferley,Robert.S. Bhandari,Danny Uni.of NSW Elliott,Michael.R. Creed,Murray.W. Zehner,Eric.J.W. Randwick-Petersham Ferley,Robert.S.	35 4/164 77* 33 7/310 d. 131* 70 50*	-54 49 -126 -85 83 -146 -197 -48
13	Village Green Result: Village Green Result: Petersham Oval	(No Play Day Two Due 09-No Result (0 points) UTS-Balmain Christian, Daniel. T. Cox, Timothy. D. 10-Loss on first innings Western Suburbs Christian, Daniel. T. Cox, Timothy. D. Ferley, Robert. S. (2nd Inns): 07-Won on first innings Uni. of NSW Creed, Murray. W. Carson, David. J. Christian, Daniel. T. Watson, Michael. G.	To Rain) 242 3/28 2/37 (0 points) 181 4/30 2/25 2/38 1/51 (6 points) 289 76 41 37 30	80.2 9 23 73 7 13 14 13 94 -128 -91 -68	Christian,Daniel.T. (2nd Inns): Ferley,Robert.S. Bhandari,Danny Uni.of NSW Elliott,Michael.R. Creed,Murray.W. Zehner,Eric.J.W. Randwick-Petersham Ferley,Robert.S. Cox,Timothy.D.	35 4/164 77* 33 7/310 d. 131* 70 50* 152 5/52 2/26	-54 49 -126 -85 83 -146 -197 -48
13	Village Green Result: Village Green Result: Petersham Oval	(No Play Day Two Due 09-No Result (0 points) UTS-Balmain Christian,Daniel.T. Cox,Timothy.D. 10-Loss on first innings Western Suburbs Christian,Daniel.T. Cox,Timothy.D. Ferley,Robert.S. (2nd Inns): 07-Won on first innings Uni.of NSW Creed,Murray.W. Carson,David.J. Christian,Daniel.T. Watson,Michael.G.	To Rain) 242 3/28 2/37 (0 points) 181 4/30 2/25 2/38 1/51 (6 points) 289 76 41 37 30	80.2 9 23 73 7 13 14 13 94 -128 -91 -68 -50	Christian,Daniel.T. (2nd Inns): Ferley,Robert.S. Bhandari,Danny Uni.of NSW Elliott,Michael.R. Creed,Murray.W. Zehner,Eric.J.W. Randwick-Petersham Ferley,Robert.S. Cox,Timothy.D. (2nd Inns): Cox,Timothy.D.	35 4/164 77* 33 7/310 d. 131* 70 50* 152 5/52 2/26 4/139 1/11	-54 49 -126 -85 83 -146 -197 -48 59 19 13
13	Village Green Result: Village Green Result: Petersham Oval	(No Play Day Two Due 09-No Result (0 points) UTS-Balmain Christian,Daniel.T. Cox,Timothy.D. 10-Loss on first innings Western Suburbs Christian,Daniel.T. Cox,Timothy.D. Ferley,Robert.S. (2nd Inns): 07-Won on first innings Uni.of NSW Creed,Murray.W. Carson,David.J. Christian,Daniel.T. Watson,Michael.G.	To Rain) 242 3/28 2/37 (0 points) 181 4/30 2/25 2/38 1/51 (6 points) 289 76 41 37 30 (6 points) 9/291 d.	80.2 9 23 73 7 13 14 13 94 -128 -91 -68 -50	Christian,Daniel.T. (2nd Inns): Ferley,Robert.S. Bhandari,Danny Uni.of NSW Elliott,Michael.R. Creed,Murray.W. Zehner,Eric.J.W. Randwick-Petersham Ferley,Robert.S. Cox,Timothy.D. (2nd Inns): Cox,Timothy.D. Hawkesbury	35 4/164 77* 33 7/310 d. 131* 70 50* 152 5/52 2/26 4/139 1/11 7/208	-54 49 -126 -85 83 -146 -197 -48 59 19 13 30 7
13	Village Green Result: Village Green Result: Petersham Oval	(No Play Day Two Due 09-No Result (0 points) UTS-Balmain Christian,Daniel.T. Cox,Timothy.D. 10-Loss on first innings Western Suburbs Christian,Daniel.T. Cox,Timothy.D. Ferley,Robert.S. (2nd Inns): 07-Won on first innings Uni.of NSW Creed,Murray.W. Carson,David.J. Christian,Daniel.T. Watson,Michael.G. 07-Won on first innings Uni.of NSW Christian,Daniel.T.	To Rain) 242 3/28 2/37 (0 points) 181 4/30 2/25 2/38 1/51 (6 points) 289 76 41 37 30 (6 points) 9/291 d. 106	80.2 9 23 73 7 13 14 13 94 -128 -91 -68 -50	Christian,Daniel.T. (2nd Inns): Ferley,Robert.S. Bhandari,Danny Uni.of NSW Elliott,Michael.R. Creed,Murray.W. Zehner,Eric.J.W. Randwick-Petersham Ferley,Robert.S. Cox,Timothy.D. (2nd Inns): Cox,Timothy.D. Hawkesbury O'Connor,Mitchell.W.	35 4/164 77* 33 7/310 d. 131* 70 50* 152 5/52 2/26 4/139 1/11 7/208 3/37	-54 49 -126 -85 83 -146 -197 -48 59 19 13 30 7
13 14	Village Green Result: Village Green Result: Petersham Oval	(No Play Day Two Due 09-No Result (0 points) UTS-Balmain Christian,Daniel.T. Cox,Timothy.D. 10-Loss on first innings Western Suburbs Christian,Daniel.T. Cox,Timothy.D. Ferley,Robert.S. (2nd Inns): 07-Won on first innings Uni.of NSW Creed,Murray.W. Carson,David.J. Christian,Daniel.T. Watson,Michael.G.	To Rain) 242 3/28 2/37 (0 points) 181 4/30 2/25 2/38 1/51 (6 points) 289 76 41 37 30 (6 points) 9/291 d.	80.2 9 23 73 7 13 14 13 94 -128 -91 -68 -50	Christian,Daniel.T. (2nd Inns): Ferley,Robert.S. Bhandari,Danny Uni.of NSW Elliott,Michael.R. Creed,Murray.W. Zehner,Eric.J.W. Randwick-Petersham Ferley,Robert.S. Cox,Timothy.D. (2nd Inns): Cox,Timothy.D. Hawkesbury	35 4/164 77* 33 7/310 d. 131* 70 50* 152 5/52 2/26 4/139 1/11 7/208	-54 49 -126 -85 83 -146 -197 -48 59 19 13 30 7

MATCH SUMMARIES

1st Grade Limited Overs (LO) 2003/2004

Rd	Venue		1st Inns of:	Score	Ov.	1st Inns of:	Score	Ov.
LO1	Village Green	*	Parramatta	8/219	50	Uni.of NSW	160	45.2
			Watson, Michael. G.	2/48	8	Slater, Michael. J.	41	-53
			Thomas, Christopher. M.	1/29	7	Carson, David. J.	39	-69
						Day, James. R.F.	25	-41
	Result:		10-Loss on first innings (0	points)				
LO2	Killara Oval	*	Gordon	221	48.4	Uni.of NSW	7/223	48.5
			Cox, Timothy.D.	3/36	9.4	Christian, Daniel. T.	53	-75
			Ferley, Robert.S.	3/52	10	Slater, Michael. J.	49	-49
			Danenbergsons,Karl	2/59	9			
	Result:		07-Won on first innings (6	points)				
LO3	Village Green	*	Uni.of NSW	192	49.5	Sydney University	3/193	41.1
			Watson, Michael. G.	71	-115	Stephen, Darren. J.	2/27	10
			Ferley, Robert.S.	34	-23			
	Result:		10-Loss on first innings (0	points)				
LO4	Manly Oval	*	Uni.of NSW	189	48	Manly	3/191	45.4
			Neilan, Andrew. M.	31	-34	Ferley, Robert.S.	1/28	10
			Watson, Michael. G.	30	-52			
			Bhandari, Danny	26	-26			
			Christian, Daniel. T.	26	-46			
	Result:		10-Loss on first innings (0	points)				
LO5	Joe McAleer Oval	*	Blacktown	140	47.4	Uni.of NSW	4/143	33.4
			Carson, David. J.	3/17	6.4	Watson, Michael. G.	43	-82
			Stephen, Darren. J.	3/28	10	Christian, Daniel. T.	37	-43
			Thomas, Christopher. M.	2/28	9	Bhandari, Danny	30	-38
	Result:		07-Won on first innings (6	points)				
LO6	Village Green	*	Uni.of NSW	7/264	50	Fairfield-Lilverpool	120	31.5
			Ferley, Robert.S.	55	-41	Thomas, Christopher. M.	4/26	9
			O'Connor, Mitchell.W.	37	-50	Zehner, Eric. J.W.	3/45	9.5
			Bhandari, Danny	33	-44	Cox,Timothy.D.	2/20	7
			Neilan, Andrew. M.	32*	-20	Neilan, Andrew. M.	6 dismis	sal's
	Result:		07-Won on first innings (6	points)				
LO7	Village Green	*	Uni.of NSW	8/257	50	Campbelltown-Camden	6/258	49.5
			Carson, David. J.	99*	-108	Thomas, Christopher. M.	2/66	9
			Neilan, Andrew. M.	44	-40	Day, James. R.F.	1/30	8
			Elliott, Michael. R.	27	-45			
	Result:		10-Loss on first innings (0	points)				

BATTING

1st Grade - Combined Competitions 2003/2004

	_	
Overs 1	1336.3	
Runs S	4611	
Wicket	179	
Averag	e / Wicket:	25.76
Balls / '	44.79	
Runs/	3.45	
ID	Mtc	

	Name	Mts	Inn	No	HS	Run	s Avge	Ct	St	RD	RI	50	100	S/R	Pts
1635	Creed, Murray. W.	4	4	-	104	272	68.00	3		-	-	2	1	51.81	502
884	Slater, Michael. J.	4	5	-	73	182	36.40	-		-	-	1	-	87.92	158
1330	Christian, Daniel. T.	19	21	-	120	677	32.24	8		-	1	2	2	56.75	1344
1052	Zehner, Eric. J.W.	9	7	3	50	* 128	32.00	1		-	-	1	-	77.11	294

1633	Ferley, Robert.S.	17	18	2	77	*	459	28.69	8		-	-	2	-	49.62	1259
144	Carson, David. J.	19	22	2	99	*	551	27.55	3		2	-	3	-	47.95	830
1523	Watson, Michael. G.	16	17	-	96		459	27.00	4		-	1	2	-	55.98	475
1325	Elliott, Michael. R.	19	21	3	131	*	444	24.67	5		-	-	2	1	57.29	704
1584	O'Connor, Mitchell.W.	16	17	2	82		354	23.60	9		1	-	2	-	60.20	568
1418	Bhandari,Danny	12	14	1	33		243	18.69	4		-	-	-	-	45.51	284
1321	Neilan, Andrew.M.	19	19	4	44		233	15.53	33*	10*	-	3*	-	-	76.39	1095
1520	Danenbergsons,Karl	8	6	1	34		75	15.00	2		-	-	-	-	38.66	123
1443	Thomas, Christopher. M.	11	6	5	14	*	15	15.00	1		-	-	-	-	38.46	421
1613	Day, James. R.F.	8	8	1	28		76	10.86	-		-	1	-	-	52.41	103
1329	Cox, Timothy.D.	14	9	2	21		45	6.43	2		1	-	-	-	25.00	447
910	Stephen, Darren. J.	7	7	3	5		11	2.75	1		-	-	-	-	19.64	265
	Also Batted:															
412	Hayward, Matthew.W.	2	3	1	49		88	44.00	-		-	-	-	-	38.26	148
1208	Hoare, Todd. J.	2	2	-	21		24	12.00	-		-	-	-	-	48.00	24
666	Mohideen, Sohail. A.	1	1	-	8		8	8.00	-		-	-	-	-	44.44	8
1628	Zafar,Omar.M.	2	2	1	2		3	3.00	-		-	-	-	-	21.43	3
	Absent		1													
	Extras						264									

^{*}denotes dismissal's taken as wicket keeper

Note: AM Neilan's 33 ct. & 10 st. was the most taken by a wicket keeper in the SCA (1st grade) for 2003/2004. **1st Grade Debut**: MW Creed , FS Ferley , CM Thomas , JRF Day , OM Zafar.

BATTING

1st Grade Two Day Matches 2003/2004

Overs Faced:	1010.5
Runs Scored For:	3183
Wickets Lost:	123
Average / Wicket:	25.88
Balls / Wicket:	49.31
Runs / Over:	3.15

Highest Score For: 7/376 vs St. George (Rd6)
Lowest Score For: 95 vs UTS Balmain (Rd11)

Lowest Score For: 95 vs U1S Balmain (Rd11)															
ID	Name	Mts	Inn	No	HS	*	Runs	Avge	Ct	St	RD	RI	50	100	S/R
1635	Creed, Murray. W.	3	3	-	104		250	83.33	2		-	-	2	1	50.00
1330	Christian, Daniel. T.	12	14	-	120		512	36.57	4		-	-	1	2	54.41
1325	Elliott, Michael. R.	12	14	2	131	*	396	33.00	4		-	-	2	1	57.47
1633	Ferley,Robert.S.	11	13	2	77	*	354	32.18	7		-	-	1	-	43.38
1052	Zehner, Eric. J. W.	5	4	1	50	*	79	26.33	1		-	-	1	-	74.53
1523	Watson, Michael. G.	10	11	-	96		275	25.00	3		-	-	1	-	56.82
144	Carson, David. J.	12	15	1	59		337	24.07	2		-	-	2	-	42.13
1584	O'Connor, Mitchell.W.	10	11	-	82		251	22.82	5		1	-	2	-	60.05
1520	Danenbergsons,Karl	6	5	1	34		63	15.75	1		-	-	-	-	36.42
1418	Bhandari,Danny	8	10	1	33		135	15.00	3		-	-	-	-	35.34
1321	Neilan, Andrew.M.	12	13	1	14		94	7.83	22*	6*	-	-	-	-	51.09
1329	Cox, Timothy.D.	11	8	2	21		42	7.00	2		-	-	-	-	24.00
910	Stephen, Darren. J.	5	6	2	5		10	2.50	-		-	-	-	-	18.18
1443	Thomas, Christopher. M.	6	4	4	1	*	1	-	-		-	-	-	-	16.67
	Also Batted:														
412	Hayward, Matthew.W.	2	3	1	49		88	44.00	-		-	-	-	-	38.26
884	Slater,Michael.J.	2	3	-	73		92	30.67	-		-	-	1	-	87.62
1613	Day, James. R.F.	3	3	1	28		28	14.00	-		-	-	-	-	50.91
1208	Hoare,Todd.J.	1	1	-	3		3	3.00	-		-	-	-	-	42.86
1628	Zafar,Omar.M.	1	1	1	1	*	1	-	-		-	-	-	-	20.00
	Extras						172								
	Absent		1												

*denotes dismissal's taken as wicket keeper

BATTING

1st Grade Limited Overs (LO) 2003/2004						
Overs Faced:	325.4					
Runs Scored For:	1428					
Wickets Lost:	56					
Average / Wicket:	25.50					
Balls / Wicket:	34.89					
Runs / Over:	4.38					

Highest Score For: 7/264 vs Fairfield-Liverpool (LO6)

Lowest Score For: 160 vs Parramatta (LO1)

LOWCS	Deore I or.	100 V3 I	arrar	mana											
ID	Name	Mts	Inn	No	HS	*	Runs	Avge	Ct	St	RD	RI	50	100	S/R
1052	Zehner, Eric. J.W.	4	3	2	21		49	49.00	-		-	-	-	-	81.67
1321	Neilan, Andrew. M.	7	6	3	44		139	46.33	11*	4*	-	3*	-	-	114.88
144	Carson, David. J.	7	7	1	99	*	214	35.67	1		2	-	1	-	61.32
1523	Watson, Michael. G.	6	6	-	71		184	30.67	1		-	1	1	-	54.76
1418	Bhandari,Danny	4	4	-	33		108	27.00	1		-	-	-	-	71.05
1584	O'Connor, Mitchell.W.	6	6	2	37		103	25.75	4		-	-	-	-	60.59
1330	Christian, Daniel. T.	7	7	-	53		165	23.57	4		-	1	1	-	65.48
1633	Ferley, Robert.S.	6	5	-	55		105	21.00	1		-	-	1	-	96.33
1613	Day, James. R.F.	5	5	-	25		48	9.60	-		-	1	-	-	53.33
1325	Elliott, Michael. R.	7	7	1	27		48	8.00	1		-	-	-	-	55.81
	Also Batted:														
884	Slater, Michael. J.	2	2	-	49		90	45.00	-		-	-	-	-	88.24
1635	Creed, Murray. W.	1	1	-	22		22	22.00	1		-	-	-	-	88.00
1208	Hoare, Todd. J.	1	1	-	21		21	21.00	-		-	-	-	-	48.84
1443	Thomas, Christopher. M.	5	2	1	14	*	14	14.00	1		-	-	-	-	42.42
1520	Danenbergsons, Karl	2	1	-	12		12	12.00	1		-	-	-	-	57.14
666	Mohideen, Sohail. A.	1	1	-	8		8	8.00	-		-	-	-	-	44.44
1329	Cox,Timothy.D.	3	1	-	3		3	3.00	-		1	-	-	-	60.00
1628	Zafar,Omar.M.	1	1	-	2		2	2.00	-		-	-	-	-	22.22
910	Stephen, Darren. J.	2	1	1	1	*	1	-	1		-	-	-	-	100.00
	Extras						92								

^{*}denotes dismissals taken as wicket keeper

BOWLING

1st Grade - Combined Competitions 2003/2004

Overs Bowled:	1094.2
Runs Scored Against:	4110
Wickets Taken:	135
Average / Wicket:	30.44
Balls / Wicket:	48.64
Runs / Over:	3.76
	_

Runs / 0	Over:	3.76								
ID	Name	О	M	W	R	Avge	B/W	R/O	Best	5wi
144	Carson, David. J.	39.5	8	7	135	19.29	34.14	3.39	3 / 17	-
1329	Cox, Timothy.D.	174.4	43	21	469	22.33	49.90	2.69	3 / 30	-
1443	Thomas, Christopher. M.	124.2	18	20	499	24.95	37.30	4.01	4 / 26	-
1330	Christian, Daniel. T.	100.1	9	16	418	26.13	37.56	4.17	4 / 30	-
910	Stephen, Darren. J.	109	26	12	360	30.00	54.50	3.3	3 / 28	-
1633	Ferley, Robert.S.	249.3	41	26	939	36.12	57.58	3.76	5 / 52	2
1052	Zehner, Eric. J.W.	105.5	20	9	364	40.44	70.56	3.44	3 / 45	-
1520	Danenbergsons,Karl	63	8	5	282	56.40	75.60	4.48	2 / 59	-
1613	Day, James. R.F.	44	5	3	188	62.67	88.00	4.27	1 / 30	
	Also Bowled:									
1325	Elliott, Michael. R.	3	1	1	2	2.00	18.00	0.67	1 / 1	-

412	Hayward, Matthew. W.	17	2	3	65	21.67	34.00	3.82	2 / 42	-
1523	Watson, Michael. G.	12	0	2	63	31.50	36.00	5.25	2 / 48	-
1584	O'Connor, Mitchell.W.	26	3	3	123	41.00	52.00	4.73	3 / 37	-
1628	Zafar,Omar.M.	15	1	0	70	-	-	4.67	0 / 33	-
1418	Bhandari, Danny	8	1	0	40	-	-	5.00	0 / 8	-
1635	Creed, Murray. W.	3	1	0	15	-	-	5.00	0 / 6	-
	Extras				78					

BOWLING

1st Grade Two Day Matches 2003/2004

 Overs Bowled:
 779.3

 Runs Scored Against:
 2769

 Wickets Taken:
 85

 Average / Wicket:
 32.58

 Balls / Wicket:
 55.02

 Runs / Over:
 3.55

Highest Score Against: 6/414 dec. vs Eastern Suburbs (Rd7) Lowest Score Against: 152 vs Randwick-Petersham (Rd14)

LOWCSC	ocore riganist.	152 vs Kartawick i eterstant (Kari)											
ID	Name	О	M	W	R	Avge	B/W	R/O	Bes	t 5wi			
1330	Christian, Daniel. T.	64.4	8	13	256	19.69	29.85	3.96	4 / 30	-			
1329	Cox, Timothy.D.	152	41	16	385	24.06	57.00	2.53	3 / 30	-			
1443	Thomas, Christopher. M.	80.2	10	11	327	29.73	43.82	4.07	4 / 41	-			
1633	Ferley, Robert.S.	193.3	35	20	732	36.60	58.05	3.78	5 / 52	2			
1052	Zehner, Eric. J.W.	68	19	5	206	41.20	81.60	3.03	2 / 54	-			
910	Stephen, Darren. J.	89	24	7	305	43.57	76.29	3.43	2 / 28	-			
1520	Danenbergsons, Karl	48	7	2	183	91.50	144.00	3.81	2 / 59	-			
	Also Bowled:												
1325	Elliott, Michael. R.	3	1	1	2	2.00	18.00	0.67	1 / 1	-			
144	Carson, David. J.	19	5	3	42	14.00	38.00	2.21	1/6	-			
412	Hayward, Matthew. W.	17	2	3	65	21.67	34.00	3.82	2 / 42	-			
1584	O'Connor, Mitchell. W.	26	3	3	123	41.00	52.00	4.73	3 / 37	-			
1613	Day, James. R.F.	4	1	0	13	-	-	3.25	0 / 13	-			
1418	Bhandari, Danny	6	1	0	23	-	-	3.83	0/8	-			
1635	Creed, Murray. W.	3	1	0	15	-	-	5.00	0/6	-			
1628	Zafar,Omar.M.	6	0	0	37	-	-	6.17	0 / 37	-			
	Extras	•			55								



Tim Cox bowling at the Village Green. The bowlers generally stuck their hands up and played at higher standards than their batting team mates.

BOWLING

1st Grade Limited Overs (LO) 2003/2004

 Overs Bowled:
 314.5

 Runs Scored Against:
 1341

 Wickets Taken:
 50

 Average / Wicket:
 26.82

 Balls / Wicket:
 37.78

 Runs / Over:
 4.26

Highest Score Against: 6/258 vs Campbelltown-Camden (LO7)

Lowest Score Against: 119 vs Fairfield-Liverpool (LO6)

ID	Name	О	M	W	R	Avge	B/W	R/O	Best	t 5wi
1443	Thomas, Christopher. M.	44	8	9	172	19.11	29.33	3.91	4 / 26	-
1633	Ferley,Robert.S.	56	6	6	207	34.50	56.00	3.70	3 / 52	-
1052	Zehner, Eric. J.W.	37.5	1	4	158	39.50	56.75	4.18	3 / 45	-
1330	Christian, Daniel. T.	35.3	1	3	162	54.00	71.00	4.56	1 / 20	-
1613	Day, James. R.F.	40	4	3	175	58.33	80.00	4.38	1 / 30	
	Also Bowled:									
910	Stephen, Darren. J.	20	2	5	55	11.00	24.00	2.75	3 / 28	-
1329	Cox, Timothy.D.	22.4	2	5	84	16.80	27.20	3.71	3 / 36	-
144	Carson, David. J.	20.5	3	4	93	23.25	31.25	4.46	3 / 17	-
1523	Watson, Michael. G.	12	-	2	63	31.50	36.00	5.25	2 / 48	-
1520	Danenbergsons,Karl	15	1	3	99	33.00	30.00	6.60	2 / 59	-
1628	Zafar,Omar.M.	9	1	0	33	-	-	3.67	0 / 33	-
1418	Bhandari, Danny	2	-	0	17	-	-	8.50	0 / 17	-
	Extras				23					



We were lucky again in lining up a big contributor to the Club in our 1st Grade spinner Rob Ferley (seen here at the VG). His approach and attitude will hopefully rub off on as many as possible at the Club.

PARTNERSHIPS

1st Grade Two Day Matches 2003/2004

Wkt	Rd	In	Opp.	Bat 1	Sc	Bat 2	Sc	P/S
1st	7	1	Eastern Suburbs	Bhandari,Danny	26	Carson, David. J.	45	74
1st	5	1	Penrith	Bhandari,Danny	y 23 Carson, David. J.		55	70
1st	4	1	Northern Districts	Carson, David. J.	22	Watson, Michael. G.	41	52
2nd	11	1	UTS-Balmain	Bhandari, Danny 33 Ferley, Robert. S.		77*	55	
3rd	15	1	Hawkesbury	Christian, Daniel. T.	106	Creed, Murray. W.	104	207
3rd	6	1	St.George	Carson, David. J.	59	Christian, Daniel. T.	120	119
3rd	14	1	Randwick-Petersham	Christian, Daniel. T.	37	Creed, Murray. W.	76	90
3rd	11	1	UTS-Balmain	Christian, Daniel. T.	29	Ferley, Robert.S.	77*	72
3rd	3	2	North Sydney	Christian, Daniel. T.	22	Slater, Michael. J.	73	57
4th	5	1	Penrith	Christian, Daniel. T.	36	O'Connor, Mitchell.W.	82	91
5th	2	1	Mosman	Elliott, Michael. R.	59	Watson, Michael. G.	96	155#
5th	6	1	St.George	Christian, Daniel. T.	120	Elliott, Michael. R.	96	120
5th	7	1	Eastern Suburbs	Christian, Daniel. T.	63	Elliott, Michael. R.	33	86
6th	13	1	Western Suburbs	Creed, Murray. W.	70	Elliott,Michael.R.	131*	82
7th	6	1	St.George	Elliott, Michael. R.	96	Ferley, Robert.S.	49*	75
7th	2	1	Mosman	Ferley, Robert.S.	44	Hayward, Matthew. W.	49	57
8th	13	1	Western Suburbs	Elliott, Michael. R.	131*	Zehner,Eric.J.W.	50*	142*#
8th	2	1	Mosman	Danenbergsons, Karl	34	Ferley, Robert.S.	44	51
9th	14	1	Randwick-Petersham	Cox,Timothy.D.	21 Zehner, Eric. J.W.		27	41
10th	14	1	Randwick-Petersham	Cox,Timothy.D.		Thomas, Christopher. M.		8

[#] new dub record

Analysis By Wicket

Wkt	Inn	No	Runs	Avge
1st	15	1	380	27.14
2nd	14	-	241	17.21

3rd	14	-	688	49.14
4th	14	-	407	29.07
5th	14	1	507	39.00
6th	13	-	273	21.00
7th	13	1	290	24.17
8th	11	1	273	27.30
9th	10	-	98	9.80
10th	9	-	26	2.89

PARTNERSHIPS

1st Grade Limited Overs (LO) 2003/2004

Wkt	Rd	I Opp.	Bat 1	Sc	Bat 2	Sc	P/S
1st	LO3	1 Sydney University	Carson, David. J.	27	Watson, Michael. G.	71	76
1st	LO1	1 Parramatta	Hoare, Todd. J.	21	Slater, Michael. J.	41	64
2nd	LO2	1 Gordon	Carson, David. J.	27	Slater, Michael. J.	49	44
3rd	LO2	1 Gordon	Carson, David. J.	27	Christian, Daniel. T.	53	70
3rd	LO5	1 Blacktown	Christian, Daniel. T.	37	Watson, Michael. G.	43	69
4th	LO6	1 Fairfield-Lilverpool	Christian, Daniel. T.	29	O'Connor, Mitchell.W.	37	23
5th	LO7	1 Campbelltown-Camden	Carson, David. J.	99*	Elliott, Michael. R.	27	64
6th	LO6	1 Fairfield-Lilverpool	Ferley, Robert.S.	55	O'Connor, Mitchell.W.	37	38
7th	LO1	1 Parramatta	Carson, David. J.	39	Day, James. R.F.	25	53
7th	LO6	1 Fairfield-Lilverpool	Ferley, Robert.S.	55	Neilan, Andrew. M.	32*	52
8th	LO7	1 Campbelltown-Camden	Carson, David. J.	99*	Neilan, Andrew. M.	44	79
9th	LO7	1 Campbelltown-Camden	Carson, David. J.	99*	Zehner, Eric. J.W.	20*	51*
10th	LO4	1 Manly Warringah	Neilan, Andrew. M.	31	Thomas, Christopher. M.	14*	47

Analysis By Wicket

Wkt	Inn	No	Runs	Avge
1st	7	-	261	37.29
2nd	7	-	190	27.14
3rd	7	-	253	36.14
4th	7	-	76	10.86
5th	7	1	112	18.67
6th	6	-	62	10.33
7th	6	-	195	32.50
8th	6	2	150	37.50
9th	4	1	74	24.67
10th	3	-	55	18.33



SECOND GRADE REPORT

There are many "if's, but's and maybe's" that we could cite throughout the season as reasons for missing the finals in second grade (by one point). Indeed we don't even have to look past just one of our two losses on the final ball of the day. Had we won just one of these games we would have made the finals. Or what if rain had have washed out or interrupted two matches that we lost, rather than matches where we were defending 350 and 310?

One thing I know for sure is that these things happen for a reason, and the reality is that the majority of lads (on average) that played 2's this season needed to work 10-20% harder at training on all aspects of our game. Hard work brings better luck and I'm sure at least one of these matches would have gone our way had we trained harder throughout the course of the season.

We certainly didn't suffer from a lack of quality playing personnel. In fact 24 players played at least one match in 2's. The stars of our season have their name in bold for the rest of this report: **Todd Hoare** took out the best batsman award whilst **Tim Buckett** was our best bowler. Our best fieldsman was **Kenny Bingham**, firstly with the keeping gloves and then fielding in the gully.

The following highlights are well worth remembering as a recipe for winning games in the future:

- Round 11 Beating Balmain, who were leading the comp, by 4 runs after being reduced to 5-25 in
 our first innings. Big Omar skittled their tail taking 4/7 in 6 overs, after Jimmy Day, KD and
 Kenny Bingham rescued the innings.
- Round 5 **Sohey and Bucko's** cool, calm and collected run-a-ball partnership of 90 to steer us home against Penrith
- Round 14 A phenomenal effort to beat Randwick outright: chasing 189 off 21 overs in the 2nd innings with Jimmy Day hitting a pair of 30 not outs and taking 7 wickets for the match.
- Round 4 Chasing down ND's 365 a superb team batting effort, highlighted by solid top order partnerships and **Bandit** notching up a well compiled century.
- Round 15 Flogging Hawkesbury at Hawkesbury. We rolled them for 71, with Locky Taylor taking 5 wickets after Pablo hit 70odd on a slow, wet outfield (which was the equivalent of a century on the VG).

There were, however, some disappointing moments:

- Getting rolled for 38 against the eventual premiers Mosman. We certainly weren't the only team
 to get rolled cheaply by Mosman this season, but this innings is a reminder that we need to get
 our defence watertight from the start of the season and maintain it throughout the season by
 asking our coaches to view our technique.
- Losing outright to Wests A bloke of first class potential, playing 2's for disciplinary reasons, carved up our batting line up. However each of the top 6 faced him for an hour and need to recall this experience the next time we are on 20-odd and the bowling isn't of such high quality....and then cash in.

But in a highly volatile season, there were definitely more highs than lows and the following players were rewarded for their excellent form during the season with promotion to first grade:

Murray Creed, Hayers, Mocca, Jimmy Day, Tim Cox, Thommo, Hagar and Bandit.

We also saw **Scotty Bridges**, **Hooley Dooley** and **Locky Taylor** make successful debuts in second grade, indicating that they are more than just well placed at this level. **Locky** in particular had a season to remember after working his way up from 5th grade.

Finally thanks to Disco and Pete Richo for their help and as usual it was an absolute honour to take the field with 23 UNSW comrades during the season and I very much look forward to next season when we can set about winning that elusive premiership flag...

MARK LEAHY



MATCH SUMMARIES

2nd Grade 2003/2004

Rd	Venue	LO 1st Inns of:	Score	Ov.	1st Inns of:	Score	Ov.
1	Old Kings Oval	* Parramatta	7/235	50	Uni.of NSW	9/233	50
		Buckett, Timothy. F.	3/43	10	Hayward, Matthew. W.	83	
		Vonwiller,Benjamin.M.	1/28	7	Foster, Ian. C.	27	
	Result:	10-Loss on first innings (0) points)				
2	Rawson Oval	Mosman	233	93.3	Uni.of NSW	38	28.2
		Day, James. R.F.	3/40	17			
		Buckett, Timothy. F.	3/58	24.3			

	I	Thomas, Christopher. M.	2/43	20			
			_,		(2nd Inns):	2/128	48
					Kirby, William. A.	43	
					Bhandari, Danny	36*	
					O'Connor, Mitchell.W.	32*	
	Result:	10-Loss on first innings (0 points)				
3	Village Green	North Sydney	244	91	Uni.of NSW	7/248	86.5
		Thomas, Christopher. M.	6/55	20	Mohideen, Sohail. A.	67*	
		Bhandari, Danny	2/31	18	Bhandari, Danny	37	
		, ,			Hoare, Todd. J.	33	
					O'Connor, Mitchell.W.	33	
	Result:	07-Won on first innings ((6 points)		,		
4	Village Green	Northern Districts	9/366 d.	77.2	Uni.of NSW	8/368	94
		Buckett, Timothy. F.	4/97	23	Bhandari,Danny	113	
		Zafar,Omar.M.	3/68	16	Leahy, Mark. C.	65	
		, , , , , , , , , , , , , , , , , , , ,	-,		Mohideen, Sohail. A.	54	
					Hoare, Todd. J.	35	
	Result:	07-Won on first innings ((6 points)		,		
5	Village Green	* Penrith	7/259	50	Uni.of NSW	7/261	48.5
_		Buckett, Timothy.F.	2/42	10	Buckett, Timothy. F.	59	
		Zafar,Omar.M.	2/43	9	Mohideen, Sohail. A.	56*	
		20101) 0 111011111	- , 10		Hoare, Todd. J.	38	
	Result:	07-Won on first innings ((6 points)		Troure, rouding.	00	
6	Hurstville Oval	St.George	9/386 d.	96	Uni.of NSW	185	62.5
ŭ		Buckett, Timothy. F.	5/139	37	Zehner, Eric. J.W.	57	0_10
		Zehner, Eric. J.W.	2/101	22	Leahy, Mark. C.	29	
	Result:	10-Loss on first innings (Zewity)://with Ci	_,	
7	Waverly Oval	Uni.of NSW	317	97.1	Eastern Suburbs	286	91.4
-		Creed, Murray. W.	71		Langdon, Andrew.P.	4/115	27
		Foster, Ian. C.	44		Zehner, Eric. J.W.	2/40	11.4
		Leahy, Mark. C.	43		Thomas, Christopher. M.	2/44	20
	Result:	07-Won on first innings (Thomas, chilotophornin	- /	_0
8	Village Green	Uni.of NSW	7/310 d.	101	Bankstown	6/268	74
Ü	- Image Green	Hoare,Todd.J.	87	101	Danenbergsons, Karl	4/64	27
		Kirby, William. A.	86			_, -, -	
		Carson, Peter. W.	44				
		Day, James. R.F.	33				
	Result:	09-Draw (0 points)					
9	Village Green	* Uni.of NSW	9/228	50	Blacktown	9/229	50
	, mage of term	Kirby, William. A.	87		Taylor, Lachlan.R.	3/52	10
		Bingham, Kenneth. R.J.	55		Danenbergsons, Karl	2/40	10
		Day, James. R.F.	38			_,	
	Result:	10-Loss on first innings (
			· F/				
10	Village Green	Uni.of NSW	361	98	Sutherland	N/a	
	8	Day, James. R.F.	71				
		Kirby, William. A.	54				
		Creed, Murray. W.	49				
		Carson, Peter. W.	44				
		(No Play Day Two Due 7					
	Result:	09-No Result (0 points)					
11	Ryde Oval	Uni.of NSW	143	73.2	UTS-Balmain	138	47.4
)	Bingham, Kenneth. R.J.	36*		Zafar,Omar.M.	4/9	7
		Danenbergsons, Karl	36		Taylor, Lachlan. R.	2/22	8
		Day, James. R.F.	30		Danenbergsons, Karl	2/46	12
	Result:	07-Won on first innings (, _0	
12	Raby 1	* Uni.of NSW	156	48.5	Campbelltown-Camden	5/157	31.5
	ı y -		200	_0.0		01	

		Bridges,Scott.A.	32		Zafar,Omar.M.	2/41	9
	Result:	10-Loss on first innings	(0 points)				
13	Pratten Park	Uni.of NSW	124	42.5	Western Suburbs	4/289d.	81
		Hoare, Todd. J.	45*		Zafar,Omar.M.	2/73	17
		(2nd Inns):	134	63.2			
		Hoare, Todd. J.	34				
		Carson, Peter. W.	31				
	Result:	13-Outwright loss after	trailing or	first i	nnings (0 points)		
14	Village Green	Randwick-Petersham	144	56.1	Uni.of NSW	5/152d.	43
		Day, James. R.F.	5/20	15.1	Kirby, William. A.	48	
		Zafar,Omar.M.	2/27	8	Day, James. R.F.	38*	
		Bhandari, Danny	2/38	17			
		Smith,Roger.T.	6 dismis	sal's			
		(2nd Inns):	6/192 d.	62	(2nd Inns):	5/186	20.2
		Day, James. R.F.	2/28	16	Hoare,Todd.J.	58	
					Kirby, William. A.	45	
	Result:	01-Outright win after le	eading on f	irst inr	nings (10 points)		
15	Owen Earle Oval	Uni.of NSW	201	75.1	Hawkesbury	71	33.4
		Carson, Peter. W.	72		Taylor, Lachlan. R.	5/35	13
		Bridges, Scott. A.	38		Zafar,Omar.M.	3/10	3.4
					Danenbergsons, Karl	2/12	11
	Result:	07-Won on first innings	s (6 points)				

BATTING

2nd Grade 2003/2004

1131.5
3773
149
25.32
45.58
3.33

Highest Score For: 8/368 vs Northern Districts (Rd4)

Lowest Score For: 38 vs Mosman (Rd2)

ID	Name	Mts	Inn	No	HS	*	Runs	Avge	Ct	St	RD	RI	50	100	Pts
666	Mohideen, Sohail. A.	6	6	2	67	*	216	54.00	2		-	1	3	-	381
1418	Bhandari,Danny	5	7	1	113		229	38.17	2		-	2	-	1	519
1208	Hoare,Todd.J.	12	14	1	87		477	36.69	5		1	1	2	-	777
1613	Day, James. R.F.	10	12	2	71		294	29.40	4		-	-	1	-	879
145	Carson, Peter. W.	10	12	2	72		280	28.00	1		1	-	1	-	385
1635	Creed, Murray. W.	6	6	-	71		166	27.67	-		1	1	1	-	281
1578	Bridges,Scott.A.	3	4	-	38		106	26.50	1		-	1	-	-	166
1629	Kirby, William. A.	13	16	-	87		418	26.13	3		1	-	3	-	623
1052	Zehner, Eric. J.W.	4	4	-	57		104	26.00	2		-	-	1	-	269
1426	Foster, Ian. C.	7	7	-	44		149	21.29	-		-	-	-	-	179
1615	Bingham, Kenneth. R.J.	15	17	4	55		266	20.46	18*	2*	-	1*	1	-	956
1615	Bingham, Kenneth. R.J.								3		-	-			
104	Buckett, Timothy. F.	7	7	2	59		96	19.20	4		-	1	1	-	851
546	Leahy, Mark.C.	15	18	-	65		335	18.61	8		-	-	1	-	590
1336	Langdon, Andrew.P.	7	6	2	26		56	14.00	-		-	-	-	-	246
1520	Danenbergsons,Karl	8	7	-	36		94	13.43	3		-	-	-	-	474
930	Taylor,Lachlan.R.	7	7	3	22	*	39	9.75	1		-	-	-	-	454
1628	Zafar,Omar.M.	12	8	2	17		32	5.33	3		-	1	-	-	642
1443	Thomas, Christopher. M.	6	4	2	6	*	7	3.50	3		-	-	-	-	497
	Also Batted:		-	-					-						
412	Hayward, Matthew.W.	1	1	-	83		83	83.00	-		-	-	1	-	108

1584	O'Connor, Mitchell. W.	2	3	1	33	67	33.50	-		-	1	-	-	87
1491	Dooley, Robert. A.	3	3	1	25	28	14.00	-		-	-	-	-	88
1329	Cox, Timothy.D.	1	1	-	5	5	5.00	1		-	-	-	-	25
1541	Smith,Roger.T.	3	2	-	0	0	0.00	8*	1*	-	-	-	-	350
1416	Richardson, Timothy. S.	1	1	-	0	0	0.00	2		-	-	-	-	50
978	Vonwiller,Benjamin.M.	1	-	-	-	-	-	-		-	-	-	-	20
	Difference					2								
	Extras					224								
	Absent		1											

^{*}denotes dismissal's taken as wicket keeper

BOWLING

2nd Grade 2003/2004

Overs Bowled:	985.5
Runs Scored Against:	3497
Wickets Taken:	122
Average / Wicket:	28.66
Balls / Wicket:	48.48
Runs / Over:	3.55

Highest Score Against: 9/386 dec. vs St. George (Rd 6)
Lowest Score Against: 71 vs Hawkesbury (Rd15)

Lowest	ocore riganion.	, 1 (0110	· · · · · · · ·	cary	(11410)					
ID	Name	О	M	W	R	Avge	B/W	R/O	Best 5	5wi
1613	Day, James. R.F.	117.1	35	14	281	20.07	50.21	2.40	5 / 20	1
930	Taylor,Lachlan.R.	64	9	12	256	21.33	32.00	4.00	5 / 35	1
1628	Zafar,Omar.M.	111.4	12	19	431	22.68	35.26	3.86	4 / 9	-
104	Buckett, Timothy. F.	138.3	23	20	469	23.45	41.55	3.39	5 / 139	1
1443	Thomas, Christopher. M.	96	22	12	293	24.42	48.00	3.05	6 / 55	1
1520	Danenbergsons, Karl	121	28	12	337	28.08	60.50	2.79	4 / 64	-
1418	Bhandari, Danny	69.2	20	5	199	39.80	83.20	2.87	2 / 31	-
1336	Langdon, Andrew.P.	75	10	6	316	52.67	75.00	4.21	4 / 115	-
1052	Zehner, Eric. J. W.	53.4	8	4	229	57.25	80.50	4.27	2 / 40	-
	Also Bowled:									
978	Vonwiller,Benjamin.M.	7	-	1	28	28.00	42.00	4.00	1 / 28	-
1208	Hoare, Todd. J.	19.5	-	3	94	31.33	39.67	4.74	1 / 23	-
1491	Dooley, Robert. A.	24	4	3	96	32.00	48.00	4.00	1 / 23	-
1578	Bridges,Scott.A.	14	4	1	51	51.00	84.00	3.64	1 / 51	-
1635	Creed, Murray. W.	27.4	2	1	163	163.00	166.00	5.89	1 / 27	-
1329	Cox, Timothy.D.	11	3	0	29	-	-	2.64	0 / 29	-
1584	O'Connor, Mitchell.W.	19	3	0	53	-	-	2.79	0 / 21	-
412	Hayward, Matthew. W.	9	2	0	34	-	-	3.78	0 / 34	-
145	Carson, Peter. W.	8	1	0	45	-	-	5.63	0 / 0	-
	Extras				93					

PARTNERSHIPS

2nd Grade 2003/2004

Wkt	Rd	In	Opp.	Bat 1	Sc	Bat 2	Sc	P/S
1st	10	1	Sutherland	Hoare,Todd.J.	37	Kirby, William. A.	54	73
1st	4	1	Northern Districts	Bhandari, Danny	113	Hoare,Todd.J.	35	66
1st	3	1	North Sydney	Bhandari,Danny	37	Hoare,Todd.J.	33	55
1st	8	1	Bankstown	Foster, Ian. C.	21	Hoare,Todd.J.	87	52
2nd	8	1	Bankstown	Hoare, Todd. J.	87	Kirby, William. A.	86	99
2nd	2	2	Mosman	Bhandari, Danny	36*	Kirby, William. A.	43	54
2nd	7	1	Eastern Suburbs	Foster, Ian. C.	44	Leahy, Mark.C.	43	51
3rd	4	1	Northern Districts	Bhandari, Danny	113	Leahy, Mark. C.	65	106

3rd	14	2	Randwick-Petersham	Hoare, Todd. J.	58	Kirby, William. A.	45	82
3rd	10	1	Sutherland	Creed, Murray. W.	49	Day, James. R.F.	71	81
3rd	7	1	Eastern Suburbs	Creed, Murray. W.	71	Leahy,Mark.C.	43	69
3rd	8	1	Bankstown	Kirby, William. A.	87	Leahy,Mark.C.	22	66
3rd	9	1	Blacktown	Day, James. R.F.	38	Kirby, William. A.	87	62
3rd	14	1	Randwick-Petersham	Hoare, Todd. J.	25	Kirby, William. A.	48	61
3rd	2	2	Mosman	Bhandari,Danny	36*	O'Connor, Mitchell.W.	32*	58*
4th	10	1	Sutherland	Carson, Peter. W.	44	Day, James. R.F.	71	67
5th	9	1	Blacktown	Bingham, Kenneth.R.J.	55	Kirby, William. A.	87	88
5th	8	1	Bankstown	Carson, Peter. W.	44	Day, James. R.F.	33	70
6th	15	1	Hawkesbury	Bridges,Scott.A.	38	Carson, Peter. W.	72	77
6th	14	1	Randwick-Petersham	Carson, Peter. W.	23*	Day, James. R.F.	38*	62*
6th	11	1	UTS-Balmain	Bingham, Kenneth.R.J.	36*	Day, James. R.F.	30	56
7th	5	1	Penrith	Buckett, Timothy. F.	59	Mohideen, Sohail. A.	56*	90
7th	11	1	UTS-Balmain	Bingham, Kenneth.R.J.	36*	Danenbergsons, Karl	36	52
8th	1	1	Parramatta	Dooley,Robert.A.	25	Hayward,Matthew.W.	83	54
9th	1	1	Parramatta	Dooley,Robert.A.	25	Langdon, Andrew.P.	8*	28
10th	7	1	Eastern Suburbs	Langdon, Andrew.P.	26	Thomas, Christopher. M.	6*	34

Analysis By Wicket

Wkt	Inn	No	Runs	Avge
1st	18	-	500	27.78
2nd	18	-	479	26.61
3rd	18	1	699	41.12
4th	17	-	327	19.24
5th	17	-	456	26.82
6th	17	2	536	35.73
7th	15	-	326	21.73
8th	14	2	269	22.42
9th	12	1	89	8.09
10th	10	1	92	10.22



Looks like the 2s boys may have put in a few hard yards this day at the VG. Bingham, Day and Dannenbergsons cooling down in the Sam Cracknell sheds - though I am not sure the cheeky Bingham chuckle is all that infectious on this particular occasion.

THIRD GRADE REPORT

Third Grade cricket at most Clubs, and particularly this Club, consistently proves to be a difficult proposition. What is the secret to quality performances (usually reflected in winning games) for sides at this level in this type of "elite" cricket competition?

Randwick were the successful side this year and Penrith the prior year. I think both teams were eminently beatable opposition but both teams contained 2 key characteristics – very good and experienced captains and reasonably young and ambitious (but STABLE) teams throughout the season.

3rd Grade is a pretty good standard of cricket from whatever angle you look at it. It is a melting pot of "retiring" experienced 1st Graders and young guns who have won there way into 3s on the basis of superior performance as they try to force their way into 1st Grade (and beyond). The successful 3rd Grade outfits have been that style of team with that type of "melting pot" experience...plus STABILITY. UNSW hasn't really had that experience for sometime though I think we did very well this year on the back of players being asked to stand up and perform at levels higher than they have previously proved they can perform at. AND we were an extraordinarily UNSTABLE team (and here I refer to player turnover rather than psychological...though some would argue the reference is equally applicable) as the list of 30 players below would attest.

I think the one and only characteristic we had in common with the successful 3rd grade sides I have mentioned above was the fact that (other than the skipper and Shaker later in the season) we had a majority of players week in, week out, who wanted to play higher grades and wanted to play at their best to try to prove they could do it. Many played 3rd grade when arguably they had not proven they were up to it. But finishing Equal 6th in the competition after fielding a 1st Rd side that more closely resembled last year's 5th grade outfit, I can confidently say that it was a 3rd grade season to be proud of (barring a few notably inept or immature sessions that are discussed below).

Missing playing Finals cricket on percentages is fairly heartbreaking particularly for those who know what a wonderful experience that level of cricket is. But in the end we (as is always the case) mainly had ourselves to blame for the disappointment. As I said, we started with a side full of last year's 5th grade as well as untried players attempting to fill some key roles. And that 1st match against a weak Parramatta line up arguably ended up killing us in our chase for a finals berth. Lachlan Taylor stood up that game with both bat and ball in a style that eventually saw him established in 2nd grade – a meteoric rise for last year's 5th grade tyro and perhaps the ultimate "one finger" salute to selectors who had ignored his talents for too long. But it was the completely lacklustre batting around him that game that revealed the usual UNSW achilles heal. It was miserable batting that continued to hamper us throughout the season…save for a 2 man show against Norths and a pretty good effort in a one dayer against Campbelltown. It was not the start we needed to an important season and with some unfortunate personnel issues throughout the grades.

In saying we had some personnel issues I should probably confess that these issues worked in 3rd grades favour on a few occasions. North Sydney was the obvious one – where we (unexpectedly) win the toss, lose two early wickets, and then sit back to a 1st Grade standard partnership of 250 between Ian Foster (young gun and mainly 2nd grade player last season) and Murray Creed (unknown but destined for 1st Grade and maybe beyond) that shattered Norths and left them almost merciless for the kill on Day 2. And we then rolled out Eric Zehner for that kill (right from ball one) on Day 2...ultimately a 1st grader in 2003/04 and our front line quick in 2s last season...picking up 2 wickets with his first 2 balls with unplayable, quick, in swinging yorkers – and the third ball was an extraordinarily close shout for lbw with a similar gem. Norths battled hard to their credit but they were crushed by 3 top graders playing to their ability in 3s. And then we roll out Shaker and Tim

Richo (though Richo's performances were limited and marred by a injury/touristy kind of season) for a few of the latter games.

The games where our own performance killed us: a first round shocker against ultimate wooden spooners, Parramatta (already mentioned); an immature and inept batting display against Sutherland in a game we really couldn't lose; and, vs Bankstown, a costly catch, one man batting show from Bankstown and soft, soft, soft batting from a fairly strong UNSW batting line up.

The games we simply got belted: a low score on DP by a UNSW side containing one recognised, performing batsman...but nevertheless we get the good fortune to defend that score on a wet second weekend only by virtue of the Easts captain generously accepting to play on an adjacent and very wet wicket...and their number 3 plays the most dominant innings seen all year (a chanceless one man show in very difficult batting conditions)...they/he just smacked us and were too good that game; Wests belting us all over the park (except Hoolie) even though they were running near the bottom of the table and then following it up with the most disciplined display of swing bowling you could imagine from an otherwise 4th or 5th grade standard attack...they deserved to smack us (except Hoolie) good and proper; and Randwick, ultimate Premiers, confidently posting a big score with no star batters, and then also following that up with great discipline in the field in a game where 3rd Grade got the chance to play on a 1st Grade (if not 1st Class) ground and pitch – Coogee Oval.

We comprehensively outplayed Norths (already discussed), Balmain, Hawkesbury, Penrith and arguably Campbelltown.

On to the players:

Oliver Higgins was a cricketer and clubman who stood tall this season in this 3rd grade side. The selectors took a position regarding Ollie's keeping role and batting development which saw Ollie playing as an opening bat only for the first ¾ of the season. And when coping with the new batting role was initially proving difficult, a huge dummy spit is what we would expect from plenty of people at the Club these days. But Ollie displayed the most admirable of human characteristics in taking things on the chin and seemingly then just asking himself..." what else can I do for the team and club while I work on trying to improve (and prove) my game". A huge thumbs up from your skipper and Club Coach, Ol – the stuff you showed us this year needs to be bottled. And your successful end to the season with bat and (finally) gloves was a just reward. You have shown how well you can play at 3rd grade level and your strength of character suggests to me that you can do it in even higher grades. I sincerely hope you do.

Lachlan Taylor only played 8 games in 3s before his consistently dominating form with the bat, ball and, particularly, his gutsy efforts in the field, saw him secure a spot in 2s. He tried valiantly to save us against Parramatta, a match winning innings against NDs and bowled brilliantly, without luck, at Bankstown before promotion. A coming of (ripe old) age for Lachy and it was great to witness.

Robbie Dooley meteorically started in 2s after extended stints in the lower grades last year – but this was a genuine reflection of the ability the selectors see in him. He played very well while in 2s only to be the man dropped upon the return of top grade players. His performances in 3s were unpredictable to say the least – though his effort and commitment at training were very predictable (full-on and committed). A couple of rapid spells fired up some pretty handy bats on other teams and shows what might happen when he gets his unorthodox action into gear. Under Shaker's watchfull eye from mid off he nearly killed some Sutho batters and he was the only bowler to have an impact in his unlucky 6for on a very docile DP North vs Wests. His batting is potentially top order stuff and his fielding has a lot of potential though needs some constructive assistance. This is definitely a man who can play as an all-rounder in 1st Grade and I hope I see him there one day soon. Plenty of time for a 19 year old.

Peter Maguire was a regular 6th grader last year but his natural skills were enough to see him start in 3s and perform very well there. His batting is underrated (but loose) and his fielding is outstanding whether in the slips or the outfield. And with a bit more pace on those dinky little swingers he could also be a force to be reckoned with in the higher grades. A great team man (will do, and in fact does, virtually anything to help out at team or Club level) and thoughtful presence on the field. Needs to find himself a set of golfsticks the right size though.

Simon Cowan became a regular in 3s and I would be surprised if he ever plays lower than that again. His bowling has the oomph and mongrel that is needed with the new pill, his slips catching was awesome (some fitness work required for next season though for the outfield stuff) and his batting, after nearly being written off as a genuine No11 at the start of the year, was not textbook but is very, very good. A textbook example, though, of understanding your own batting game and playing it sensibly and playing to its strengths. A big season is expected from "big bad Mervyn" next year.

David Mann was a very welcome leg spinning acquisition as the selectors surveyed the talent at pre season net sessions. He had to fight early for a spot in 6s but just perservered, trained hard, and succeeded. Though his 4th grade form was not scintillating he was lucky to get a gig in 3s vs NDs and bowled so well (in fact being one of the main reasons we walked away with a hard fought and tight win) this skipper was eager to have him permanently. He only played 8 games but always contributed significantly. The art of leg spin is the most difficult of persuasions and when MannD is confident he s a match winner. His fielding was often the best in the sie. A hard working and thinking cricketer and a fantastic addition to the Club this year.

Ben Clark ventured down from Forster as the second half of the central Coast dynamic duo and immediately showed he can bat exceptionally well. Some fitness and discipline issues need to be overcome to enhance his batting and lift his fielding to satisfactory levels. He is a player to watch as his offies are quality too (if somewhat inconsistent but, to be fair, he had few opportunities to bowl and develop this side of his game).

Jordan Roche has plenty of flair, a great attitude and a personality that will see him enjoy a very happy life at UNSWCC. There are some technical issues and some looseness that needs to be dealt with in his batting but he can play shots that most players merely dream about. Fielding is also a weak (and limiting) point that we need to spend plenty of time on at training to ensure he plays higher grades. - The Club is very happy to welcome this "dynamic duo".

Roger Smith showed again he is a quality keeper and his batting showed glimpses of the sort of form we were looking for if he was to establish himself in 2s. He played 2s by season end and he is definitely a keeper of that standard. If his batting and broader team/club contributions were spot on he could play even higher.

Scott Bridges returned a little way into the season and made a big contribution to 3s. A quality innings against Balmain set us up to dominate that game and he continued to play well when promoted to 2s. A good fielder in an ordinary fielding team he showed what a difference that can make on a number of occasions, particularly the direct hit run out of the Balmain player who was staging an alarming revival of their innings – the match winning moment coming from one of the fielders and a classic highlighting of how accurate those old fielding adages are.

We had so many other players who participated for anywhere between 1 and 4 games – I would like to thank them all for their efforts on the field. It was a rewarding year for this skipper to see so many players stick their hands up and play well at levels up their previous experiences. We didn't win but I would say we were pretty damn successful.

JIM DIXON



Back: Rob Dooley, Darren Stephens, Simon Cowan, Oliver Higgins, Tim Richardson, Dave Mann Front: Ben Clark, Jourdain Roche, Jim Dixon ©, Ian Foster, Andrew Langdon

MATCH SUMMARIES

3rd Grade 2003/2004

	Venue	LC	1st Inns of:	Score	Ov.	1st Inns of:	Score	Ov.
1	David Phillips	*	Uni.of NSW	115	43.1	Parramatta	6/117	33.4
	North		Taylor,Lachlan.R.	25*	-56	Taylor,Lachlan.R.	5/28	9
			Kulkarni,Mayur	20	-29			
	Result:		10-Loss on first innings (0) points)				
2	Kensington Oval		Mosman	8/303	80	Uni.of NSW	N/a	
			Ross, David.W.	6/116	26			
			(No Play Day Two Due to	o Rain)				
	Result:		09-No Result (0 points)					
3	North Sydney 2		Uni.of NSW	359	79.3	North Sydney	211	42.4
			Foster, Ian. C.	197	-209	Zehner, Eric. J.W.	4/34	8.4
			Creed, Murray. W.	110	-148	Vonwiller, Benjamin. M.	3/11	5
	Result:		07-Won on first innings (6 points)				
4	Asquith Oval		Uni.of NSW	9/288 d.	84	Northern Districts	271	78.4
			Kirby, William. A.	81	-171	Mann,David.L.	3/59	19.4
			Taylor,Lachlan.R.	61*	-69	Zehner, Eric. J.W.	3/64	17
			Zehner, Eric. J.W.	43	-62			
			Smith,Roger.T.	40	-78			
	Result:		07-Won on first innings (6 points)				
5	Cook Park	*	Uni.of NSW	222	50	Penrith	184	49.3
			Bridges, Scott. A.	43	-81	Langdon, Andrew.P.	4/34	9
			Jameson, Christopher. W.	38	-37	Dixon, James. S.	2/22	10
			Carson, Peter. W.	36	-45	Maguire,Peter.H.	2/23	8.3
			Higgins,Oliver.W.	34	-62			
	Result:		07-Won on first innings (6 points)				
6	David Phillips		St.George	9/248	81	Uni.of NSW	N/a	

	North	Carson, Peter. W.	3/41	10			
	North	Maguire, Peter. H.	2/42	15			
		(No Play Day Two Due To		10			
	Result:	09-No Result (0 points)	o Italii)				
7	David Phillips	Uni.of NSW	226	76.2	Eastern Suburbs	5/229	50.3
•	North	Kirby, William. A.	49	-118	Dixon, James. S.	2/32	14
	1101111	Dixon, James. S.	44	-78	Taylor,Lachlan.R.	2/56	11
	Result:	10-Loss on first innings (0		, 0	Taylor/Lactitatists	2,00	
8	Jensen Park	Bankstown	247	76.2	Uni.of NSW	174	74.1
-	,	Dixon, James. S.	3/55	17.2	Higgins,Oliver.W.	41	-114
		Taylor,Lachlan.R.	3/57	19	Dooley, Robert. A.	34	-95
		Dooley,Robert.A.	2/53	16	Roche, Jordan.M.	28	-63
	Result:	10-Loss on first innings (0					
9	Whalan 1 *	•	157	40.1	Uni.of NSW	7/158	49
		Dixon, James. S.	4/19	10	Bridges, Scott. A.	39	-94
		Maguire, Peter. H.	3/33	9.1	Higgins,Oliver.W.	30	-71
		Cowan, Simon. J.	3/38	7	Roche, Jordan. M.	27	-35
	Result:	07-Won on first innings (6			,,		
10	Sutherland Oval	Sutherland	216	81	Uni.of NSW	190	75.2
		Dixon, James. S.	2/7	5	Dixon, James. S.	44	-85
		Stephen, Darren. J.	2/34	26	Higgins,Oliver.W.	42	-135
		Maguire,Peter.H.	2/31	14	Roche, Jordan. M.	33	-40
	Result:	10-Loss on first innings (0	points)		•		
11	David Phillips	_	9/293 d.	67.2	UTS-Balmain	264	60.3
	North	Bridges, Scott. A.	86	-130	Dixon, James. S.	4/65	19.3
		Dixon, James. S.	49	-70	Cowan, Simon. J.	3/45	11
		Higgins, Oliver. W.	33	-74			
	Result:	07-Won on first innings (6	points)				
12	David Phillips *	Uni.of NSW	9/299	50	Campbelltown-Camden	9/246	50
	North	Dixon, James. S.	99*	-63	Mann,David.L.	2/29	7
		Higgins,Oliver.W.	62	-71	Maguire,Peter.H.	2/34	8
		Clark,Benjamin.G.	37	-48	Stephen, Darren. J.	2/46	10
	Result:	07-Won on first innings (6	points)				
13	David Phillips	Western Suburbs	295	80	Uni.of NSW	129	50.2
	North	Dooley, Robert. A.	6/52	18	Dooley, Robert. A.	45	-116
		Mann,David.L.	2/52	9			
					(2nd Inns):	0/60	10
					Higgins,Oliver.W.	36*	-35
					Foster, Ian. C.	23*	-25
	Result:	10-Loss on first innings (0	points)				
14	Coogee Oval	Randwick-Petersham	9/327 d.	80	Uni.of NSW	163	57.2
		Langdon, Andrew.P.	4/94	23	Cowan, Simon. J.	45	-71
		Maguire,Peter.H.	2/47	13	Richardson, Timothy. S.	43	-91
					Bridges, Scott. A.	37	-68
	Result:	10-Loss on first innings (0	*				
15	David Phillips	Hawkesbury	159		Uni.of NSW	5/160	42.2
	North	Stephen, Darren. J.	6/49	20	Clark, Benjamin.G.	54	-53
		Langdon, Andrew.P.	2/24	11.4	Roche, Jordan. M.	30*	-48
	Result:	07-Won on first innings (6	points)				



Shaker steaming in for 3rds from the Southern end at DP North. Hopefully he quickly and completely recovers from an unfortunate car accident recently as he is one of the truly quality Club men going around – can play a bit too.

BATTING

<u>3rd Grade 2003/2004</u>	
Overs Faced:	808.5
Runs Scored For:	2836
Wickets Lost:	119
Average / Wicket:	23.83
Balls / Wicket:	40.78
Runs / Over:	3.51

359 vs North Sydney (Rd3) # Highest Score For:

Lowest	Lowest Score For:		Parran	natta	(Rd1))										
ID	Name	Mts	Inn	No	HS	*	Runs	Avge	Ct	St	RD	RI	50	100	S/R	Pts
1426	Foster, Ian. C.	5	5	1	197		247	61.75	-		-	-	-	1	84.30	367
1578	Bridges,Scott.A.	7	6	-	86		212	35.33	6		1	2	1	-	54.08	467
255	Dixon, James. S.	15	13	3	99	*	322	32.20	7		-	2	1	-	64.02	1122
930	Taylor,Lachlan.R.	8	6	2	61	*	106	26.50	2		-	-	1	-	58.24	566
1617	Cowan, Simon. J.	7	7	2	45		129	25.80	2		-	-	-	-	54.43	439
1498	Higgins,Oliver.W.	15	14	1	62		326	25.08	2		-	1	1	-	47.18	671
1498	Higgins,Oliver.W.								6*	1*	-	1*				
1622	Roche, Jordan. M.	7	7	1	33		138	23.00	2		-	-	-	-	65.09	218
1642	Clark,Benjamin.G.	6	6	-	54		136	22.67	2		-	-	1	-	69.04	251
1416	Richardson, Timothy. S.	4	4	-	43		78	19.50	1		-	-	-	-	55.32	118
1491	Dooley, Robert. A.	12	10	1	45		158	17.56	6		-	2	-	-	40.83	728
1541	Smith,Roger.T.	11	8	-	40		124	15.50	17*	5*	-	4*	-	-	49.21	839
595	Mann,David.L.	8	6	4	13	*	27	13.50	-		1	-	-	-	29.03	292
1527	Bennett, Mark. C.	5	4	-	27		40	10.00	5		-	-	-	-	26.85	150
476	Jameson, Christopher. W.	6	5	-	38		48	9.60	3		-	-	-	-	48.48	138
978	Vonwiller, Benjamin. M.	6	4	3	8	*	9	9.00	1		-	-	-	-	14.52	164
1550	Maguire,Peter.H.	10	8	-	24		60	7.50	4		-	2	-	-	58.25	495
	Also Batted:															
1635	Creed, Murray. W.	2	1	-	110		110	110.00	-		-	-	-	1	74.32	240

4 (0 0	les, 1 - 1, 2, 2, 2, 3	_	_		0.4	4.0					_		44.00	4
1629	Kirby, William. A.	2	2	-	81	130	65.00	-	-	-	1	-	44.98	165
1628	Zafar,Omar.M.	1	1	-	29	29	29.00	1	-	-	-	-	64.44	49
145	Carson, Peter. W.	3	2	-	36	46	23.00	-	-	-	-	-	82.14	171
1052	Zehner, Eric. J.W.	4	3	-	43	60	20.00	-	-	-	-	-	60.61	315
1209	Dennis, Gregory. M.	1	1	-	16	16	16.00	-	-	-	-	-	41.03	16
1327	Fleming, Tallaesen	1	1	-	15	15	15.00	-	-	-	-	-	32.61	15
1534	Kulkarni,Mayur	3	3	-	20	42	14.00	-	-	-	-	-	50.60	62
910	Stephen, Darren. J.	4	3	-	16	20	6.67	2	-	-	-	-	45.45	450
1484	Braid, Alexander. R.	1	1	-	4	4	4.00	-	-	-	-	-	25.00	4
1631	Azhar, Ashlee.B.	1	1	-	3	3	3.00	-	-	-	-	-	33.33	13
1336	Langdon, Andrew.P.	5	3	1	2	* 4	2.00	-	-	-	-	-	33.33	384
1499	Janzen, Nicholas. R.	1	1	-	1	1	1.00	-	-	-	-	-	25.00	1
1513	Ross, David. W.	4	2	-	0	0	0.00	-	-	-	-	-	0.00	300
	Difference					6								
	Extras					190)							

^{*}denotes dissmissal's taken as wicket keeper

BOWLING

3rd Grade 2003/2004

Overs Bowled:	931.4
Runs Scored Against:	3474
Wickets Taken:	136
Average / Wicket:	25.54
Balls / Wicket:	41.10
Runs / Over:	3.73

Highest Score Against: 9/327 dec. vs Randwick-Petersham (Rd14)

Lowest Score Against: 157 vs Blacktown (Rd9)

Lowest	Lowest Score Against:		lackic	own ((Ku9)				
ID	Name	О	M	W	R	Avge	B/W	R/O	Best 5wi
910	Stephen, Darren. J.	77	22	11	205	18.64	42.00	2.66	6 / 49 1
1052	Zehner, Eric. J. W.	47.4	10	8	155	19.38	35.75	3.25	4 / 34 -
255	Dixon, James. S.	149.5	38	21	422	20.10	42.81	2.82	4 / 19 -
1336	Langdon, Andrew.P.	92.4	18	13	305	23.46	42.77	3.29	4 / 34 -
1550	Maguire,Peter.H.	87.4	12	13	313	24.08	40.46	3.57	3 / 33 -
1617	Cowan, Simon. J.	62	14	9	237	26.33	41.33	3.82	3 / 38 -
930	Taylor,Lachlan.R.	81	18	12	318	26.50	40.50	3.93	5 / 28 1
1513	Ross, David.W.	46.3	7	7	208	29.71	39.86	4.47	6 / 116 1
595	Mann,David.L.	76.4	10	9	293	32.56	51.11	3.82	3 / 59 -
1491	Dooley, Robert. A.	94	16	11	386	35.09	51.27	4.11	6 / 52 1
978	Vonwiller, Benjamin. M.	43	3	4	157	39.25	64.50	3.65	3 / 11 -
	Also Bowled:								_
145	Carson, Peter. W.	23	5	4	110	27.50	34.50	4.78	3 / 41 -
1578	Bridges,Scott.A.	19	1	2	73	36.50	57.00	3.84	1 / 25 -
1642	Clark,Benjamin.G.	15	3	1	55	55.00	90.00	3.67	1 / 23 -
1635	Creed, Murray. W.	10	1	1	57	57.00	60.00	5.70	1 / 26 -
1527	Bennett, Mark. C.	1	-	0	6	-	-	6.00	0 / 6 -
1499	Janzen, Nicholas. R.	1.4	-	0	12	-	-	7.20	0 / 12 -
1628	Zafar,Omar.M.	4	-	0	32	-	-	8.00	0 / 32 -
	Extras				130				
	Absent			1					

PARTNERSHIPS 3rd Grade 2003/2004

[#] new club record

Wkt	Rd	In	Opp.	Bat 1	Sc	Bat 2	Sc	P/S
1st	10	1	Sutherland	Dixon, James. S.	44	Higgins,Oliver.W.	42	73
1st	5	1	Penrith	Higgins,Oliver.W.	34	Jameson, Christopher. W.	38	65
1st	13	2	Western Suburbs	Foster, Ian. C.	23*	Higgins,Oliver.W.	36*	60*
2nd	3	1	North Sydney	Foster, Ian. C.	197	Kulkarni, Mayur	9	59
3rd	3	1	North Sydney	Creed, Murray. W.	110	Foster, Ian. C.	197	250#
3rd	7	1	Eastern Suburbs	Dixon, James. S.	44	Kirby, William. A.	49	98
3rd	9	1	Blacktown	Bridges, Scott. A.	39	Higgins,Oliver.W.	30	72
3rd	14	1	Randwick-Petersham	Bridges, Scott. A.	37	Richardson, Timothy. S.	43	63
4th	4	1	Northern Districts	Kirby, William. A.	81	Zehner, Eric. J.W.	43	67
4th	5	1	Penrith	Bridges, Scott. A.	43	Carson, Peter. W.	36	67
4th	15	1	Hawkesbury	Clark,Benjamin.G.	54	Cowan, Simon. J.	13	59
5th	11	1	UTS-Balmain	Bridges,Scott.A.	86	Dixon, James. S.	49	95
5th	8	1	Bankstown	Higgins,Oliver.W.	41	Roche, Jordan. M.	28	58
5th	4	1	Northern Districts	Kirby, William. A.	81	Smith,Roger.T.	40	51
6th	15	1	Hawkesbury	Dixon, James. S.	13*	Roche, Jordan. M.	30*	47*
7th	12	1	Campbelltown-Camden	Dixon, James. S.	99*	Dooley, Robert. A.	6	21
8th	14	1	Randwick-Petersham	Cowan, Simon. J.	45	Dooley,Robert.A.	10	50
9th	12	1	Campbelltown-Camden	Cowan, Simon. J.	21	Dixon, James. S.	99*	74
10th	4	1	Northern Districts	Taylor,Lachlan.R.	61*	Vonwiller, Benjamin. M.	8*	72*

[#] new club record

Analysis By Wicket

Wkt	Inn	No	Runs	Avge
1st	14	1	352	27.08
2nd	13	-	287	22.08
3rd	13	-	649	49.92
4th	13	-	315	24.23
5th	13	-	338	26.00
6th	13	1	224	18.67
7th	12	-	74	6.17
8th	12	1	234	21.27
9th	11	-	207	18.81
10th	10	2	156	19.50



Big Merv (Simon Cowan) was a good find for the Club this season – seen here bowling from the Northern end at DP North and, in all likelihood, bowling something other than a half volley. Could be a higher grade all rounder next season if his batting form continues in the same vein it finished up this season.

FOURTH GRADE REPORT

In a tale all too familiar in recent seasons, 4th Grade missed out on the 2003/2004 finals by the smallest of margins, finishing equal 5th with two other teams but out of the fun by .04 of a quotient point. This roughly equated to 80 runs or 4 wickets over the course of the season.

Once again we were left to ponder the "what ifs" and on one hand we could fairly say that we received the worst of the weather-affected games this season. The bad end of wet wickets against weaker sides like Easts and Balmain and the first day of the last round being washed out against last placed Hawkesbury hurt us, particularly given that a point was all we required to stay in the hunt. Having said that, we could also point the finger at our poor batting display against another "bottom quarter" side, Sutherland, as another occasion which cost us the worthwhile experience of finals cricket.

There are several certainties in life – death, taxes, and the ability of UNSWCC 4ths to field sides that are equal to any in the competition for one game, and weaker than most in the next. Whether this ebb and flow ultimately translates to finals success is anyone's guess, usually until the completion of the last round. In the end I suppose this is not vitally important in the overall Club picture so long as along the way we develop some younger cricketers for higher grades who carry with them a good understanding of their own game and of how our club wants our teams to play. Thirty- five blokes played 4ths this season. Those who featured most were:

David Jebb – more of the same. Someone put him out of his misery.

After one game of 3rds, **Tal Fleming** made the call that he would enjoy his cricket more in 4ths, given that he could only give it, and more particularly practicing it, a moderate priority in his life at this stage. Having a player of his ability, who could be running around in 2nds without too much changing, was of course was very much our good fortune, and in the 10 games he played he amassed 405 runs at 50. Three of his innings were probably match-winners

Greg Dennis had his leg kicked to pieces during winter soccer and faced months of strengthening work before he could think about bowling at full tilt. Consequently he decided to have a crack at a lower grade batting spot, a decent challenge for a bloke who had made nine, ten and jack his home for most of his batting career. For him to score a hundred under considerable pressure against Northern Districts was a fine achievement, as was his final tally of 278 runs at 34.75. In most of his innings he displayed an ability to concentrate and stick to his strengths that is rare in our Club. Towards the end of the year he let a few go with the ball and showed enough to indicate that next year will be a big one for him, hopefully in higher grades (and I imagine he will be pretty tidy with the bat wherever that is).

Craig Maxwell established himself as a good 4th Grade all rounder this season, a step up from the previous year. The constantly changing makeup of the side meant that he didn't always get the situations with the ball that he might have liked, but he never complained, always gave it everything, and was often the best of our pacemen. There was a definite role for him hurrying up the middle order who were accustomed to second and third change bowlers being significantly slower than the earlier pacemen – which was not the case with Maxie. His batting is a great card to have in your hand – he never pisses about and despite not quite winning the never-ending battle he has with his soul to let go and swipe across the line, he played some important innings for us.

After starting off as captain of 2nds **Tim Buckett** became another to make the call that 4ths was the best scenario for him at this busy stage of his life. His arrival made an immediate and significant difference to the dynamic of our bowling attack. To have over after over of quality at one end allowed us to place real pressure on batting lineups, with the inevitable result of wickets at either end. There was probably an initial personal adjustment for him to make for bowling at lower grade batsmen but

once the radar was set the wickets came regularly, to the point where he almost added the 4ths bowling award to the 2nds one he had previously/ultimately achieved.

Sadly injury and work took **Rob Stark** away from us for half a dozen games this season, and this probably hurt us more than we realised. I think in particular of the Easts game where although we did get caught batting on a wet wicket, our bowlers had still gone for 260-plus the week before against a very moderate batting lineup. Anyway, despite his absences he still managed to win the bowling award by sticking to the tried and true Starky formula – line and length, moving away. Testament to his accuracy was the all-LBW hat trick he took against Northern Districts – I don't think anyone queried any of them. Starky always adds a competitive edge to whatever situation the team is in and his advice and support to me, always given in a quiet and positive manner (really!), was much appreciated.

Ben Tate's first year of Grade cricket turned out to be a fairly tough one for him. In other seasons he might have started in 5ths and been able to acclimatise a bit, but he ended up with the 4th Grade gig, which presented him with a wide variety of keeping challenges. Whether it was Haystacks, "Big Merv" Cowan, Apples, or especially, the "standing up" requirements of Starky and TB, it was always going to be a significant test for him. For the latter part of the season we decided that a swap with Pete Mitchell would be the best call for the moment. Ben's batting was solid and organised and some more work on his shotmaking options will see it develop into a useful asset at this level.

Pete Mitchell spent most of the season as 5th Grade chaperone but came up to help us out in the latter stages of the season. As well a tidy keeping job he played two absolutely critical innings for us, against Randwick and Wests, when the finals pressure was at its most intense.

Chris Jameson is another player now balancing bigger family responsibilities with his work and cricket, with the result that the trek in from the outer suburbs to training is rather less attractive or indeed possible these days. In fact by the end of the season he was able to proudly boast that he hadn't practiced once this season! Fortunately his particularly enigmatic brand of batting (the better the bowling, the better he bats), combined with his experience, is still capable of performing satisfactorily at this level without the work going in.

By his own admission **David Ross**' bowling was extremely underdone this season due to school commitments and when he was brought on to bowl it was with the understanding that anything could happen. That said, he finished the season with a nice shape on it and some hard work will make next year very interesting for him and all of us. His batting was far more "together", with his technique sound and his concentration excellent (despite doing his best to upset it by sledging fieldsmen!). Although our personnel didn't allow it, I would have happily batted him in the top six. A true team player and one of our better fieldsmen (which is not necessarily a huge rap!).

Rob Bennett made a comeback after a few seasons off and found it difficult to get back into a batting rhythm – I imagine this could easily happen when a player returns to the level he had played at before, without picking up a bat for a long time. A little bit of luck and a long innings early on might have sorted things out but unfortunately it didn't happen and he had to wait until he was in 5ths before he got some serious time in the middle. He was one of our more reliable fieldsmen.

After a couple of seasons of not playing **Simon Cowan** started in 5ths and displayed a continuous improvement in his bowling throughout the season, ultimately establishing himself in 3rds. His time in 4ths was characterised by an ability to knock openers over and a deep-seated hatred of delivering anything that anyone could think about driving.

At any given moment, and usually about once an over, **Mark Appleton** was capable of bowling something that wouldn't be out of place in a game of 2nds. If he could "up" the percentage a bit (or a lot!) he could wave goodbye to cricket at this level for a while. At times he bowled with good pace and made some openers look pretty poor – at other times it was the opposite, although it would have to be said that Apples often bowled without the luck that can make a big difference to your numbers. His most impressive spells were probably with the old ball, often into the wind and against well-set batsmen – handy attributes if you are play half of your games at Dave Phillips.

The welcome re-appearance of **Gary Fuss** bolstered our attack at the end of the season. Nothing much had changed with Fussy since we last saw him a couple of seasons ago, except he seemed even fitter!

To finish, I would like to thank **Barry Ross** who is an added bonus for whichever captain picks his son. To have someone around attending to the scoring and the many other little things that normally make captaincy more difficult was just fantastic and made it a much more enjoyable season for me, and I'm sure, the rest of the team.

DAVID JEBB



Back: Craig Maxwell, Greg Dennis, Peter Mitchell, Talaesen Fleming, David Jebb ©, Garry Fuss

Front: Chris Jameson, Jourdain Roche, Tim Buckett, David Ross, Robert Stark

MATCH SUMMARIES

4th Grade 2003/2004

Rd	Venue	LO	1st Inns of:	Score	Ov.	1st Inns of:	Score	Ov.
1	Merrylands Oval	*	Parramatta	7/108	50	Uni.of NSW	5/109	42
			Kachor, David.M.	3/13	10	Hood, Timothy. A.L.	40*	
			Maxwell, Craig.P.	3/16	10	Kachor, David.M.	28	
	Result:		07-Won on first innings ((6 points)				
2	Allan Boarder		Uni.of NSW	77	26.1	Mosman	3/81	24
	Oval		Maxwell, Craig.P.	27*		Stark,Robert.W.	3/29	12
			Jebb,David.C.	26				

	Result:	10-Loss on first innings (0	points)				
3	Village Green	Uni.of NSW	169	65.1	North Sydney	168	60.3
	8	Fleming, Tallaesen	45		Appleton.Mark.S.	3/46	14
		Bennett, Robert. J.	27		Dennis, Gregory. M.	2/17	9.3
		Dennis, Gregory. M.	25		Maxwell, Craig. P.	2/26	11
	Result:	~ ·			Maxwell, Clarg.1.	2/20	11
4		07-Won on first innings (6	•	co 2	Manthaga District	120	40.5
4	Village Green	Uni.of NSW	323	68.3		130	42.5
		Dennis, Gregory. M.	115		Stark,Robert.W.	7/61*	18
		Fleming, Tallaesen	105		Hayward, Matthew. W.	3/63	21.5
					*includes hat-trick		
	Result:	07-Won on first innings (6	-				
5	David Phillips *	Penrith	242	48.5	Uni.of NSW	7/245	49.4
	North	Smith, Mitchell.D.M.	3/23	7.5	Fleming, Tallaesen	120	-121
		Maxwell, Craig.P.	2/48	10	Dennis, Gregory. M.	27	-28
		Cowan, Simon. J.	1/25	10	Azhar, Ashlee.B.	27	-54
	Result:	07-Won on first innings (6	points)				
6	Cahill Park	St.George	5/388 d.	71	Uni.of NSW	0/18	6
		Cowan, Simon. J.	2/48	11			
		(No Play Day Two Due To	Rain)				
	Result:	09-No Result (0 points)	, 110111)				
7	Trumper Park	Eastern Suburbs	259	76.4	Uni.of NSW	158	63.3
,	Trumper runk	Mann,David.L.	3/39	14	Jebb, David.C.	46	00.0
		Cowan, Simon. J.	3/47		Roche, Jordan. M.	41	
			2/51	20	Roche, Joi dan . Wi	41	
	D It	Appleton.Mark.S.		20			
0	Result:	10-Loss on first innings (0	_	06.	D 1.	E /0.40	- 4
8	David Phillips	Uni.of NSW	191	86.5	Bankstown	5/240	54
	North	Dennis, Gregory. M.	42*		Buckett, Timothy. F.	2/61	14
		Robson, James. G.	39				
	Result:	10-Loss on first innings (0	•				
9	David Phillips *	Uni.of NSW	5/302	50	Blacktown	144	44.2
	North	Jebb,David.C.	131		Robson, Samuel. D.	3/12	7
		Braid, Alexander. R.	72		Stark,Robert.W.	3/33	10
		Buckett, Timothy. F.	28		Buckett, Timothy. F.	2/22	6.2
	Result:	07-Won on first innings (6	points)				
10	David Phillips	Sutherland	8/235 d.	80	Uni.of NSW	202	73.5
	North	Buckett, Timothy. F.	4/73	29	Buckett, Timothy. F.	41	
		Maxwell, Craig. P.	2/15	8	Jameson, Christopher. W.	34	
	Result:	10-Loss on first innings (0			•		
11	E.L.S.Hall Park	Uni.of NSW	102	47	UTS-Balmain	9/131	32.5
		Maxwell, Craig.P.	29		Stark,Robert.W.	3/31	7
					Vonwiller, Benjamin. M.	2/20	9
	Result:	10-Loss on first innings (0	noints)		v 011 v 111 01/2 011 Juli 1111 1111	_,_0	
12	Raby 2 *	Uni.of NSW	157	42.1	Campbelltown-Camden	7/158	44.4
14	Raby 2	Maxwell, Craig. P.	40	74,1	Buckett, Timothy. F.	2/13	10
		Dennis, Gregory. M.	28		Stark, Robert. W.	2/25	10
		Definis, Gregory . W.	20				5
	D It	10 I (Cont. to a to a (O			Maxwell, Craig.P.	2/25	3
40	Result:	10-Loss on first innings (0	•	4	** * 4 ******	204	
13	Blick Oval	Western Suburbs	160	53.4		281	61.2
		Buckett, Timothy. F.	6/32	18	Fleming, Tallaesen	86	
		Stark,Robert.W.	2/29	9	Maguire,Peter.H.	50	
					Maxwell, Craig.P.	48	
		(2nd Inns):	3/95	34			
		Buckett, Timothy. F.	2/25	10			
	Result:	07-Won on first innings (6	points)				
14	David Phillips	Uni.of NSW	184	73.2	Randwick-Petersham	171	72.5
	North	Ross, David.W.	58		Fuss, Gary	4/64	22
		Mitchell, Peter.B.	47		Dennis, Gregory. M.	3/24	16

	Result:	07-Won on first innings (6)	points)				
15	Bensons Lane 2	Hawkesbury	125	37.1	Uni.of NSW	2/130 d.	28.4
		Ross, David.W.	3/23	7.1	Jebb, David.C.	57	
		Fuss,Gary	3/42	12	Jameson, Christopher. W.	43	
		Dennis,Gregory.M.	2/18	7			
		Vonwiller,Benjamin.M.	2/37	11			
		(2nd Inns):	1/65	21			
		Maxwell,Craig.P.	1/19	7			
	Result:	07-Won on first innings (6 J	points)				

BATTING

4th Grade 2003/2004

Overs Faced:	784.1
Runs Scored For:	2648
Wickets Lost:	119
Average / Wicket:	22.25
Balls / Wicket:	39.54
Runs / Over:	3.38

323 vs Northern Districts (Rd 4) Highest Score For:

Lowest	Score For:	77 vs M	osm ar	ı (Rd	2)									
ID	Name	Mts	Inn	No	HS	* Runs	Avge	Ct	St	RD	RI	50	100	Pts
1327	Fleming, Tallaesen	10	9	1	120	405	50.63	5		-	1	1	2	800
1209	Dennis,Gregory.M.	12	10	2	115	278	34.75	7		-	-	-	1	838
1513	Ross, David.W.	6	5	1	58	116	29.00	2		-	-	1	-	336
478	Jebb,David.C.	15	15	1	131	405	28.93	4		-	-	1	1	690
1504	Maxwell, Craig.P.	14	11	1	48	236	23.60	3		1	2	-	-	731
476	Jameson, Christopher. W.	5	5	-	43	107	21.40	1		-	1	-	-	167
663	Mitchell,Peter.B.	5	4	-	47	79	19.75	4*	-	-	1*	-	-	199
1622	Roche, Jordan. M.	4	4	-	41	65	16.25	-		-	-	-	-	85
1527	Bennett, Mark. C.	4	4	1	15	48	16.00	-		-	-	-	-	68
104	Buckett, Timothy. F.	7	7	-	41	108	15.43	1		-	-	-	-	798
1213	Bennett,Robert.J.	7	7	1	27	74	12.33	2		-	-	-	-	154
1626	Tate,Benjamin.D.	10	8	2	18	69	11.50	7*	-	-	2*	-	-	304
1631	Azhar, Ashlee.B.	4	4	-	27	43	10.75	1		-	-	-	-	93
908	Stark,Robert.W.	9	7	2	14	34	6.80	3		-	1	-	-	779
1617	Cowan, Simon. J.	6	5	1	7	10	2.50	-		-	-	-	-	245
1592	Appleton.Mark.S.	8	5	2	3	* 5	1.67	-		-	1	-	-	220
	Also Batted:													
1484	Braid, Alexander. R.	1	1	-	72	72	72.00	-		-	-	1	-	107
822	Robson, James. G.	2	2	1	39	58	58.00	-		-	-	-	-	68
1550	Maguire,Peter.H.	1	1	-	50	50	50.00	1		-	-	1	-	125
1555	Hood, Timothy. A.L.	2	2	1	40	* 40	40.00	-		-	-	-	-	50
1642	Clark,Benjamin.G.	1	1	-	20	20	20.00	1		-	-	-	-	60
1539	Fuss,Gary	3	2	1	10	* 12	12.00	1		-	-	-	-	267
1533	Hargrave, Jeffrey. M.	2	1	-	11	11	11.00	-		-	-	-	-	31
1610	Robson, Samuel. D.	2	1	-	10	10	10.00	-		-	-	-	-	125
1362	Kachor, David.M.	3	3	-	28	28	9.33	-		-	-	-	-	123
1618	Kader, Nirjon	3	3	-	21	22	7.33	2		-	-	-	-	72
1541	Smith,Roger.T.	1	1	-	7	7	7.00	-		-	-	-	-	17
1534	Kulkarni,Mayur	2	2	-	8	13	6.50	-		-	-	-	-	13
412	Hayward, Matthew.W.	1	1	-	5	5	5.00	-		-	-	-	-	100
978	Vonwiller,Benjamin.M.	3	2	1	3	* 4	4.00	1		-	-	-	-	114

1499	Janzen, Nicholas. R.	1	1	-	4		4	4.00	-	-	-	-	_	4
1545	Maroulis,Jim	2	1	-	4		4	4.00	2	-	-	-	-	64
595	Mann,David.L.	5	2	-	3		5	2.50	5	-	1	-	-	270
1535	Thompson, Tristan. J.	1	1	-	0		0	0.00	-	-	-	-	-	10
1587	Smith, Mitchell.D.M.	3	1	1	6	*	6	-	-	-	-	-	-	151
	Difference						2							
	Extras						193							

^{*}denotes dismissal's taken as wicket keeper

BOWLING

4th Grade 2003/2004

 Overs Bowled:
 848.2

 Runs Scored Against:
 2900

 Wickets Taken:
 128

 Average / Wicket:
 22.66

 Balls / Wicket:
 39.77

 Runs / Over:
 3.42

Highest Score Against: 5/388 dec. vs St. George (Rd6) Lowest Score Against: 125 vs Hawkesbury (Rd15)

ID	Name	О	M	W	R	Avge	B/W	R/O	Best	5wi
908	Stark,Robert.W.	106	25	20	272	13.60	31.80	2.57	7 / 61	1
104	Buckett, Timothy. F.	121.1	20	22	333	15.14	33.05	2.75	6 / 32	1
1209	Dennis, Gregory. M.	63.5	15	10	196	19.60	38.30	3.07	3 / 24	-
1617	Cowan, Simon. J.	71.4	21	9	207	23.00	47.78	2.89	3 / 47	-
1539	Fuss, Gary	52	9	7	161	23.00	44.57	3.10	4 / 64	-
1504	Maxwell, Craig.P.	104	17	15	363	24.20	41.60	3.49	3 / 16	-
1513	Ross, David.W.	42.1	8	5	180	36.00	50.60	4.27	3 / 23	-
1592	Appleton.Mark.S.	75	10	7	266	38.00	64.29	3.55	3 / 46	-
595	Mann,David.L.	40	2	5	213	42.60	48.00	5.33	3 / 39	-
	Also Bowled:									
1642	Clark, Benjamin.G.	0.5	-	1	6	6.00	5.00	7.20	1 / 6	-
1610	Robson, Samuel. D.	17	1	4	62	15.50	25.50	3.65	3 / 12	-
1362	Kachor, David. M.	19	4	3	56	18.67	38.00	2.95	3 / 13	-
1587	Smith, Mitchell.D.M.	26.5	3	5	99	19.80	32.20	3.69	3 / 23	-
978	Vonwiller,Benjamin.M.	27	5	4	81	20.25	40.50	3.00	2 / 20	-
412	Hayward, Matthew. W.	21.5	6	3	63	21.00	43.67	2.89	3 / 63	-
1550	Maguire, Peter. H.	15	4	1	38	38.00	90.00	2.53	1 / 28	-
1545	Maroulis,Jim	32	4	1	155	155.00	192.00	4.84	1 / 103	-
822	Robson, James. G.	11	-	0	38	-	-	3.45	0 / 15	-
1622	Roche, Jordan. M.	2	-	0	8	-	-	4.00	0 / 8	-
	Difference				7					
	Extras				96					

Hat-Tricks: RW Stark - included in his 7/61 vs Northern Districts (Rd4)

PARTNERSHIPS

4th Grade 2003/2004

Wkt	Rd	In	Opp.	Bat 1	Sc	Bat 2	Sc	P/S
1st	9	1	Blacktown	Buckett, Timothy. F.	28	Jebb,David.C.	131	91
1st	15	1	Hawkesbury	Jameson, Christopher. W.	43	Jebb,David.C.	57	89
2nd	3	1	North Sydney	Bennett, Robert. J.	27	Fleming, Tallaesen	45	60
3rd	9	1	Blacktown	Braid, Alexander.R.	72	Jebb,David.C.	131	132
3rd	5	1	Penrith	Azhar, Ashlee. B.	27	Fleming, Tallaesen	120	73
3rd	10	1	Sutherland	Buckett, Timothy. F.	41	Jameson, Christopher. W.	34	54

3rd	7	1	Eastern Suburbs	Jebb,David.C.	46	Kader, Nirjon	21	51
4th	1	1	Parramatta	Hood, Timothy. A.L.	40*	Roche, Jordan. M.	19	23
5th	1	1	Parramatta	Hood, Timothy. A.L.	40*	Kachor, David.M.	28	70
5th	13	1	Western Suburbs	Maguire,Peter.H.	50	Mitchell, Peter.B.	26	53
6th	4	1	Northern Districts	Dennis, Gregory. M.	115	Fleming, Tallaesen	105	112
6th	13	1	Western Suburbs	Fleming, Tallaesen	86	Mitchell, Peter.B.	26	102
6th	5	1	Penrith	Dennis, Gregory. M.	27	Fleming, Tallaesen	120	71
7th	12	1	Campbelltown-Camden	Dennis, Gregory. M.	28	Maxwell, Craig.P.	40	59
7th	4	1	Northern Districts	Dennis, Gregory. M.	115	Maxwell, Craig.P.	16	54
8th	14	1	Randwick-Petersham	Mitchell,Peter.B.	47	Ross,David.W.	58	113#
9th	4	1	Northern Districts	Dennis, Gregory. M.	115	Stark,Robert.W.	14	38
9th	13	1	Western Suburbs	Maxwell, Craig.P.	48	Ross, David.W.	12	38
10th	4	1	Northern Districts	Appleton.Mark.S.	3*	Dennis, Gregory. M.	115	28
10th	10	1	Sutherland	Ross, David. W.	22*	Stark,Robert.W.	10	28

[#] new club record

Analysis By Wicket

Wkt	Inn	No	Runs	Avge
1st	15	1	432	30.86
2nd	14	-	248	17.71
3rd	14	1	418	32.15
4th	13	-	92	7.08
5th	13	-	373	28.69
6th	13	2	382	34.73
7th	11	-	215	19.55
8th	11	1	243	24.30
9th	10	-	113	11.30
10th	10	-	132	13.20

FIFTH GRADE REPORT

At the start of the season, with so many younger players showing up to pre-season we knew the composition of 5th grade 2003/4 would be different to seasons past. Gone are the likes of Stark, Taylor, Gerber and Co, replaced with unknowns such as Robson. S, Matthews and Winder. Traditionally 5's has been the flagship of UNSWCC. This year was seen as a year of nurturing and developing the next generation of UNSWCC first graders.

The opening game of the season against Parramatta was a comprehensive and confidence boosting win for our young side. However as the season progressed the lack of experience and the absence of one or two senior players in the side became apparent in close losses to Wests, Hawkesbury and Norths. If a few of these results had gone our way they our confidence would have lifted as well as having us well in the race for a semi final spot.

One night over a few Boags and another soft Waratah's loss we calculated that fifth grade had at least 33 players take the field throughout the season. Some of the stand out performers of the season were:

Sam Robson:

Very consistent with bat and ball and showed great composure in all situations. Needs to work on his sledging, although his cricket theories in slips are not as outrageous and frequent as is his fathers. Will play first grade by the time he his 16.

Adam and Ian Beach:

Both very enthusiastic in the field and both showed the benefits of attending training regularly. Adam showed good technique as an opening batsman. Ian's offspin often kept the opposition batsmen pinned down and bought us back into many games. Both should press for spots in higher grades next season.

Ashlee (Bullwinkle) Azhar:

Showed with a dashing and not so chance-less 200, that he can hit the ball hard and far. Should play higher grades if he can improve his concentration and patience.

Dave Kachor:

Kach always bowled a consistent line and length with nice movement both ways. Took a step up this year with improved maturity, helping out with the younger guys.

Jungles and Fussy:

The Elder Statesmen of the side. Fussy added much needed spark to the side with his bowling and dashing digs at No 11. Jungles once again showed his experience by consistently contributing with bat and ball, while also leading by example in the field with his enthusiasm. Thanks go to both for their assistance on and off the field.

It would be re-miss of us not to include a "Jungleism" in the report. It was a game at DP against an unknown opponent, Jungle was bowling from the Bonnie Doon GC end to some young punk. After going for twenty odd in this particular over he approached Pete and said "You may as well bring someone else on, I'm not going to bowl if this guy is going to play those types of cricket shots".

With their first year of grade cricket behind them, the younger cricketers will show the benefits of the season and should be much improved players for the club as they push for higher honours next season.

Both Pete and Rob would like to thank all those involved in fifth grade this season, with special thanks to Disco for his support and to Jebby for giving us quality wickets each week.

Peter Mitchell & Rob Bennett



Back: Dave Kachor, Garry Fuss, Mark Appleton, Jeff Hargraves, Ben Tate, Dan Noble

Front: Adam Beach, Sam Robson, Rob Bennett ©, Jim Robson, Iain Beach

MATCH SUMMARIES

5th Grade 2003/2004

	Venue	LO 1st Inns of:	Score	Ov.	1st Inns of:	Score	Ov.
1	David Phillips	* Parramatta	7/185	50	Uni.of NSW	2/186	45
	South	Cowan, Simon. J.	2/24	10	Mitchell, Peter.B.	66*	
		Robson, Samuel. D.	2/27	10	Castle, Craig.L.	59*	
	Result:	07-Won on first innings	(6 points)				
2	Balmoral Oval	Uni.of NSW	166	71	Mosman	7/259	55
		Robson, James. G.	73		Cowan, Simon. J.	3/35	13
		Spears, Simon.R.	22		Noble, Daniel. J.	2/64	12
	Result:	10-Loss on first innings	(0 points)				
3	Tunks Park	North Sydney	9/245 d.	81	Uni.of NSW	182	71.5
		Stark,Robert.W.	5/59	23	Mitchell, Peter. B.	51	-101
		Noble, Daniel. J.	3/42	13	Azhar, Ashlee.B.	46	-60
					Jameson, Christopher. W.	41	-89
	Result:	10-Loss on first innings	(0 points)				
4	Somerville Park	Uni.of NSW	9/252 d.	88	Northern Districts	8/216	84
		Robson, James. G.	89*		Robson, James. G.	3/52	20
		Kader,Nirjon	47		Noble, Daniel. J.	2/30	12
		Maroulis,Jim	37				
		Smith, Mitchell.D.M.	32				

	Result:	09-Draw (0 points)					
5	Rance Oval *	Penrith	9/199	50	Uni.of NSW	168	43.3
		Robson, Samuel. D.	3/33	10	Maroulis,Jim	89*	
		Kachor, David.M.	2/48	10	Beach, Iain. A.	16	
	Result:	10-Loss on first innings (0			,		
6	David Phillips	St.George	188	49.1	Uni.of NSW	2/72	27
	South	Robson, James. G.	3/19	8.1	Spears, Simon.R.	35*	
		Kachor, David.M.	2/26	9	Kader, Nirjon	32*	
		(No Play Day Two Due T	o Rain)		,		
	Result:	09-No Result (0 points)					
7	David Phillips	Eastern Suburbs	152	72.4	Uni.of NSW	4/196	73
	South	Kachor, David.M.	4/64	22	Hood, Timothy. A.L.	121*	
					Robson, Samuel. D.	52*	
	Result:	07-Won on first innings (6 points)				
8	Punchbowl Oval	Bankstown	243	76.5	Uni.of NSW	146	59.1
		Fuss,Gary	4/55	21.5	Mitchell, Peter. B.	39	
		Matthews, Nolan. G.P.	3/84	18	Clark,Benjamin	38	
		Lucas, Mark.S.	2/10	7			
	Result:	10-Loss on first innings (0) points)				
9	Whalan 2 *	Blacktown	158	45.3	Uni.of NSW	9/161	49.2
		Fuss,Gary	3/17	7.3	Kader, Nirjon	26	
		Castle, Craig. L.	2/15	7	Fuss,Gary	25*	
		Kachor, David.M.	2/19	9			
		Beach, Iain. A.	2/34	9			
	Result:	07-Won on first innings (6 points)				
10	Tonkin Oval	Sutherland	7/332 d.	69	Uni.of NSW	209	67.1
		Spears, Simon.R.	2/45	7	Fuss,Gary	76*	
		Kachor, David.M.	2/73	14	Beach, Iain. A.	34	
		Fuss,Gary	2/78	19	Kachor, David.M.	30	
	Result:	10-Loss on first innings (0	_				
11	David Phillips	Uni.of NSW	3/298 d.	75.5	UTS-Balmain	9/153	65
	South	Azhar, Ashlee. B.	200		Appleton.Mark.S.	4/36	12
		Robson, Samuel. D.	53*		Robson, Samuel. D.	2/15	9
	Result:	09-Draw (0 points)					
12	_	Campbelltown-Camden			Uni.of NSW	9/104	50
	South	Appleton.Mark.S.	3/25	9.2	Robson, Samuel. D.	39*	
		Noble, Daniel. J.	2/34	9			
		Robson, Samuel. D.	2/40	10			
	Result:	10-Loss on first innings (0	-	00	***	0400	0.4
13	David Phillips	Uni.of NSW	8/305 d.	80	Western Suburbs	9/190	84
	South	Hargrave, Jeffrey.M.	73		Robson, Samuel. D.	5/34	20
		Bennett, Robert. J.	69		Fuss, Gary	2/37	19
		Beach, Adam.M.	67				
	Danill.	Robson, James. G.	52*				
11	Result:	09-Draw (0 points) Randwick-Petersham	160	70.2	Uni.of NSW	90	EO 4
14	Kensington Oval		168 8/58			89	50.4
	Pogult:	Stephen, Darren. J.	8/58	∠9.∠	Robson, James. G.	33	
15	Result: David Phillips	10-Loss on first innings ((Hawkesbury	97	38 /	Uni.of NSW	87	36.2
15	South	· · · · · · · · · · · · · · · · · · ·				23	30.4
	Journ	Appleton.Mark.S. Robson,Samuel.D.	6/10 2/18	12.4 7	Robson, James. G.	20	
	Result:	10-Loss on first innings (,	nobson, james.G.	20	
	icouit.	10 2000 on mot minings (Ponits				

BATTING 5th Grade 2003/2004

Overs Faced: 887.5

Runs Scored For:	2621
Wickets Lost:	116
Average / Wicket:	22.60
Balls / Wicket:	45.92
Runs / Over:	2.95

8/305 dec. vs Western Suburbs (Rd13) 87 vs Hawkesbury (Rd15) Highest Score For:

Lowest Score For:

Lowest	: Score For:	87 vs Hawkesbury (Rd15)													
ID	Name	Mts	Inn	No	HS	*	Runs	Avge	Ct	St	RD	RI	50	100	Pts
1539	Fuss,Gary	5	4	2	76	*	105	52.50	3		-	1	1	-	525
822	Robson, James. G.	12	8	2	89	*	278	46.33	3		-	1	3	-	753
1631	Azhar, Ashlee. B.	6	6	-	200		266	44.33	1		-	-	-	1	496
1610	Robson, Samuel. D.	12	10	3	53	*	220	31.43	5		-	-	2	-	940
1621	Noble, Daniel. J.	10	7	6	12	*	30	30.00	7		-	-	-	-	445
663	Mitchell, Peter.B.	9	8	1	66	*	199	28.43	7*	4*	-	3*	2	-	604
1618	Kader, Nirjon	8	8	1	47		184	26.29	1		-	-	-	-	224
1555	Hood, Timothy. A.L.	7	7	1	121	*	139	23.17	-		-	-	-	1	259
1482	Beach, Adam.M.	4	4	-	67		89	22.25	2		-	-	1	-	154
1213	Bennett, Robert. J.	4	4	-	69		78	19.50	2		-	-	1	-	228
1213	Bennett,Robert.J.								2*	1*	-	-			
1592	Appleton.Mark.S.	6	4	-	23		63	15.75	-		-	1	-	-	598
1616	Castle, Craig. L.	7	7	1	59	*	84	14.00	3		-	1	1	-	329
1624	Spears,Simon.R.	12	9	1	35	*	78	9.75	3		-	1	-	-	278
1626	Tate,Benjamin.D.	5	4	-	12		37	9.25	6*	2*	-	-	-	-	247
1577	Beach, Iain. A.	13	11	1	34		90	9.00	3		-	1	-	-	240
1362	Kachor, David.M.	11	8	-	30		43	5.38	5		-	-	-	-	473
1627	Winder, Adam	8	5	-	22		22	4.40	2		-	-	-	-	92
	Also Batted:														
1545	Maroulis,Jim	3	3	1	89	*	143	71.50	-		-	-	1	-	238
1533	Hargrave, Jeffrey. M.	2	2	-	73		82	41.00	1		-	-	1	-	127
476	Jameson, Christopher. W.	1	1	-	41		41	41.00	-		-	-	-	-	41
1642	Clark,Benjamin.G.	1	1	-	38		38	38.00	-		-	-	-	-	38
1587	Smith, Mitchell.D.M.	3	3	-	32		40	13.33	1		-	-	-	-	100
910	Stephen, Darren. J.	1	1	-	10		10	10.00	2		-	-	-	-	360
1619	Matthews, Nolan. G.P.	4	3	1	11	*	16	8.00	2		-	-	-	-	181
1634	Weise, Matthew.S.	1	1	-	7		7	7.00	-		-	-	-	-	7
1534	Kulkarni, Mayur	2	2	-	5		7	3.50	-		-	-	-	-	7
1625	Stuart, Alexander. I.	1	1	-	2		2	2.00	-		-	-	-	-	12
1337	Lucas, Mark.S.	3	2	-	2		3	1.50	-		-	1	-	-	103
1617	Cowan, Simon. J.	2	1	-	0		0	0.00	1		-	-	-	-	155
1647	Jayanetti,Randy	1	1	-	0		0	0.00	-		-	-	-	-	0
908	Stark,Robert.W.	1	-	-	-		-	-	-		-	-	-	-	200
	Difference						-1								
	Extras						228								

^{*}denotes dismissal's taken as wicket keeper

BOWLING

5th Grade 2003/2004

Absent

Overs Bowled:	940.3
Runs Scored Against:	2961
Wickets Taken:	135
Average / Wicket:	21.93
Balls / Wicket:	41.80
Runs / Over:	3.15

7/332 dec. vs Sutherland (Rd10) Highest Score Against:

Lowest	Lowest Score Against:		wkes	bury	(Rd15)						
ID	Name	О	M	W	R	Avge	B/W	R/O	Be	st	5wi
1592	Appleton.Mark.S.	64	19	15	176	11.73	25.60	2.75	6 / 10	1	
1610	Robson, Samuel. D.	128	23	20	347	17.35	38.40	2.71	5 / 34	1	
1539	Fuss, Gary	83.2	23	12	219	18.25	41.67	2.63	4 / 55	-	
1621	Noble, Daniel. J.	80	12	12	286	23.83	40.00	3.58	3 / 42	-	
822	Robson, James. G.	150.1	41	13	325	25.00	69.31	2.16	3 / 19	-	
1362	Kachor, David. M.	121	26	13	386	29.69	55.85	3.19	4 / 64	-	
1577	Beach, Iain. A.	43	7	3	140	46.67	86.00	3.26	2 / 34	-	
1619	Matthews, Nolan. G.P.	40	3	4	190	47.50	60.00	4.75	3 / 84	-	
1624	Spears, Simon. R.	42.4	2	5	242	48.40	51.20	5.67	2 / 45	-	
	Also Bowled:										
910	Stephen, Darren. J.	29.2	8	8	58	7.25	22.00	1.98	8 / 58	1	
1617	Cowan, Simon. J.	23	5	5	59	11.80	27.60	2.57	3 / 35	-	
908	Stark,Robert.W.	23	4	5	59	11.80	27.60	2.57	5 / 59	1	
1545	Maroulis,Jim	18	5	3	40	13.33	36.00	2.22	2 / 27	-	
1337	Lucas, Mark.S.	28	8	4	68	17.00	42.00	2.43	2 / 10	-	
1616	Castle, Craig.L.	33	4	6	126	21.00	33.00	3.82	2 / 15	-	
1587	Smith, Mitchell.D.M.	28	7	2	85	42.50	84.00	3.04	1 / 32	-	
1631	Azhar, Ashlee. B.	6	-	0	40	-	-	6.67	0 / 16	-	
	Extras	•			115						

PARTNERSHIPS

5th Grade 2003/2004

Jui G	uuc .	_000	7 <u>2001</u>					
Wkt	Rd	In	Opp.	Bat 1	Sc	Bat 2	Sc	P/S
1st	13	1	Western Suburbs	Beach, Adam.M.	67	Bennett,Robert.J.	69	134
1st	3	1	North Sydney	Azhar, Ashlee. B.	46	Jameson, Christopher. W.	41	86
1st	4	1	Northern Districts	Kader, Nirjon	47	Maroulis,Jim	37	85
1st	11	1	UTS-Balmain	Azhar, Ashlee. B.	200	Kader, Nirjon	29	57
2nd	9	1	Blacktown	Hood, Timothy. A.L.	9	Kader, Nirjon	9	34
3rd	11	1	UTS-Balmain	Azhar, Ashlee. B.	200	Robson, Samuel. D.	53*	220
3rd	1	1	Parramatta	Castle, Craig. L.	59*	Mitchell, Peter. B.	66*	121*
3rd	6	1	St.George	Kader, Nirjon	32*	Spears, Simon. R.	35*	71*
3rd	13	1	Western Suburbs	Hargrave, Jeffrey. M.	73	Robson, Samuel. D.	19	57
4th	3	1	North Sydney	Mitchell,Peter.B.	51	Robson, Samuel. D.	20	61
5th	7	1	Eastern Suburbs	Hood, Timothy. A.L.	121*	Robson, Samuel. D.	52*	178*
5th	13	1	Western Suburbs	Hargrave,Jeffrey.M.	73	Robson, James. G.	52*	56
6th	2	1	Mosman	Robson, James. G.	73	Robson, Samuel. D.	19	56
7th	15	1	Hawkesbury	Robson, James. G.	20	Tate,Benjamin.D.	11	30
8th	2	1	Mosman	Robson, James. G.	73	Spears, Simon. R.	22	57
8th	10	1	Sutherland	Beach, Iain. A.	34	Kachor, David.M.	30	57
9th	5	1	Penrith	Beach, Iain. A.	16	Maroulis,Jim	89*	68
9th	4	1	Northern Districts	Robson, James. G.	89*	Smith, Mitchell.D.M.	32	67
9th	10	1	Sutherland	Fuss,Gary	76*	Kachor, David.M.	30	50
10th	10	1	Sutherland	Appleton.Mark.S.	21	Fuss,Gary	76*	63

Analysis By Wicket

Wkt	Inn	No	Runs	Avge
1st	15	-	471	31.40
2nd	15	-	159	10.60
3rd	15	2	517	39.77
4th	12	-	141	11.75
5th	12	1	351	31.91
6th	11	-	160	14.55

7th	11	-	153	13.91
8th	11	-	234	21.27
9th	10	-	217	21.70
10th	10	3	218	31.14

SIXTH GRADE REPORT

PAUL SEROV



Back: Tim Hood, Adam Winder, Andrew Jones, Mark Lucas, Simon Spears

Front: Matt Garland, Peter Harris, Paul Serov ©, Bob Kirby, Steve Hacilas

MATCH SUMMARIES

Metropolitan Cup (A) 2003/2004

Rd	Venue	LO	1st Inns of:	Score	Ov.	1st Inns of:	Score	Ov.
1	David Phillips	*	Uni.of NSW	8/185	50	UTS-Balmain	5/188	26.2
	North		Azhar, Ashlee.B.	45		Beach, Iain. A.	2/41	5
			Beach, Iain. A.	29*				
	Result:		10-Loss on first innings ((0 points)				
2	Village Green	*	UTS-Balmain(2)	9/257	50	Uni.of NSW	4/58	17.3
			Kirby, Robert. A.	3/43	10	Kirby, Robert. A.	27	
			Play Stopped Due to Rai	in		·		
	Result:		07-Won on first innings		points	s awarded due to UTS-E	Balmain(2)	
			withdrawal from compo		.1		` ,	
3	Alan Davidson		Uni.of NSW	7 5	27.5	South Sydney	4/169 d.	26.5
	Oval		Schroder, Daniel.S.	25		Kirby,Robert.A.	2/62	12
			(2nd Inns):	8/277	89	<i>y</i> ,		
			Weise, Matthew.S.	84				
			Schroder, Daniel.S.	67				
			Kirby,Robert.A.	44				
	Result:		10-Loss on first innings (
4	Turramurra Oval		vs Gordon - Won on For					
_	Result:		07-Won on first innings					
5	David Phillips	*	North Sydney	144	37.4	Uni.of NSW	1/146	31.2
	South		Serov, Paul	4/29	10	Shearing, Ian.R.	62*	U 1.1 <u>-</u>
			Whittock, Keiran	2/9	1.4	Stuart, Alexander.I.	37*	
			, , illustrations	_,,		Kirby, Robert. A.	28	
	Result:		07-Won on first innings	(6 points)		randy)raddertri.	20	
6	Jubilee Oval		Uni.of NSW	55	25.2	Randwick-	7/175	51
ŭ	J. 2.100 0 1 4.1					Petersham(Gold)	7,270	0.2
						Serov, Paul	2/33	11
						Lucas, Mark.S.	2/34	18
			(No Play Week Two Du	e To Rain)		Eucusylvium.s.	2,01	10
	Result:		10-Loss on first innings (
7	David Phillips		Sydney University	227	47 1	Uni.of NSW	118	48.1
•	North		Beach, Aaron. J.	4/55		Harris,Peter	25	10.1
	1101111		Hacikas, Steven	2/37	11	Trainis/Teter		
			Tucikus, otever	2,01		(2nd Inns):	5/148	52
						Stuart, Alexander.I.	56*	J_
						Tan, Jonathan. J. H.	41	
	Result:		10-Loss on first innings ((1) points)		rangonaman,,	11	
8	David Phillips		Uni.of NSW	45	33.2	Blacktown	1/201 d.	46
Ü	South		(2nd Inns):	131	60.1	Diacktown	1/201 4.	10
	South		Stuart, Alexander.I.	27	00.1			
			Kirby, Robert. A.	25				
	Result:		13-Outwright loss after		first ir	nings (() noints)		
9	David Phillips		Penrith	6/261 d.	70	Uni.of NSW	224	85
,	South		Lucas, Mark.S.	2/32	15	Weise, Matthew. S.	80	00
	South		Lucas, Mark.s.	2/32	10	Harris, Peter	33	
	Result:		10-Loss on first innings ((0 points)		1141115,1 etel	33	
10	Jubilee Oval	*	Eastern Suburbs	118	45	Uni.of NSW	9/74	35.5
10	Jubilee Oval		Maroulis, Jim	5/15	8	CHLOI NOV	<i>3</i> /7 -1	33.3
			Serov, Paul	2/33	9			
			(Lost On Run Rate)	2/33	J			
	Result:		10-Loss on first innings ((O points)				
			TO-LOSS OF THISLININGS (O DOMEST				
11		*			16 2	Ini of NEW	0/100	44.2
11	Jubilee Oval	*	Randwick- Petersham(Green)	129	46.2	Uni.of NSW	2/133	44.3

	1						
		Serov,Paul	3/21	10	Harris,Peter	67*	
		Maroulis,Jim	3/25	8	Beach, Adam. M.	22	
		Hacikas, Steven	2/11	7.2			
	Result:	07-Won on first innings (6	points)				
12	Ron Routley Oval	Uni.of NSW	256	71.2	UTS-Balmain	7/259	78
		Jones, Andrew.C.	59		Serov,Paul	2/51	15
		Weise, Matthew. S.	56				
		Harris,Peter	46				
	Result:	10-Loss on first innings (0	points)				
		0 1 0 1	440	20.0	Uni.of NSW	C/130 1	42
13	David Phillips	South Sydney	118	32.2	Unior NSW	6/120 d.	42
13	David Phillips South	Serov,Paul	5/43		Spears, Simon.R.	6/120 d. 42*	42
13	-	• •	_				42
13	-	Serov,Paul	5/43	12.2	Spears,Simon.R.	42*	42
13	-	Serov,Paul Kirby,Robert.A.	5/43 4/31	12.2 7	Spears,Simon.R.	42*	42
13	-	Serov,Paul Kirby,Robert.A. (2nd Inns):	5/43 4/31 7/204 2/23	12.2 7 68.2	Spears,Simon.R.	42*	42
	South	Serov,Paul Kirby,Robert.A. (2nd Inns): Hacikas,Steven	5/43 4/31 7/204 2/23 points)	12.2 7 68.2 12	Spears,Simon.R.	42*	42
	South Result:	Serov,Paul Kirby,Robert.A. (2nd Inns): Hacikas,Steven 07-Won on first innings (6	5/43 4/31 7/204 2/23 points)	12.2 7 68.2 12	Spears,Simon.R.	42*	42

BATTING

 Overs Faced:
 713.2

 Runs Scored For:
 2045

 Wickets Lost:
 113

 Average / Wicket:
 18.10

 Balls / Wicket:
 37.88

 Runs / Over:
 2.87

Highest Score For: 8/277 vs South Sydney (Rd 3 - 2nd Inns)

Lowest Score For: 45 vs Blacktown (Rd8)

Lowest	Score For:	45 vs Blacktown (Rd8)													
ID	Name	Mts	Inn	No	HS	*	Runs	Avge	Ct	St	RD	RI	50	100	Pts
1634	Weise, Matthew. S.	8	8	1	84		250	35.71	3		-	1	3	-	425
1434	Harris,Peter	9	10	1	67	*	209	23.22	4		-	-	1	-	384
1434	Harris,Peter								2*	-	-				
1625	Stuart, Alexander. I.	10	12	3	56	*	192	21.33	1		-	1	1	-	597
1625	Stuart, Alexander. I.								8*	4*	-	4*			
1630	Kirby,Robert.A.	12	14	-	44		250	17.86	2		-	-	-	-	735
486	Jones, Andrew.C.	6	7	-	59		117	16.71	1		-	-	1	-	182
1482	Beach, Adam.M.	4	4	-	28		59	14.75	2		-	-	-	-	109
1545	Maroulis,Jim	4	4	1	16		43	14.33	2		-	-	-	-	468
1545	Maroulis,Jim								1*	1*		3*			
1632	Hacikas, Steven	9	6	3	17	*	36	12.00	3		-	1	-	-	296
1598	Beach, Aaron. J.	6	8	1	22		67	9.57	2		-	-	-	-	267
1427	Serov,Paul	12	12	2	16	*	90	9.00	8		-	-	-	-	875
1641	Garland, Matthew	5	4	2	9	*	15	7.50	2		-	-	-	-	95
1636	Demitriou, James. J.	5	7	-	22		51	7.29	-		-	-	-	-	61
1337	Lucas,Mark.S.	10	6	2	7		14	3.50	1		1	-	-	-	274
1614	Allcock,Peter.M.	6	5	1	7	*	14	3.50	1		-	-	-	-	84
1639	Whittock, Keiran	4	5	2	2	*	3	1.00	-		-	-	-	-	73
	Also Batted:														
1623	Shearing, Ian.R.	2	2	1	62	*	65	65.00	1		-	1	1	-	150
1638	Schroder, Daniel. S.	1	2	-	67		92	46.00	-		-	-	1	-	117
1631	Azhar, Ashlee.B.	1	1	-	45		45	45.00	1		-	-	-	-	65
1640	Tan, Jonathan. J.H.	2	2	-	41		58	29.00	-		-	-	-	-	68

1577	Beach, Iain. A.	3	3	1	29	*	43	21.50	-	-	1	-	-	113
1555	Hood, Timothy. A.L.	2	2	-	20		38	19.00	-	-	-	-	-	48
595	Mann,David.L.	2	2	1	4		5	5.00	-	-	1	-	-	35
1627	Winder, Adam	3	2	-	5		8	4.00	2	-	1	-	-	78
1637	Lawrence, Mitchell. J.	1	2	-	4		7	3.50	-	_	-	-	-	7
1621	Noble, Daniel. J.	2	2	-	4		6	3.00	1	_	1	-	-	56
1643	Serov,Mark	1	1	-	2		2	2.00	-	-	-	-	-	2
1620	McManus,Liam.K.	1	1	-	1		1	1.00	-	-	-	-	-	1
1624	Spears, Simon.R.	1	1	1	42	*	42	-	-	_	-	-	-	72
	Difference						2				-1			
	Extras						221							
	4.1		4											

Absent

BOWLING

Metropolitan Cup (A) 2003/2004

 Overs Bowled:
 625

 Runs Scored Against:
 2450

 Wickets Taken:
 96

 Average / Wicket:
 25.52

 Balls / Wicket:
 39.06

 Runs / Over:
 3.92

Highest Score Against: 6/261 vs Penrith (Rd6)

Lowest Score Against: 118 vs Eastern Suburbs (Rd10) & vs South Sydney (Rd13)

ID	Name	О	M	W	R	Avge	B/W	R/O	Be	st	5wi
1427	Serov,Paul	120.2	21	21	429	20.43	34.38	3.57	5 / 43	1	
1337	Lucas, Mark.S.	93.5	26	10	249	24.90	56.30	2.65	2 / 32	-	
1630	Kirby, Robert. A.	123	14	17	437	25.71	43.41	3.55	4 / 31	-	
1632	Hacikas, Steven	58.4	11	8	214	26.75	44.00	3.65	2 / 11	-	
1598	Beach, Aaron. J.	53.1	4	5	203	40.60	63.80	3.82	4 / 55	-	
	Also Bowled:										
1545	Maroulis,Jim	27	3	9	74	8.22	18.00	2.74	5 / 15	1	
1624	Spears, Simon.R.	3.2	-	1	17	17.00	20.00	5.10	1 / 17	-	
1639	Whittock, Keiran	14.4	-	3	81	27.00	29.33	5.52	2/9	-	
1577	Beach, Iain. A.	13	-	3	96	32.00	26.00	7.38	2 / 41	-	
1623	Shearing, Ian.R.	8	1	1	44	44.00	48.00	5.50	1 / 30	-	
1614	Allcock,Peter.M.	22	3	2	89	44.50	66.00	4.05	1 / 31	-	
1634	Weise, Matthew.S.	12	-	1	47	47.00	72.00	3.92	1 / 27	-	
1621	Noble, Daniel. J.	16	1	1	53	53.00	96.00	3.31	1 / 18	-	
595	Mann,David.L.	15	-	1	79	79.00	90.00	5.27	1 / 33	-	
1641	Garland, Matthew	28	5	1	93	93.00	168.00	3.32	1 / 18	-	
1482	Beach, Adam.M.	5	-	0	23	-	-	4.60	0 / 23	-	
1627	Winder, Adam	5	-	0	26	-	-	5.20	0 / 26	-	
1638	Schroder, Daniel. S.	7	-	0	46	-	-	6.57	0 / 46	-	
	Difference				-1						
	Extras				151						
	Absent			4							

PARTNERSHIPS

Metropolitan Cup (A) 2003/2004

		·						
Wkt	Rd	In	Opp.	Bat 1	Sc	Bat 2	Sc	P/S
1st	11	1	Randwick-	Harris,Peter	67*	Jones, Andrew. C.	16	64
			Petersham(Green)					
1st	5	1	North Sydney	Kirby, Robert. A.	28	Stuart, Alexander. I.	37*	61
1st	12	1	UTS-Balmain	Harris,Peter	46	Jones, Andrew. C.	59	59

^{*}denotes dismissal's taken as wicket keeper

2nd	5	1	North Sydney	Shearing, Ian.R.	62*	Stuart, Alexander. I.	37*	85*
2nd	1	1	UTS-Balmain	Azhar, Ashlee. B.	45	Kirby, Robert. A.	26	76
2nd	9	1	Penrith	Harris,Peter	33	Jones, Andrew. C.	15	55
3rd	12	1	UTS-Balmain	Jones, Andrew. C.	59	Weise, Matthew.S.	56	70
3rd	7	2	Sydney University	Stuart, Alexander. I.	56*	Tan, Jonathan. J.H.	41	63
4th	3	2	South Sydney	Schroder, Daniel. S.	67	Weise, Matthew. S.	83	102
5th	9	1	Penrith	Beach, Adam.M.	28	Weise, Matthew.S.	80	53
6th	9	1	Penrith	Demitriou, James. J.	12	Weise, Matthew.S.	80	44
7th	9	1	Penrith	Beach, Aaron. J.	14	Weise, Matthew. S.	80	30
8th	9	1	Penrith	Serov,Paul	9	Weise, Matthew. S.	80	21
9th	1	1	UTS-Balmain	Beach, Iain. A.	29*	Hacikas, Steven	17*	36*
10th	12	1	UTS-Balmain	Hacikas, Steven	3*	Lucas, Mark.S.	7	11

Analysis By Wicket

Wkt	Inn	No	Runs	Avge
1st	15	-	416	27.73
2nd	15	1	406	29.00
3rd	14	1	255	19.62
4th	13	-	268	20.62
5th	13	1	230	19.67
6th	12	1	117	10.64
7th	11	1	136	13.60
8th	10	-	76	7.60
9th	10	2	99	12.38
10th	8	1	42	6.00

POIDEVIN GRAY SHIELD REPORT

I believe that in most cases you make your own luck. But then there's the uncontrollables. Those times in a game where an opposing player does something brilliant, an umpire's call goes the other way, or the ball shoots along the ground and knocks you over. All you can do in those situations is put them behind you, and continue to work on your game, improve the areas that you need to improve in, and wait for it to turn around.

Unfortunately for the PG's side in the last 2 years, it hasn't turned around. A bloke like Mitch O'Connor, who has the ability to destroy any 1st grade attack in the comp, scored 99 runs at 19.80 in 5 games. It's easy to speculate that Mitch may not have placed a great deal of emphasis on his PG's innings. But in saying that, I saw every one of Mitch's innings, and he played no differently to how he would play on a Saturday.

His season typified the season that we had as a team.

At 1-100 chasing 200 against Manly, we were bowled out for 196 on the last ball of the innings.

Defending 160 against Parramatta, we had them 8-70 then the rain came. The quicks couldn't stand up, the spinners couldn't hold the ball, and their number 10 played a brilliant innings to get them home.

Against Campbelltown, an awesome chanceless innings from Jarrad Burke had them at one stage on 200 after about 30 overs. But after dismissing him, we restricted them to 269. We got off to a flyer to be 1-100 off about 16 overs, but finished about 90 runs short, all for 184 in the 41^{st} .

Sydney Uni was similar, bowled out for 233 in 43 overs chasing 250 odd and Fairfield bowled out for 160 in the 45th chasing 208.

But from those losses emerged some good performances, and some encouraging signs for the uni in years to come.

Jimmy Day was consistent all year with bat and ball, and developed quickly into a senior player after coming to the club late last season. His contributions with the bat against Fairfield and Parramatta were both times when we were in trouble and he was really needed by the side. His bowling was the most consistent of all the bowlers used this year, and I could always rely on Jimmy to bowl to the fields that we set. When he develops the confidence in 1st grade that he shows in PG's, Jimmy will be a regular contributor to 1st grades success in years to come.

Even though Mitch O'Connor didn't have the season he wanted to, his assistance with leading the side was second to none, and he will do a more than competent job leading the side next year. Mitch's bowling this year was as reliable to call on as Jimmy's. I regularly used Mitch to close out our innings, and the fact that as a leg spinner his economy rate was about $5\,^{1}\!/_{2}$, shows what a great job he did. His bowling got more consistent throughout the season, culminating in him finally showing his potential in the final 1^{st} grade game of the year taking 3 for.

Robbie Dooley's emergence from an outsider to an odds on choice for opening the bowling was one of the highlights for me for the season. Hooley's another one that has the ability to develop into a regular 1st grader and after that its up to him. Raw pace is something you can't be taught and Hooley's got it. His work with the best fast bowling coach in the country has got him now putting the ball where he wants 5 out of 6 times an over, and the more exposure he has to better players the better that figure will get. If Hooley can back himself, the sky is the limit.

Our horizontal striped jacket wearing friend didn't seem to place a huge emphasis on being 100% ready to play on a Sunday morning. But even with his laid back, "go away Suey" attitude, Alf was the

first spinner I threw the ball to if he'd turned up. Congratulations Alf on graduating with honours from PG's.

Roger Smith's keeping was pretty good for us all season. He took some great catches and rarely dropped any or missed any stumpings. He was elevated to the opening batting position half way through the season, and did a good job without getting a big score.

Dave Ross didn't get many opportunities but all his contributions were high quality. The highlight was his spell against Campbelltown, slowing them right down after being a late replacement for Alf. Dave always showed plenty of commitment in the field, and was a great bloke to have around the side.

Alex Braid's innings in the last game showed that he's got the goods to eventually play first grade. He didn't get many chances this year but hopefully next year he'll have less interruptions and be able to secure a spot in the PG's top 6 for the whole season.

Ian Foster had a pretty quiet year this season in PG's despite scoring 200 odd in a grade game. Fossy is another who always gave his all in the field, and he was always there to offer me a few good ideas throughout the season

One of the problems with having 4 all rounders in our side was that blokes like Chilli, Bullwinkle, Benny Clark, Jordan Roche, Mitch Smith, Craig Castle, Simon Spears and Ben Tate, had very limited opportunity to perform in PG's this year. These blokes often found themselves playing and not batting or bowling. Actually they always batted. Thanks boys for your contributions throughout the year

A big thanks to Rae for scoring for us when she could, and to Mustard when she couldn't. Suey and Crewers did a fantastic job managing the side. Suey doing the dirty work during the week, and Crewers on game day doing whatever had to be done. It meant that I could tear my hair out with what was happening on the field rather than worrying about team sheets, balls, ringing the scores through, getting someone to do the canteen etc!!

Thanks to all who were a part of the PG's side, players, managers, scorers, selectors and the parents that also came to support. It was a pleasure to be involved with you all. For those boys staying on, good luck next year, I'll drop in on a Sunday morning on my way home from the Palace to see how you're going......

Dan Christian



MATCH SUMMARIES

Poidevin-Grav Shield 2003/2004

Rd	Venue		1st Inns of:	Score	Ov.	1st Inns of:	Score	Ov.
1	Manly Oval	*	Manly Warringah	199	40.5	Uni.of NSW	196	50
			O'Connor, Mitchell. W.	5/50	10	Christian, Daniel. T.	66	-68
			Dooley, Robert. A.	3/41	6.5	O'Connor, Mitchell. W.	37	-48
			Day, James. R.F.	2/34	10			
	Result:		10-Loss on first innings (0	points)				
2	Old Kings Oval	*	Uni.of NSW	159	45	Parramatta	8/160	37.3
			Day, James. R.F.	31	-40	Christian, Daniel. T.	3/34	10
			Smith,Roger.T.	29	-64	Langdon, Andrew.P.	3/36	10
	Result:		10-Loss on first innings (0	points)				
3	Village Green	*	vs Blacktown - No Play D	ue To Ra	in			
	Result:		09-No Result (0 points)					
4	Rosedale Oval	*	Fairfield-Lilverpool	8/208	50	Uni.of NSW	149	44
			O'Connor, Mitchell. W.	2/46	9	Christian, Daniel. T.	64	-85
			Langdon, Andrew.P.	1/17	10	Day, James. R.F.	44*	-57
	Result:		10-Loss on first innings (0	points)				
5	Village Green	*	Campbelltown-Camden	269	46.5	Uni.of NSW	184	41
			Christian, Daniel. T.	3/33	6.5	Christian, Daniel. T.	82	-75
			Dooley, Robert. A.	2/40	8			
			Ross, David.W.	2/46	10			
	Result:		10-Loss on first innings (0)	points)				
6	Village Green	*	Sydney University	8/257	50	Uni.of NSW	233	43.1
			Christian, Daniel. T.	3/57	10	Braid, Alexander. R.	72	-100
						Azhar, Ashlee.B.	47	-46
						O'Connor, Mitchell.W.	29	-30
	Result:		10-Loss on first innings (0)	points)				

BATTING

Poidevin-Gray Shield 2003/2004

 Overs Faced:
 223.1

 Runs Scored For:
 921

 Wickets Lost:
 50

 Average / Wicket:
 18.42

 Balls / Wicket:
 26.78

 Runs / Over:
 4.13

Highest Score For: 233 vs Sydney University (Rd6) Lowest Score For: 149 vs Fairfield-Liverpool (Rd4)

Lowest	. Score i oi.	117 101	uii iic.	iu Li	verpo	01	(1141)									
ID	Name	Mts	Inn	No	HS	*	Runs	Avge	Ct	St	RD	RI	50	100	S/R	Pts**
1330	Christian, Daniel. T.	5	5	-	82		234	46.80	2		-	1	3	-	90.70	634
1613	Day, James. R.F.	5	5	1	44	*	114	28.50	2		1	-	-	-	68.26	234
1484	Braid, Alexander. R.	4	4	-	72		95	23.75	-		-	2	1	-	58.64	180
1484	Braid, Alexander. R.								2*	-						
1584	O'Connor, Mitchell.W.	5	5	-	37		99	19.80	1		-	2	-	-	79.84	399
1541	Smith,Roger.T.	4	4	-	29		51	12.75	9*	1*	-	1*	-	-	51.52	336
1336	Langdon, Andrew.P.	3	3	1	16	*	21	10.50	2		-	-	-	-	55.26	166
1426	Foster, Ian. C.	5	5	-	15		41	8.20	-		-	-	-	-	42.27	41
1491	Dooley, Robert. A.	5	5	-	13		27	5.40	1		-	-	-	-	32.93	212
1534	Kulkarni,Mayur	3	3	-	6		16	5.33	1		-	1	-	-	25.81	46
1362	Kachor, David. M.	4	4	2	7		8	4.00	1		-	-	-	-	24.24	48
	Also Batted:															
1631	Azhar, Ashlee.B.	2	2	-	47		47	23.50	-		-	-	-	-	87.04	67
1587	Smith, Mitchell.D.M.	2	2	-	19		31	15.50	-		-	1	-	-	58.49	41
1513	Ross, David. W.	1	1	-	12		12	12.00	1		1	-	-	-	75.00	92
1642	Clark,Benjamin.G.	2	2	-	10		14	7.00	-		-	-	-	-	73.68	34
1622	Roche, Jordan. M.	2	2	-	11		14	7.00	-		-	-	-	-	35.00	14
1616	Castle, Craig. L.	1	1	-	7		7	7.00	1		-	-	-	-	38.89	27
1624	Spears, Simon.R.	1	1	-	1		1	1.00	-		-	-	-	-	7.69	1
1626	Tate,Benjamin.D.	1	1	1	6	*	6	-	-		1	-	-	-	37.50	26
	Extras						83									

^{*}denotes dismissal's taken as wicket-keeper

BOWLING

PARTNERSHIPS


Poidevin-Gray Shield 2003/2004

Wkt	Rd	I Opp.	Bat 1	Sc	Bat 2	Sc	P/S
1st	PG5	1 Campbelltown-Camden	Christian, Daniel. T.	82	Smith,Roger.T.	8	61
2nd	PG1	1 Manly Warringah	Christian, Daniel. T.	66	O'Connor, Mitchell.W.	37	83
3rd	PG6	1 Sydney University	Braid, Alexander. R.	72	O'Connor, Mitchell. W.	29	52
4th	PG6	1 Sydney University	Braid, Alexander. R.	72	Day, James. R.F.	18	39
5th	PG2	1 Parramatta	Braid, Alexander.R.	14	Day, James. R.F.	31	41
6th	PG6	1 Sydney University	Braid, Alexander.R.	72	Clark,Benjamin.G.	10	17
7th	PG2	1 Parramatta	Dooley, Robert. A.	13	Smith,Roger.T.	29	36
8th	PG6	1 Sydney University	Azhar, Ashlee. B.	47	Braid, Alexander. R.	72	66
9th	PG2	1 Parramatta	Smith, Mitchell.D.M.	12	Smith,Roger.T.	29	12
10th	PG1	1 Manly Warringah	Langdon, Andrew.P.	16*	Smith, Mitchell.D.M.	19	38

^{**} Poidevin-Gray Shield points do not contribute to overall Club Player of the Year Points

Analysis By Wicket

Wkt	Inn	No	Runs	Avge
1st	5	-	120	24.00
2nd	5	-	154	30.80
3rd	5	-	147	29.40
4th	5	-	102	20.40
5th	5	-	94	18.80
6th	5	-	55	11.00
7th	5	-	57	11.40
8th	5	-	94	18.80
9th	5	-	36	7.20
10th	5	-	62	12.40



A.W.GREEN SHIELD REPORT

MATCH SUMMARIES

A.W.Green Shield 2003/2004

	Venue		1st Inns of:	Score	Ov.	1st Inns of:	Score	Ov.
1	Village Green	*	Uni.of NSW	9/176	60	Manly Warringah	3/177	39.1
			Jayanetti,Randy	32		Jayanetti,Randy	1/19	5
			Pratt,Damien	31				
			Shearing, Ian.R.	28				
	Result:		10-Loss on first innings (0	points)				
2	Village Green	*	Fairfield-Lilverpool	8/310	60	Uni.of NSW	9/171	60
			Spears, Simon. R.	2/25	6	Bertelle,Paul	36	
			Jayanetti,Randy	2/46	9	Robson, Samuel. D.	32	
						Winder, Adam	32	
	Result:		10-Loss on first innings (0	points)				
3	St.Pauls College	*	Uni.of NSW	163	53.1	Sydney University	162	43
			Winder, Adam	41		Matthews, Nolan. G.P.	4/21	9
			Spears, Simon.R.	38		Pratt,Damien	3/9	7
			Harold,Marc	23		Standing, Jack	2/22	6
	Result:		07-Won on first innings (6	points)				
4	Old Kings Oval	*	Parramatta	9/227	60	Uni.of NSW	160	53.4
			Matthews, Nolan. G.P.	4/46	12	Spears, Simon. R.	70	
			Jayanetti,Randy	3/47	10	Robson, Samuel. D.	19	
	Result:		10-Loss on first innings (0	points)				
5	Raby 1	*	Uni.of NSW	9/200	60	Campbelltown-Camden	8/201	54.2
			Jayanetti,Randy	84	-80	Shearing, Ian. R.	3/48	11
			Winder, Adam	56	-118	Geraghty,Jake	2/25	7
	Result:		10-Loss on first innings (0	points)				
6	Village Green	*	Uni.of NSW	88	35.4	Blacktown	7/90	22.3
			Spears, Simon.R.	30	-63	Standing, Jack	2/9	4
						Shearing, Ian.R.	2/23	6
	Result:		10-Loss on first innings (0	points)				
7	Chatswood Oval	*	Gordon	281	59.3	Uni.of NSW	135	53.1
			Matthews, Nolan. G.P.	3/50	10	Spears, Simon. R.	28	
			Bertelle,Paul	2/28	7.3	Harold,Marc	24	
			Robson, Samuel. D.	2/42	12			
	Result:		10-Loss on first innings (0	points)				

BATTING

A.W.Green Shield 2003/2004

Overs Faced:	375.4
Runs Scored For:	1093
Wickets Lost:	67
Average / Wicket:	16.31
Balls / Wicket:	33.64
Runs / Over:	2.91
III.l C E	0/200

Highest Score For: 9/200 vs Campbelltown-Camden (Rd5)

Lowest Score For: 88 vs Blacktown (Rd6)

ID	Name	Mts	Inn	No	HS ,	Runs	Avge	Ct	St	RD	RI	50	100	Pts**
1624	Spears,Simon.R.	7	7	-	70	173	24.71	1		-	1	1	-	318
1627	Winder, Adam	7	7	-	56	167	23.86	6		-	-	1	-	322
1647	Jayanetti,Randy	7	7	-	84	166	23.71	2		-	-	1	-	386
1644	Bertelle,Paul	6	5	1	36	76	19.00	3		-	-	-	-	226
1649	Pratt,Damien	7	7	2	31	82	16.40	2		-	1	-	-	267
1646	Harold,Marc	7	6	1	24	76	15.20	7*	4*	-	1*	-	-	441

1619	Matthews, Nolan. G.P.	7	7	2	24	*	60	12.00	2		_	_	_	_	515
1650	Standing, Jack	6	3	2	12		12	12.00	_		_	_	_	_	102
1610	Robson, Samuel. D.	7	7	-	32		80	11.43	4		-	-	-	-	290
1623	Shearing, Ian. R.	7	6	1	28		30	6.00	2		-	-	-	-	225
1648	Myers,Robert	5	5	_	18		30	6.00	2		_	1	_	_	110
1648	Myers,Robert								_	1*	_	-			
1645	Geraghty, Jake	5	5	1	7	*	20	5.00	3		_	-	_	-	130
1652	Krigstein, Micheal	4	4	_	5		6	1.50	2		_	-	_	-	46
1651	Hilder, Matthew	2	1	-	0		0	0.00	_		-	-	-	-	40
	Difference						6								
	Extras						109								

^{*}denotes dismissal's taken as wicket-keeper

BOWLING

A.W.Green Shield 2003/2004

 Overs Bowled:
 338.3

 Runs Scored Against:
 1448

 Wickets Taken:
 55

 Average / Wicket:
 26.33

 Balls / Wicket:
 36.93

 Runs / Over:
 4.28

Highest Score Against: 8/310 vs Fairfield-Liverpool (Rd2) Lowest Score Against: 162 vs Sydney University (Rd3)

			J J	-) (,				
ID	Name	О	M	W	R	Avge	B/W	R/O	Best	5wi
1619	Matthews, Nolan. G.P.	49.2	13	14	233	16.64	21.14	4.72	4 / 21	-
1647	Jayanetti,Randy	29	1	6	142	23.67	29.00	4.90	3 / 47	-
1623	Shearing, Ian.R.	42	9	6	145	24.17	42.00	3.45	3 / 48	-
1650	Standing, Jack	35	7	4	106	26.50	52.50	3.03	2 / 9	-
1649	Pratt,Damien	41	1	5	163	32.60	49.20	3.98	3 / 9	-
1610	Robson,Samuel.D.	61.1	9	6	224	37.33	61.17	3.66	2 / 42	-
1624	Spears,Simon.R.	31.3	2	4	152	38.00	47.25	4.83	2 / 25	-
	Also Bowled:									
1644	Bertelle,Paul	19.3	2	4	73	18.25	29.25	3.74	2 / 28	-
1651	Hilder, Matthew	11	1	2	43	21.50	33.00	3.91	1 / 14	-
1645	Geraghty, Jake	19	1	2	89	44.50	57.00	4.68	2 / 25	-
	Difference				7					
	Extras				71					

PARTNERSHIPS

A.W.Green Shield 2003/2004

Wkt	Rd	I Opp.	Bat 1	Sc	Bat 2	Sc	P/S
1st	GS7	1 Gordon	Bertelle,Paul	19	Harold,Marc	24	43
2nd	GS2	1 Fairfield-Lilverpool	Bertelle,Paul	36	Robson, Samuel. D.	32	44
3rd	GS1	1 Manly Warringah	Pratt,Damien	31	Winder, Adam	5	13
3rd	GS2	1 Fairfield-Lilverpool	Jayanetti,Randy	9	Robson, Samuel. D.	32	13
4th	GS1	1 Manly Warringah	Jayanetti,Randy	32	Pratt,Damien	31	45
5th	GS5	1 Campbelltown-Camden	Jayanetti,Randy	84	Winder, Adam	56	123
5th	GS4	1 Parramatta	Spears, Simon. R.	70	Winder, Adam	17	57
6th	GS3	1 Sydney University	Harold,Marc	23	Winder, Adam	41	60
7th	GS3	1 Sydney University	Harold,Marc	23	Myers,Robert	4	7
7th	GS5	1 Campbelltown-Camden	Pratt,Damien	1	Winder, Adam	56	7
8th	GS5	1 Campbelltown-Camden	Matthews, Nolan. G.P.	15*	Winder, Adam	56	34

^{**} A.W.Green Shield points do not contribute to overall Club Player of the Year Points

9th	GS2 1 Fairfield-Lilverpool	Matthews, Nolan. G.P.	24* Winder, Adam	32	51
10th	GS1 1 Manly Warringah	Bertelle,Paul	11* Harold,Marc	13*	28*

Analysis By Wicket

Wkt	Inn	No	Runs	Avge
1st	7	-	129	18.43
2nd	7	-	122	17.43
3rd	7	-	39	5.57
4th	7	-	160	22.86
5th	7	-	272	38.86
6th	7	-	96	13.71
7th	7	-	18	2.57
8th	7	-	82	11.71
9th	7	-	97	13.86
10th	7	3	78	19.50

Australian University Championships

Tournament hosts UNSW went through undefeated to take gold and become National Intervarsity

Champions at the 2003 Australian University Games held in December last year.



The new-look squad was a blend of experienced UNSW players along with seven newcomers, with representatives from UNSW, Randwick-Petersham, UTS-Balmain, and the Easts Cricket Clubs.

UNSW breezed through the three preliminary rounds with successive wins over Macquarie University, The University of South Australia, and The University of New England. Macquarie University were crushed by nine wickets as UNSW chased down a mediocre total of 179 (Chris Thomas 4/22, Jimmy Byrne 3/44) in 35 overs (John Maccallum 86*, Sohail Mohideen 56*). On day two UNSW shuffled the batting order but still managed to chase down the USA total of 152 in 25 overs (Michael Watson 43, Jimmy Day 31, Chris Thomas 4/12, Will Sommerville 4/42). On the third day UNSW managed to overcome the after-effects of a significant social program to crush UNE, this time achieving 2/189 in 40 overs (David Mitchell 100, John Maccallum 45, Sohail Mohideen 26*) chasing 188 (Nigel Singh 2/24, Omar Zafar 2/28, David Mann 2/30, Will Sommerville 2/43).



The final was to be a much anticipated affair, with UNSW meeting old rivals and the only other undefeated team in the tournament, the University of Sydney. With the University of Sydney batting first on a deck with a bit in it for each side, skipper Chris Thomas ripped the heart out of what had been a dominant batting order, taking 5/20 including the scalps of Ashley Cowan and James Ryan who had each averaged almost 100 for the tournament. Aided by fine



spells by Will Sommerville (2/36) and Nigel Singh (3/31 closing out the innings), along with a spectacular outfield catch by Nathan Ball, the Thomas-skippered team dismissed The University of Sydney for 151 off 44 overs. Nick Dowsley played a fine lone hand for The University of Sydney, scoring 81. UNSW never looked in trouble chasing down the small total, with openers David Mitchell (65) and John Maccallum (33*) setting a great foundation, and Sohail Mohideen (42*) at number three setting a cracking pace to beat any chance of rain ruining the day for UNSW. The end result was a nine wicket win for UNSW, achieving the required total in only 31 overs for what was a well deserved and completely dominant win.



UNSW swept all awards before them, with Chris Thomas deservedly taking out the Player of the Tournament along with Best Bowler awards, taking 14 wickets at an incredible average of 6.29. John Maccallum took out the Best Batter award scoring 164 runs to be dismissed only once, whilst Michael Watson won the Best Fielder award with five catches and two stumpings.

Further accolades were to come for the UNSW squad with Chris Thomas, John Maccallum, Sohail Mohideen, and David Mitchell all winning positions in the Australian

Combined Universities Team set to play the NSW Colts at the SCG the following day. Unfortunately rain prevented any play in what would have been a life highlight for all the boys selected.

Special thanks must go to Jeff Hargraves and Helen Bryson for a fantastically well organised tournament, along with Geoff Lawson for his role as patron of the tournament and helping to organise the game set to be played against the colts at the SCG.

David Mann





DUBBO "COUNTRY TOUR" 2003

Our Club has a proud history of country tours extending back many years. There are dozens of stories: a hungover Jungle driving out to the middle of a ground to toss, hanging out the window and introducing himself to the opposing captain with "G'day I'm Jim Robson.....we'll bat"; an inebriated Dubbo-ite keeping us in suspense while identifying Henry as Geoff...er don't tell me, I know who you are......Geoff......don't tell me......Jeff Thomson!; the rule opposition teams had to agree to on one tour that, due to his fairly average catching ability, if you hit Snake Rooter on the full you were out. Very Uni stuff.

Sadly, such tours ground to something of a halt in the 90s. Maybe too much energy was spent by the guys who usually organised these things on stuff like surviving in the comp, dealing with various grounds nightmares and cleaning up the afterbirth of people, inside and outside the club, thinking we were history. Or perhaps it was just getting over the embarrassment of the Maitland six-a-side in 1995, where the "glamour side" from the big smoke, destined to play against a team of ex-Test players in the final, struggled to perform in the early rounds only hours after bringing an all night drinking session to a close. We never got another invite.

It took the vision of Tim "Massive" Cox to resurrect the magnificent no-holds-barred fun of hopping in a bus to leave home, work and study behind to do nothing more than satisfy every hedonistic urge normally and so tragically suppressed by everyday life.

We got away to a slow start when a 5pm departure from the VG blew out to 6.15. However, after a couple of icy ones, we pulled out of Gate 14 with much the same feeling that the great Rob Stark had in that oft recalled scene where he shuts the front door on "the Dragon" on a Saturday morning, packet of Chocolate Montes tucked under his arm: life was truly great.

As we left Bandit was on the blower: "You're definitely coming but you're still at home.......okay". This was the beginning of a memorable couple of hours for Crewcut, or as Bandit put it, "another Crewcut debacle". He had suffered a packing disaster, leaving his wallet or his undies or something at home and would meet us at the base of the Blue Mountains – later rather than sooner as it would turn out as Sydney, or more particularly Parramatta Road, turned on a top draw traffic snarl for us to inch through. Fortunately Massive had made sure the bus was equipped with every mod con anyone could ever want – a beer bong and a piss funnel. In the initial stages the bong got the heaviest workout, but up the front of the bus the piss funnel sat smugly, secure in the knowledge that as the party heated up, it would be the most popular item with the crowd.

The beer bong turned out to be a device that allowed the rapid emptying of a bottle of beer using a human throat as a drain. It also had some comedic uses, such as hooking it up to a mineral water and passing it down to Ferls. Ha ha. Fuck he must have had a top time on the bus.

Anyhow, the sun was setting by the time we picked up Crewcut which, with a few beers tucked safely into most passengers, helped create a surreal atmosphere as he was passed the bong and instructed to use it before he settled into a seat. And bugger it, do it twice for being late.

Down she went twice, amid enthusiastic applause and encouragement for a third. But no, Crewers didn't want to speak......he didn't want to open his mouth at all......with a shake of his head and a hand gesture that would normally go with a "wait, NO!", he reached to open a window. First spew on the trip, before he even sat down. Good work Crewers – unless of course you were Disco who picked up a thick outside edge of the spray. If you were going to pick someone in the Club to do this to you probably couldn't do better that Disco. He wore it like a badge of honour and got teary eyed when it reminded him of his Barr Turn speech all those years ago.

It was probably about 9.30 by the time we got to Lithgow and that could only mean one thing – KFC (except for Thommo who decided to do the five food groups at Pizza Hut). Fifty-odd pieces of chook and a visit to the (occupied) Ladies by crowd favourite Jimmy Day Jimmy Day Jimmy Day later, we hit the road again, suddenly aware of how much the bus stank and assured by the experts on board that we had another three hours to go. Would the piss last? Would the piss funnel last? Would Olly play something decent on the ghetto blaster? No, yes and yes.

The Higgins music collection was an eclectic mix ranging from genius to complete crap. How sad it was when he followed up several Chilli Pepper masterpieces with a some shithead's cover version of the Moving Pictures tribute to selfishness so mercilessly pumped by Molly Meldrum in the late 70s. "Have you heard the original Olly?" "Original? This *is* the original mate."

The piss funnel presented its own challenges. The bus was hooting along and to stand up in it was pretty much like standing up in any other bus – a bit wobbly. It was certainly a test of your quad, urethral and mental control to successfully use the funnel (directed out through the front door onto the highway) without spilling a drop. From the smell, a few blokes failed. Carso deserved some sort of compensation for patiently sitting in the closest seat to the action and he probably had a bit too much information at his disposal by the end of the trip.

Between Bathurst and Orange the bus was at its loudest and two people deserved some sympathy in the circumstances (maybe three including the sober Ferls) – the very patient driver (Mocca's brother Ryan) and the person sitting next to Tubby. The Tubster's blatherings brought back memories of the 2001 UK Tour and it was somewhat fitting that the bloke next to him was in fact Englishman Bill Kirby, who eventually ran to the back of the bus screaming "this is sucking the lifeblood out of me!" en route to nicking my fucking seat.

We got into Dubbo in a fairly subdued state at 1.15, much to the disappointment of the hotel staff who had assumed we would get there at a reasonable hour and drink shitloads. Through guilt we forced another couple down before deciding that with a forecast of 40 degrees for the game the next day it might be prudent to drink some water and get some sleep.

The forecast was right so most of us spent the morning dashing from shadow to shadow and searching for air conditioning. Before long we stood in the middle of Victoria Park No.1 looking at a flat grassy wicket and the unmistakable gait in the distance of the Dubbo Cricket Association Secretary, Warren Saunders.

There was some contrast in the respective warm ups of the two sides. The city slickers were all uniforms and slick drills; the locals were a tad more casual, perhaps so in the knowledge that energy conservation was paramount at this stage and anyone who thought that they needed to warm up in the conditions was a lunatic.

Ha ha, tourists bat first. Resplendent in canary yellow dacks and bumble bee jacket, the Carsonator went through the motions of a toss he was always going to win (although the suggestion that such an arrangement might exist seemed to horrify the attending local press – hopefully the headline wasn't "DODGY TOSS" in the Dubbo Liberal the next day).

Early on we had our moments against an enthusiastic attack and when the Carsonator steered a catch to gully with the score already at 3-48 it could well have gotten ugly. However the chance went down and, with Apollo Creed, Carso engineered a small recovery before being seriously barbecued for 20. In fact he was burnt to a cinder. Then came a high quality partnership between Apollo (73 off 90 balls) and ex-local boy making good Mocca (91 off 79 balls). They put on a lazy 152 at a fair clip and handy cameos from Jimmy Day Jimmy Day Jimmy Day, Neilo and Bill Kirby got us to a more than respectable 290 in our 50.

At the break a lot of red meat went south and the crowd started to build up. The sun started going down and the lights started going on, turning mere cricketers into statuesque super-athletes. Bowling looked quick, throws looked flat or huge or both, catches looked magnificent and some of the Dubbo openers' shots looked like they had been launched into outer space. I'm not sure what Massive has been up to around that town in the past (possibly a bit less than he got up to in the north of England), but there was something almost personal in how the openers went after him. "Take that for porking my sister at the B & S......take that for grasscutting me at The Farm......take that not letting me copy your homework......" – of course I'm just guessing.

They got away to an absolute flier and were 0-79 after 11. The locals seemed as astonished about what was happening as we were and one obviously long-suffering spectator seemed almost pissed off: "If we were playing Parkes, we'd be 4 for 40", he said. Anyway we brought on the wily English pro Rob Ferley in the hope that something would change. It did – they decided to try to hit him twice as far as they had been hitting everyone else. With each attempt to send the ball into orbit Ferls added a little bit more air and it wasn't long before order was restored via a stumping which almost qualified as a run out. 1-89.

From then on runs continued to come at a steady rate but so did the wickets. It's a nice way to play, Dubbo style, no pissing about and no late finishes, one way or another. They were out for 185 in the 37th, having endured several hours of drunken barracking from Higgins and Britto, positioned close to an esky the size of a bathtub in the Warren Carson Stand. Jimmy Day Jimmy Day Jimmy Day picked up 4-42 and some longing gazes from the local lasses, Thommo got 3-42 and Massive did some nice repair work on his figures towards the end to finish with 2-52.

During the match we renewed some old acquaintances (Wazza, Shep, Springer, Ben Day and the long-suffering Carson parents) and made some new ones, most notably the Dubbo scorer who seemed to be running everything and used the time between balls to fire directions at her husband on what needed doing and to sledge her incredibly hardworking eight year old grandson. When Ferls nicked an unplayable for a blob, she whipped out a stamp saying "You Can Do Better" and planted it on the scorebook against his name. She was wild. Crewcut was overwhelmed by her when he had a crack at scoring.

We sang the Club Song, presentations and speeches were duly made in the pavilion, and we were shown a rugby team photo where one of the players had his dick out. Then it was off to the pub for something different – a drink.

The next few hours were dedicated to alcohol and theories. The more we had of one, the more outlandish the other became. Ferls was the exception – alcohol had nothing to do with how outlandish his theories were. Things got messier and messier as the night went on, particularly in the area of shots, which were lined up and devoured with a passion so rarely present in any endeavour at our club. There must have been some sore wallets to go with some sore heads the next morning......well no, actually that morning.

Disco was the first to retire when reminded that his flight, which he was taking so that he could get his kids to school, was leaving in about 5 hours. Hope he didn't breathe alcohol all over the kindy teachers. Next, some other soft types pulled the pin at 3.30. I was one of them and I'm glad I was – the sight of Bill Kirby purchasing a bottle of rum and heading for the hotel terrace with some other blokes who had also made purchases was too scary to contemplate for long.

Thommo and I caught the 9.30 flight later that morning and circled over Dubbo and its lovely ground whilst I presume the rest of the party slept. Therefore for the rest of this report I am relying on hearsay. Nevertheless I am informed that the following occurred on the Thursday:

- Eric Zehner, asleep in his hotel room when the bus was ready to leave, was nearly left behind. Only a casual "Where's Hagar?" on the way out led to his discovery
- Not a drop of alcohol was consumed on the way home
- There were three more spews on the way home, including Olly over Neilo.


Perhaps David Carson best summarised this very successful excursion when responding to an e-mail enquiry about the news that we had incurred a \$500 bus damage bill:

Tour damage includes, but is not limited to:

- 1. Seven bus tigers.
- 2. One pot plant piss and pot plant tiger,
- 3. Several thoooouuuuusand beers.
- 4. 14 kg of the colonels best per man.
- 5. Zero porks.
- 6. 2 thooousand reenditions of "What About Me?"
- 8.One damaged rear panel to the venga bus.

We must do it again sometime.

JEBBY



COMBINED CLUB STATISTICS 2002/2003

<u>BATTI</u>	<u>NG</u>													
Combi	ned Club Statistics 2003/2	004 (All	grade	s & c	compe	etit	ions - (Grade,L	O,M	et.Cu	ıp,PG	& C	(S)	
Overs I	aced:	6261.2												
Runs S	cored For:	20548												
Wickets	s Lost:	912												
Averag	e / Wicket:	22.53												
Balls / V	Vicket:	41.19												
Runs /	Over:	3.28												
Highes	t Score For:	1st Grad	le - 7/3	376 v	s St.G	eo	rge (Rd	6)						
Lowest	Score For:	2nd Gra												
ID	Name	Mts	Inn	No	HS	*	Runs	Avge	Ct	St	RD	RI	50	100
1330	Christian, Daniel. T.	24	26	-	120		911	35.04	10		-	2	5	2
144	Carson, David. J.	19	22	2	99	*	551	27.55	3		2	-	3	-
1635	Creed, Murray.W.	12	11	-	110		548	49.82	3		1	1	3	2
1629	Kirby, William. A.	15	18	-	87		548	30.44	3		1	-	4	-
1584	O'Connor, Mitchell.W.	23	25	3	82		520	23.64	10		1	3	2	-
1208	Hoare, Todd. J.	14	16	1	87		501	33.40	5		1	1	2	_
1613	Day, James. R.F.	23	25	4	71		484	23.05	6		1	1	1	_
1418	Bhandari,Danny	17	21	2	113		472	24.84	6		-	2	_	1
1633	Ferley, Robert.S.	17	18	2	77	*	459	28.69	8		-	_	2	_
1523	Watson, Michael. G.	16	17	_	96		459	27.00	4		-	1	2	_
1325	Elliott, Michael. R.	19	21	3	131	*	444	24.67	5		-	_	2	1
1426	Foster, Ian. C.	17	17	1	197		437	27.31	_		-	_	_	1
1327	Fleming, Tallaesen	11	10	1	120		420	46.67	5		-	1	1	2
478	Jebb,David.C.	15	15	1	131		405	28.93	4		-	_	1	1
1631	Azhar, Ashlee.B.	14	14	_	200		404	28.86	3		_	_	_	1
822	Robson, James. G.	14	10	3	89	*	336	48.00	3		_	1	3	_
546	Leahy,Mark.C.	15	18	_	65		335	18.61	8		_	_	1	_
145	Carson, Peter. W.	13	14	2	72		326	27.17	1		1	_	1	_
1498	Higgins,Oliver.W.	15	14	1	62		326	25.08	2		_	1	1	_
1498	Higgins,Oliver.W.								6*	1*	_	1*		
255	Dixon, James. S.	15	13	3	99	*	322	32.20	7		_	2	1	_
1578	Bridges, Scott. A.	10	10	_	86		318	31.80	7		1	3	1	_
1610	Robson, Samuel. D.	21	18	3	53	*	310	20.67	9		_	_	2	_
1209	Dennis, Gregory. M.	13	11	2	115		294	32.67	7		_	_	_	1
1624	Spears, Simon. R.	21	18	2	70		294	18.38	4		_	2	1	_
1052	Zehner, Eric. J.W.	17	14	3	57		292	26.55	3		_	_	2	_
663	Mitchell,Peter.B.	14	12	1	66	*	278	25.27	11*	4*	_	4*	2	_
1615	Bingham, Kenneth. R.J.	15	17	4	55		266	20.46	3		_	_	1	_
1615	Bingham, Kenneth.R.J.			_					18*	2*	_	1*	_	
1634	Weise, Matthew. S.	9	9	1	84		257	32.13	3	_	_	1	3	_
1630	Kirby,Robert.A.	12	14	_	44		250	17.86	2		_	_	_	_
1504	Maxwell,Craig.P.	14	11	1	48		236	23.60	3		1	2	_	_
	Neilan, Andrew. M.	19	19	4	44		233	15.53	33*	10*	_	- 3*	_	_
666	Mohideen,Sohail.A.	7	7	2	67	*	224	44.80	2		_	1	3	_
1555	Hood, Timothy. A.L.	11	11	2	121	*	217	24.11	_		_	_	_	1
1622	Roche, Jordan. M.	13	13	1	41		217	18.08	2		_	_	_	-
1491	Dooley,Robert.A.	20	18	2	45		213	13.31	7		_	2	_	_
1434	Harris, Peter	9	10	1	67	*	209	23.22	4		_	_	1	_
1434	Harris,Peter	_	10	-	0,		_0,		2*	_	_	_	*	
1642	Clark,Benjamin.G.	10	10	_	54		208	20.80	3	_	_	_	1	_
1618	Kader, Nirjon	11	11	1	47		206	20.60	3		_	_	_	_
1010	Buckett, Timothy. F.	14	14	2	59		204	17.00	5		_	1	1	_
101	2 acres, 1 miloury .1 .	I **	11	_			_0 I	17.00	J			•	*	

	1	Ì												
1627	Winder, Adam	18	14	-	56		197	14.07	10		-	1	1	-
476	Jameson, Christopher. W.	12	11	-	43		196	17.82	4		-	1	-	-
1625	Stuart, Alexander. I.	11	13	3	56	*	194	19.40	1		-	1	1	-
1625	Stuart, Alexander. I.								8*	4*	-	4*		
1545	Maroulis,Jim	9	8	2	89	*	190	31.67	4		-	-	1	-
1545	Maroulis,Jim								1*	1*	-	3*		
884	Slater,Michael.J.	4	5	-	73		182	36.40	-		-	-	1	-
1541	Smith,Roger.T.	19	15	-	40		182	12.13	34*	7*	-	5*	-	-
412	Hayward, Matthew. W.	4	5	1	83		176	44.00	-		-	-	1	-
1484	Braid, Alexander. R.	6	6	-	72		171	28.50	-		-	2	2	-
1484	Braid, Alexander. R.								2*	-	-	-		
1520	Danenbergsons, Karl	16	13	1	36		169	14.08	5		-	-	-	-
1647	Jayanetti,Randy	8	8	-	84		166	20.75	2		-	-	1	-
1213	Bennett,Robert.J.	11	11	1	69		152	15.20	4		-	-	1	-
1213	Bennett,Robert.J.								2*	1*	-	-		
1482	Beach, Adam.M.	8	8	-	67		148	18.50	4		-	-	1	-
930	Taylor,Lachlan.R.	15	13	5	61	*	145	18.13	3		_	-	1	-
1617	Cowan, Simon. J.	15	13	3	45		139	13.90	3		-	-	-	-
1577	Beach, Iain. A.	16	14	2	34		133	11.08	3		_	2	-	-
1513	Ross, David.W.	11	8	1	58		128	18.29	3		1	-	1	-
1539	Fuss, Gary	8	6	3	76	*	117	39.00	4		_	1	1	_
486	Jones, Andrew.C.	6	7	_	59		117	16.71	1		_	_	1	_
1626	Tate,Benjamin.D.	16	13	3	18		112	11.20	_		1	_	_	_
1626	Tate, Benjamin.D.								13*	2*	_	2*		
1550	Maguire, Peter. H.	11	9	_	50		110	12.22	5		_	2	1	_
1623	Shearing, Ian.R.	9	8	2	62	*	95	15.83	3		_	1	1	_
1533	Hargrave, Jeffrey. M.	4	3	_	73		93	31.00	1		_	_	1	_
1638	Schroder, Daniel. S.	1	2	_	67		92	46.00	_		_	_	1	_
1616	Castle, Craig.L.	8	8	1	59	*	91	13.00	4		_	1	1	_
1427	Serov,Paul	12	12	2	16	*	90	9.00	8		_	_	_	_
1527	Bennett, Mark. C.	9	8	1	27		88	12.57	5		_	_	_	_
1649	Pratt,Damien	7	7	2	31		82	16.40	2		_	1	_	_
1336	Langdon, Andrew.P.	15	12	4	26		81	10.13	2		_	_	_	_
1362	Kachor, David. M.	18	15	2	30		79	6.08	6		_	_	_	_
1416	Richardson, Timothy. S.	5	5	_	43		78	15.60	3		_	_	_	_
	Kulkarni, Mayur	10	10	_	20		78	7.80	1		_	1	_	_
1587	Smith, Mitchell.D.M.	8	6	1	32		77	15.40	1		_	1	_	_
1644	Bertelle,Paul	6	5	1	36		76	19.00	3		_	-	_	_
1646	Harold, Marc	7	6	1	24		76	15.20	7*	4*	_	1*	_	_
1619	Matthews, Nolan. G.P.	11	10	3	24	*	76	10.86	4	1	_	_		
1592	Appleton.Mark.S.	14	9	2	23		68	9.71	_		_	2	_	_
1598	Beach, Aaron. J.	6	8	1	22		67	9.57	2		_	_		
1628	Zafar,Omar.M.	15	11	3	29		64	8.00	4		_	1		
1640	Tan, Jonathan. J.H.	2	2	-	41		58	29.00	-			_		
1636	Demitriou, James. J.	5	7	-	22		51	7.29	-		-	-	-	-
1329	Cox, Timothy.D.	15	10	2	21		50	6.25	3		1	-	-	-
910	Stephen, Darren. J.	12	11	3	16		41	5.13	5			-	-	-
595	Mann,David.L.	15	10	5	13	*	37	7.40	5		- 1	2	-	-
		9	6	3	17	*			3		1		-	-
1632	Hacikas, Steven					*	36 26	12.00			-	1	-	-
1621	Noble, Daniel. J.	12	9	6	12		36	12.00	8		-	1	-	-
908	Stark, Robert. W.	10	7	2	14		34	6.80	3		-	1	-	-
1648	Myers, Robert	5	5	-	18		30	6.00	2	1*	-	1	-	-
1648	Myers, Robert	117	10	-	1.4	*	22	F 00	-	1*	-	-		
1443	Thomas, Christopher. M.	17	10	7	14	*	22	7.33	4		-	-	-	-
1645	Geraghty, Jake	5	5	1	7	*	20	5.00	3		-	-	-	-
1337	Lucas,Mark.S.	13	8	2	7		17	2.83	1		1	1	-	-

17/11	Carley d Matthews	5	4	2	9	*	15	7.50	2				
1641	Garland, Matthew	3	4	2	9		15	7.50	2	-	-	-	-
1614	Allcock,Peter.M.	6	5	1	7	*	14	3.50	1	-	-	-	-
978	Vonwiller,Benjamin.M.	10	6	4	8	*	13	6.50	2	-	-	-	-
1650	Standing, Jack	6	3	2	12		12	12.00	-	-	-	-	-
1637	Lawrence, Mitchell. J.	1	2	-	4		7	3.50	-	-	-	-	-
1652	Krigstein, Micheal	4	4	-	5		6	1.50	2	-	-	-	-
1499	Janzen, Nicholas. R.	2	2	-	4		5	2.50	-	-	-	-	-
1639	Whittock, Keiran	4	5	2	2	*	3	1.00	-	-	-	-	-
1643	Serov,Mark	1	1	-	2		2	2.00	-	-	-	-	-
1620	McManus,Liam.K.	1	1	-	1		1	1.00	-	-	-	-	-
1651	Hilder, Matthew	2	1	-	0		0	0.00	-	-	-	-	-
1535	Thompson, Tristan. J.	1	1	-	0		0	0.00	-	-	-	-	-
	Absent		4										
	Difference						17				-1		
	Extras						1512						

^{*}denotes dismissal's taken as wicket keeper

BATTING

Combined Club Statistics 2003/2004	- Limited Overs	(Scheduled Limited Overs	Games Only)
Combined Club Statistics 2005/2004	- Limited Overs	(Salieualea Lillillea Overs	Games Only)

 Overs Faced:
 1865.1 (Rd1,5,9,& 12, LO1-LO7, MC1,2,5,10 & 11, PG & GS)

 Runs Scored For:
 7142

 Wickets Lost:
 325

 Average / Wicket:
 21.98

 Balls / Wicket:
 34.43

 Runs / Over:
 3.83

 Highest Score For:
 5/302 - 4th Grade vs Blacktown (Rd9)

Lowest Score For: 88 - A.W.Green Shield vs Blacktown (GS6)

LOWEST	beore i or.	00 11.	.Green	11 0111	cia vo	D1	action	11 (000)						
ID	Name	Mts	Inn	No	HS	*	Runs	Avge	Ct	St	RD	RI	50	100
1330	Christian, Daniel. T.	12	12	-	82		399	33.25	6		-	2	4	-
144	Carson, David. J.	7	7	1	99	*	214	35.67	1		2	-	1	-
1584	O'Connor,Mitchell.W.	11	11	2	37		202	22.44	5		-	2	-	-
1613	Day, James. R.F.	11	11	1	44	*	200	20.00	3		1	1	-	-
1627	Winder, Adam	11	9	-	56		194	21.56	8		-	1	1	-
1523	Watson, Michael. G.	6	6	-	71		184	30.67	1		-	1	1	-
1624	Spears, Simon. R.	12	11	-	70		182	16.55	3		-	2	1	-
1484	Braid, Alexander.R.	6	6	-	72		171	28.50	-		-	2	2	-
1484	Braid, Alexander. R.								2*	-	-	-		
478	Jebb,David.C.	4	4	-	131		169	42.25	2		-	-	-	1
1647	Jayanetti,Randy	7	7	-	84		166	23.71	2		-	-	1	-
1321	Neilan, Andrew. M.	7	6	3	44		139	46.33	11*	4*	-	3*	-	-
1327	Fleming, Tallaesen	2	2	-	120		135	67.50	1		-	1	-	1
1545	Maroulis,Jim	5	5	2	89	*	133	44.33	2		-	2	1	-
1498	Higgins,Oliver.W.	4	4	-	62		131	32.75	-		-	-	1	-
1631	Azhar, Ashlee.B.	6	6	-	47		131	21.83	2		-	-	-	-
255	Dixon, James. S.	4	4	2	99	*	130	65.00	-		-	1	1	-
1610	Robson, Samuel. D.	11	9	1	39	*	121	15.13	7		-	-	-	-
1578	Bridges,Scott.A.	3	3	-	43		114	38.00	1		-	1	-	-
1629	Kirby, William. A.	4	4	-	87		112	28.00	-		1	-	1	-
1418	Bhandari,Danny	5	5	-	33		111	22.20	1		-	-	-	-
1615	Bingham, Kenneth.R.J.	4	4	1	55		108	36.00	4*	-	-	1*	1	-
1633	Ferley,Robert.S.	6	5	-	55		105	21.00	1		-	-	1	-
104	Buckett, Timothy. F.	4	4	-	59		95	23.75	2		-	1	1	-
1623	Shearing, Ian.R.	9	8	2	62	*	95	15.83	3		-	1	1	-
1630	Kirby,Robert.A.	5	4	-	28		92	23.00	1		-	-	-	-
145	Carson, Peter.W.	4	4	-	36		91	22.75	1		-	-	-	-

	1	1												
884	Slater, Michael. J.	2	2	-	49		90	45.00	-		-	-	-	-
1426	Foster, Ian. C.	8	8	-	27		90	11.25	-		-	-	-	-
1208	Hoare,Todd.J.	4	4	-	38		89	22.25	2		1	-	-	-
1541	Smith,Roger.T.	8	7	-	29		89	12.71	12*	1*	-	3*	-	-
663	Mitchell, Peter. B.	4	4	1	66	*	86	28.67	1*	1*	-	1*	1	-
412	Hayward, Matthew. W.	1	1	-	83		83	83.00	-		-	-	1	-
1649	Pratt,Damien	7	7	2	31		82	16.40	2		-	1	-	-
1622	Roche, Jordan. M.	5	5	-	27		79	15.80	-		-	-	-	-
1052	Zehner, Eric. J.W.	6	5	2	21		76	25.33	1		-	-	-	-
1644	Bertelle,Paul	6	5	1	36		76	19.00	3		-	-	-	-
1646	Harold,Marc	7	6	1	24		76	15.20	7*	4*	-	1*	-	-
1625	Stuart, Alexander. I.	5	4	2	37	*	71	35.50	1		-	1	-	-
1625	Stuart, Alexander. I.								2*	3*	-	2*		
1616	Castle, Craig. L.	4	4	1	59	*	70	23.33	1		-	-	1	-
1434	Harris, Peter	3	2	1	67	*	67	67.00	-		-	-	1	-
1619	Matthews, Nolan. G.P.	9	8	2	24	*	65	10.83	3		-	-	-	-
666	Mohideen, Sohail. A.	2	2	1	56	*	64	64.00	-		-	-	1	-
1209	Dennis, Gregory. M.	3	3	1	28		64	32.00	1		-	-	-	-
1491	Dooley, Robert. A.	9	9	-	25		63	7.00	3		-	-	-	-
1642	Clark, Benjamin.G.	4	4	-	37		62	15.50	1		-	-	-	-
546	Leahy, Mark. C.	4	4	-	25		62	15.50	2		-	-	-	-
1577	Beach, Iain. A.	5	4	2	29	*	60	30.00	1		-	2	-	-
1504	Maxwell, Craig.P.	4	3	-	40		60	20.00	2		-	1	-	-
476	Jameson, Christopher. W.	3	3	-	38		54	18.00	2		-	-	-	-
1555	Hood, Timothy. A.L.	4	4	1	40	*	51	17.00	-		_	-	_	_
1618	Kader, Nirjon	3	3	_	26		49	16.33	1		_	-	-	-
1362	Kachor, David.M.	7	7	2	28		49	9.80	1		_	-	_	_
1325	Elliott, Michael. R.	7	7	1	27		48	8.00	1		_	-	_	_
1635	Creed, Murray. W.	2	2	_	25		47	23.50	1		1	-	-	-
1336	Langdon, Andrew.P.	7	7	3	16	*	41	10.25	2		_	-	-	-
1587	Smith, Mitchell.D.M.	4	3	1	19		37	18.50	-		_	1	_	_
1534	Kulkarni, Mayur	4	4	_	20		36	9.00	1		_	1	_	_
930	Taylor, Lachlan. R.	4	4	2	25	*	32	16.00	-		_	-	-	-
1482	Beach, Adam.M.	2	2	_	22		31	15.50	2		_	-	_	_
1213	Bennett, Robert. J.	3	3	_	15		30	10.00	2		_	-	_	_
1648	Myers,Robert	5	5	_	18		30	6.00	2		_	1	_	_
1648	Myers, Robert								-	1*	_	-		
1617	Cowan, Simon. J.	4	3	2	21		29	29.00	2		_	-	_	_
1634	Weise, Matthew.S.	5	4	1	12		28	9.33	2		_	-	_	_
1539	Fuss,Gary	2	2	1	25	*	27	27.00	2		_	-	-	-
822	Robson, James. G.	4	3	1	19	*	27	13.50	1		_	-	_	_
1550	Maguire, Peter. H.	4	4	_	14		27	6.75	1		_	1	_	_
1513	Ross, David.W.	4	3	_	14		26	8.67	1		1	-	_	_
1527	Bennett, Mark. C.	3	3	_	13		24	8.00	_		_	-	_	_
1626	Tate, Benjamin.D.	5	4	2	12		20	10.00	_		1	_	_	_
1626	Tate, Benjamin.D.								5*	2*	_	2*		
1645	Geraghty, Jake	5	5	1	7	*	20	5.00	3		_	_	_	_
1592	Appleton.Mark.S.	3	1	_	19		19	19.00	_		_	1	_	_
486	Jones, Andrew. C.	2	2	_	16		19	9.50	1		_	_	_	_
1427	Serov,Paul	5	2	_	9		18	9.00	3		_	_	_	_
1632	Hacikas, Steven	4	1	1	17	*	17	-	2		_	_	_	_
910	Stephen, Darren. J.	3	2	1	16		17	17.00	1		_	_	_	_
1416	Richardson, Timothy. S.	1	1	-	15		15	15.00	-		_	_	_	_
1443	Thomas, Christopher. M.	6	2	1	14	*	14	14.00	1		_	_	_	_
1621	Noble, Daniel. J.	4	3	1	10		13	6.50	3		_	_	_	_
1520	Danenbergsons, Karl	4	3	_	12		13	4.33	3		_	_	_	-
-	, , ,	1						-						

1650	IStanding lack	6	3	2	12		12	12.00	_	_	_	_	_	
1628	Standing, Jack Zafar, Omar. M.	4	3	2	4	*	6	6.00	1		1			
	1	4	_	_	5		-		2	-	1	-	-	
1652	Krigstein, Micheal	_	4	-	-		6	1.50	_	-	-	-	-	
595	Mann,David.L.	5	3	2	4		5	5.00	1	-	2	-	-	
1329	Cox,Timothy.D.	3	1	-	3		3	3.00	-	1	-	-	-	
1337	Lucas, Mark.S.	5	2	1	2		3	3.00	-	-	-	-	-	
908	Stark,Robert.W.	3	1	1	2	*	2	-	1	-	1	-	-	
1614	Allcock,Peter.M.	3	1	-	1		1	1.00	1	-	-	-	-	
1499	Janzen, Nicholas. R.	1	1	-	1		1	1.00	-	-	-	-	-	
1620	McManus,Liam.K.	1	1	-	1		1	1.00	-	-	-	-	-	
1651	Hilder, Matthew	2	1	-	0		0	0.00	-	-	-	-	-	
978	Vonwiller, Benjamin. M.	2	1	-	0		0	0.00	-	-	-	-	-	
1535	Thompson, Tristan. J.	1	1	-	0		0	0.00	-	-	-	-	-	
1636	Demitriou, James. J.	1	-	-	-		-	-	-	-	-	-	-	
1641	Garland,Matthew	1	-	-	-		-	-	-	-	-	-	-	
1640	Tan, Jonathan. J.H.	1	-	-	-		-	-	-	-	-	-	-	
1639	Whittock, Keiran	1	-	-	-		-	-	-	-	-	-	-	
	Extras						638							
	Difference						8				-1			

BOWLING

Combined Club Statistics 2003/2004 (All grades & competitions - Grade, LO, Met. Cup, PG & GS)

 Overs Bowled:
 5989.2

 Runs Scored Against:
 21933

 Wickets Taken:
 851

 Average / Wicket:
 25.77

 Balls / Wicket:
 42.23

 Runs / Over:
 3.66

Highest Score Against: 1st Grade - 6/414 dec. vs Eastern Suburbs (Rd7)

Lowest Score Against: 2nd Grade - 71 vs Hawkesbury (Rd15)

Lowest	Score Against.	Ziiu Gia	ue - 7	1 V5	i iaw Kesi	iniy (Kuic	")				
ID	Name	О	M	W	R	Avge	B/W	R/O	В	est	5wi
104	Buckett, Timothy. F.	259.4	43	42	802	19.10	37.10	3.09	6 / 32	2	
1443	Thomas, Christopher. M.	220.2	40	32	792	24.75	41.31	3.59	6 / 55	1	
910	Stephen, Darren. J.	215.2	56	31	623	20.10	41.68	2.89	8 / 58	2	
1610	Robson, Samuel. D.	206.1	33	30	633	21.10	41.23	3.07	5 / 34	1	
1330	Christian, Daniel. T.	136	11	26	610	23.46	31.38	4.49	4 / 30	-	
1633	Ferley, Robert.S.	249.3	41	26	939	36.12	57.58	3.76	5 / 52	2	
908	Stark,Robert.W.	129	29	25	331	13.24	30.96	2.57	7 / 61	2	
930	Taylor,Lachlan.R.	145	27	24	574	23.92	36.25	3.96	5 / 28	2	
1617	Cowan, Simon. J.	156.4	40	23	503	21.87	40.87	3.21	3 / 35	-	
1336	Langdon, Andrew.P.	197.4	32	23	722	31.39	51.57	3.65	4 / 34	-	
1592	Appleton.Mark.S.	139	29	22	442	20.09	37.91	3.18	6 / 10	1	
255	Dixon, James. S.	149.5	38	21	422	20.10	42.81	2.82	4 / 19	-	
1427	Serov,Paul	120.2	21	21	429	20.43	34.38	3.57	5 / 43	1	
1329	Cox,Timothy.D.	185.4	46	21	498	23.71	53.05	2.68	3 / 30	-	
1491	Dooley, Robert. A.	148.5	22	21	657	31.29	42.52	4.41	6 / 52	1	
1052	Zehner, Eric. J.W.	207.1	38	21	748	35.62	59.19	3.61	4 / 34	-	
1613	Day, James. R.F.	205.4	47	20	627	31.35	61.70	3.05	5 / 20	1	
1539	Fuss,Gary	135.2	32	19	380	20.00	42.74	2.81	4 / 55	-	
1628	Zafar,Omar.M.	130.4	13	19	533	28.05	41.26	4.08	4 / 9	-	
1619	Matthews, Nolan. G.P.	89.2	16	18	423	23.50	29.78	4.74	4 / 21	-	
1630	Kirby,Robert.A.	123	14	17	437	25.71	43.41	3.55	4 / 31	-	
1362	Kachor, David. M.	154	32	17	503	29.59	54.35	3.27	4 / 64	-	
1520	Danenbergsons,Karl	184	36	17	619	36.41	64.94	3.36	4 / 64	-	
1504	Maxwell, Craig.P.	104	17	15	363	24.20	41.60	3.49	3 / 16	-	

595	Mann,David.L.	131.4	12	15	585	39.00	52.67	4.44	3 / 39	_
1337	Lucas, Mark.S.	121.5	34	14	317	22.64	52.21	2.60	2 / 10	_
1550	Maguire, Peter. H.	102.4	16	14	351	25.07	44.00	3.42	3 / 33	_
1513	Ross, David. W.	98.4	15	14	434	31.00	42.29	4.40	6 / 116	1
1545	Maroulis, Jim	77	12	13	269	20.69	35.54	3.49	5 / 15	1
1621	Noble, Daniel. J.	96	13	13	339	26.08	44.31	3.53	3 / 42	-
822	Robson, James. G.	161.1	41	13	363	27.92	74.38	2.25	3 / 19	_
1584	O'Connor, Mitchell.W.	88	9	11	416	37.82	48.00	4.73	5 / 50	1
1209	Dennis, Gregory. M.	63.5	15	10	196	19.60	38.30	3.07	3 / 24	-
1624	Spears, Simon. R.	77.3	4	10	411	41.10	46.50	5.30	2 / 25	_
978	Vonwiller, Benjamin. M.	77.3	8	9	266	29.56	51.33	3.45	3 / 11	_
1632	Hacikas, Steven	58.4	11	8	214	26.75	44.00	3.65	2 / 11	
144	Carson, David. J.	39.5	8	7	135	19.29	34.14	3.39	3 / 17	_
1587	Smith, Mitchell.D.M.	54.5	10	7	184	26.29	47.00	3.36	3 / 23	_
1623	Shearing, Ian. R.	50	10	7	189	27.00	42.86	3.78	3 / 48	_
1616	Castle, Craig. L.	33	4	6	126	21.00	33.00	3.82	2 / 15	_
1647	Jayanetti,Randy	29	1	6	142	23.67	29.00	4.90	3 / 47	_
412	Hayward, Matthew. W.	47.5	10	6	162	27.00	47.83	3.39	3 / 63	_
1577	Beach, Iain. A.	56	7	6	236	39.33	56.00	4.21	2 / 34	_
1649	Pratt,Damien	41	1	5	163	32.60	49.20	3.98	3 / 9	_
1598	Beach, Aaron. J.	53.1	4	5	203	40.60	63.80	3.82	4 / 55	_
1418	Bhandari, Danny	77.2	21	5	239	47.80	92.80	3.09	2 / 31	_
1644	Bertelle, Paul	19.3	2	4	73	18.25	29.25	3.74	2 / 28	_
1650	Standing, Jack	35	7	4	106	26.50	52.50	3.03	2 / 9	_
145	Carson, Peter. W.	31	6	4	155	38.75	46.50	5.00	3 / 41	_
1639	Whittock, Keiran	14.4	0	3	81	27.00	29.33	5.52	2 / 9	_
1208	Hoare, Todd. J.	19.5	0	3	94	31.33	39.67	4.74	1 / 23	_
1642	Clark,Benjamin.G.	24.5	3	3	115	38.33	49.67	4.63	1 / 6	_
1578	Bridges,Scott.A.	33	5	3	124	41.33	66.00	3.76	1 / 25	_
1651	Hilder, Matthew	11	1	2	43	21.50	33.00	3.91	1 / 14	_
1523	Watson, Michael. G.	12	0	2	63	31.50	36.00	5.25	2 / 48	_
1614	Allcock,Peter.M.	22	3	2	89	44.50	66.00	4.05	1 / 31	_
1645	Geraghty, Jake	19	1	2	89	44.50	57.00	4.68	2 / 25	_
1635	Creed, Murray. W.	40.4	4	2	235	117.50	122.00	5.78	1 / 26	_
1325	Elliott, Michael. R.	3	1	1	2	2.00	18.00	0.67	1 / 1	-
1634	Weise, Matthew.S.	12	0	1	47	47.00	72.00	3.92	1 / 27	-
1641	Garland, Matthew	28	5	1	93	93.00	168.00	3.32	1 / 18	-
1631	Azhar, Ashlee.B.	14	0	1	94	94.00	84.00	6.71	1 / 54	-
1622	Roche, Jordan. M.	2	0	0	8	-	-	4.00	0 / 8	-
1482	Beach, Adam.M.	5	0	0	23	-	-	4.60	0 / 23	-
1627	Winder, Adam	5	0	0	26	-	-	5.20	0 / 26	-
1527	Bennett, Mark. C.	1	0	0	6	-	-	6.00	0 / 6	-
1638	Schroder, Daniel. S.	7	0	0	46	-	-	6.57	0 / 46	-
1499	Janzen, Nicholas. R.	1.4	0	0	12	-	-	7.20	0 / 12	-
	Absent			5						
	Extras				746					
	Difference				13					

BOWLING

Combined Club Statistics 2003/2004 - Limited Overs (Scheduled Limited Overs Games Only)

Overs Bowled: 1821.4 (Rd1,5,9,& 12, LO1-LO7, MC1,2,5,10 & 11, PG & GS)

Runs Scored Against: 7672
Wickets Taken: 326
Average / Wicket: 23.53
Balls / Wicket: 33.53

Runs/	Over:	4.21									
Highes	t Score Against:	8/310 - A	A.W.C	reen	Shield v	s Fairfield	l-Liverpoo	ol (GS2))		
Lowest	Score Against:	118 - Me	etropo	litan	Cup vs	Eastern Su	ıburbs (R	d10)			
ID	Name	О	M	W	R	Avge	B/W	R/O	Best		5wi
1610	Robson, Samuel. D.	98.1	14	16	336	21.00	36.81	3.42	3 / 12	-	
1619	Matthews, Nolan. G.P.	67.2	14	15	304	20.27	26.93	4.51	4 / 21	-	
1330	Christian, Daniel. T.	71.2	3	13	354	27.23	32.92	4.96	3 / 33	-	
1545	Maroulis,Jim	26	2	10	67	6.70	15.60	2.58	5 / 15	1	
1491	Dooley, Robert. A.	55.5	2	10	314	31.40	33.50	5.62	3 / 41	_	
104	Buckett, Timothy. F.	36.2	6	9	120	13.33	24.22	3.30	3 / 43	_	
1427	Serov,Paul	40	6	9	144	16.00	26.67	3.60	4 / 29	-	
1443	Thomas, Christopher. M.	52	8	9	218	24.22	34.67	4.19	4 / 26	_	
1336	Langdon, Andrew.P.	62	6	9	237	26.33	41.33	3.82	4 / 34	_	
255	Dixon, James. S.	35	7	8	102	12.75	26.25	2.91	4 / 19	_	
1362	Kachor, David. M.	43	5	8	141	17.63	32.25	3.28	3 / 13	_	
930	Taylor, Lachlan. R.	31	4	8	147	18.38	23.25	4.74		1	
1584	O'Connor, Mitchell.W.	43	3	8	240	30.00	32.25	5.58		1	
910	Stephen, Darren. J.	30	2	7	101	14.43	25.71	3.37		_	
1504	Maxwell, Craig. P.	33	7	7	109	15.57	28.29	3.30	0 1 11	_	
1550	Maguire, Peter. H.	32.4	3	7	118	16.86	28.00	3.61	0 / 00	_	
1617	Cowan, Simon. J.	37	9	7	130	18.57	31.71	3.51	0 / 00	_	
1630	Kirby,Robert.A.	39	6	7	132	18.86	33.43	3.38	0 / 10	_	
1623	Shearing, Ian.R.	50	10	7	189	27.00	42.86	3.78	0 / 10	_	
1613	Day, James. R.F.	94.3	13	7	383	54.71	81.00	4.05	0 / 0 /	_	
1647	Jayanetti,Randy	29	1	6	142	23.67	29.00	4.90	o / 1=	_	
1520	Danenbergsons, Karl	35	4	6	173	28.83	35.00	4.94	• / / 0	_	
1633	Ferley, Robert. S.	56	6	6	207	34.50	56.00	3.70	0 / 50	_	
908	Stark,Robert.W.	30	6	5	76	15.20	36.00	2.53	0 / 00	-	
1329	Cox, Timothy.D.	22.4	2	5	84	16.80	27.20	3.71	0 / 0 /	-	
1577	Beach, Iain. A.	19	0	5	106	21.20	22.80	5.58	0 / 04		
1649	Pratt,Damien	41	1	5	163	32.60	49.20	3.98	2 / 0	-	
1624	Spears, Simon.R.	44.3	2	5	240	48.00		5.39			
1587	1 *			4			53.40		•	-	
	Smith, Mitchell.D.M.	15.5	2		44	11.00	23.75 29.25	2.78	o , _ o	-	
1644	Bertelle, Paul	19.3	2	4	73	18.25		3.74	- / - - -	-	
1592	Appleton.Mark.S.	23.2	6	4	80	20.00	35.00	3.43	0 / _ 0	-	
144	Carson, David. J.	20.5	3	4	93	23.25	31.25	4.46	0 / 1/	-	
1621	Noble, Daniel. J.	26	0	4	96	24.00	39.00	3.69	, -	-	
1650	Standing, Jack	35	7	4	106	26.50	52.50	3.03	- / /	-	
1628	Zafar,Omar.M.	33	2	4	145	36.25	49.50	4.39	,	-	
595	Mann,David.L.	31	0	4	167	41.75	46.50	5.39	- ,	-	
1052	Zehner, Eric. J. W.	55.5	2	4	223	55.75	83.75	3.99	3 / 45	-	
1539	Fuss, Gary	17.3	1	3	52	17.33	35.00	2.97	- 1	-	
1632	Hacikas,Steven	11.4	2	3	61	20.33	23.33	5.23	-,	-	
822	Robson, James. G.	36	5	3	98	32.67	72.00	2.72	1 / 19	-	
1337	Lucas, Mark.S.	35	10	3	115	38.33	70.00	3.29	1 / 16	-	
1513	Ross, David.W.	23	2	3	115	38.33	46.00	5.00	2 / 46	-	
1639	Whittock, Keiran	1.4	0	2	9	4.50	5.00	5.40	2 / 9	-	
1616	Castle, Craig. L.	7	1	2	15	7.50	21.00	2.14	-,	-	
1651	Hilder, Matthew	11	1	2	43	21.50	33.00	3.91	-,	-	
1523	Watson, Michael. G.	12	0	2	63	31.50	36.00	5.25	, -	-	
1208	Hoare, Todd. J.	11.5	0	2	66	33.00	35.50	5.58	•	-	
1645	Geraghty, Jake	19	1	2	89	44.50	57.00	4.68	, -	-	
1634	Weise, Matthew. S.	12	0	1	47	47.00	72.00	3.92	,	-	
1418	Bhandari, Danny	9	0	1	52	52.00	54.00	5.78	,	-	
1614	Allcock,Peter.M.	15	2	1	55	55.00	90.00	3.67	•	-	
978	Vonwiller, Benjamin. M.	17	2	1	59	59.00	102.00	3.47	1 / 28	-	

1642	Clark,Benjamin.G.	14	0	1	70	70.00	84.00	5.00	1 / 54	_
1631	Azhar, Ashlee.B.	10	0	1	70	70.00	60.00	7.00	1 / 54	-
1209	Dennis, Gregory. M.	16.4	0	1	92	92.00	100.00	5.52	1 / 54	-
412	Hayward, Matthew. W.	9	2	0	34	-	-	3.78	0 / 34	-
1622	Roche, Jordan. M.	2	0	0	8	-	-	4.00	0 / 8	-
1578	Bridges, Scott. A.	3	0	0	15	-	-	5.00	0 / 15	-
1641	Garland, Matthew	6	0	0	33	-	-	5.50	0 / 33	-
1635	Creed, Murray. W.	5	0	0	30	-	-	6.00	0 / 30	-
1527	Bennett, Mark. C.	1	0	0	6	-	-	6.00	0 / 6	-
1499	Janzen, Nicholas. R.	1.4	0	0	12	-	-	7.20	0 / 12	-
	Absent			1						
	Extras				253					
	Difference				6					

PARTNERSHIPS

Combined Club Statistics 2003/2004 (All Grades & Competitions)

Wkt	Rd	In	Gr	Opp.	Bat 1	Sc	Bat 2	Sc	P/S
1st	13	1	5	Western Suburbs	Beach, Adam.M.	67	Bennett, Robert. J.	69	134
2nd	8	1	2	Bankstown	Hoare,Todd.J.	87	Kirby, William. A.	86	99
3rd	3	1	3	North Sydney	Creed, Murray. W.	110	Foster, Ian. C.	197	250
3rd	11	1	5	UTS-Balmain	Azhar, Ashlee.B.	200	Robson, Samuel. D.	53*	220
3rd	15	1	1	Hawkesbury	Christian, Daniel. T.	106	Creed, Murray. W.	104	207
3rd	9	1	4	Blacktown	Braid, Alexander.R.	72	Jebb,David.C.	131	132
3rd	1	1	5	Parramatta	Castle, Craig.L.	59*	Mitchell, Peter. B.	66*	121*
3rd	6	1	1	St.George	Carson, David. J.	59	Christian, Daniel. T.	120	119
3rd	4	1	2	Northern Districts	Bhandari,Danny	113	Leahy, Mark. C.	65	106
4th	3	2	6	South Sydney	Schroder, Daniel.S.	67	Weise, Matthew.S.	83	102
5th	7	1	5	Eastern Suburbs	Hood, Timothy. A.L.	121*	Robson, Samuel. D.	52*	178*
5th	2	1	1	Mosman	Elliott, Michael. R.	59	Watson, Michael. G.	96	155
5th	GS5	1	GS	Campbelltown-Camden	Jayanetti,Randy	84	Winder, Adam	56	123
5th	6	1	1	St.George	Christian, Daniel. T.	120	Elliott, Michael. R.	96	120
6th	4	1	4	Northern Districts	Dennis, Gregory. M.	115	Fleming, Tallaesen	105	112
6th	13	1	4	Western Suburbs	Fleming, Tallaesen	86	Mitchell, Peter. B.	26	102
7th	5	1	2	Penrith	Buckett, Timothy. F.	59	Mohideen, Sohail. A.	56*	90
8th	13	1	1	Western Suburbs	Elliott, Michael. R.	131*	Zehner, Eric. J.W.	50*	142*
8th	14	1	4	Randwick-Petersham	Mitchell,Peter.B.	47	Ross, David.W.	58	113
9th	12	1	3	Campbelltown-Camden	Cowan, Simon. J.	21	Dixon, James. S.	99*	74
10th	4	1	3	Northern Districts	Taylor,Lachlan.R.	61*	Vonwiller, Benjamin. M.	8*	72*

Analysis By Wicket

Wkt	Inn	No	Runs	Avge	
1st	111	3	3061	28.34	
2nd	108	1	2286	21.36	
3rd	107	5	3665	35.93	
4th	101	-	1888	18.69	
5th	101	4	2733	28.18	
6th	97	6	1905	20.93	
7th	91	2	1464	16.45	
8th	87	7	1655	20.69	
9th	79	4	1030	13.73	
10th	72	10	861	13.89	

<u>PARTNERSHIPS - MOST SUCCESSFUL PARTNER'S</u> <u>Combined Club Statistics 2003/2004 (All Grades & Competitions)</u>

Bat 1	Bat 2	Ins	NO	Highest P/ship	Total Runs	Avge
D.T.Christian	M.W.O'Connor	11	-	91	373	33.91
T.J.Hoare	W.A.Kirby	6	-	99	335	55.83
D.T.Christian	M.W.Creed	3	-	207	317	105.67
R.A.Kirby	A.I.Stuart	9	-	61	267	29.67
D.Bhandari	D.J.Carson	12	1	74	264	24.00
M.W.Creed	I.C.Foster	2	_	250	263	131.50
D.T.Christian	M.R.Elloitt	5	_	120	232	46.40
D.J.Carson	D.T.Christian	5	_	119	227	45.40
D.J.Carson	M.G.Watson	10	_	76	226	22.60
A.B.Azhar	S.D.Robson	1	_	220	220	220.00
P.W.Carson	J.R.F.Day	6	2	70	220	55.00
D.T.Christian	M.G.Watson	8	_	69	215	26.88
S.A.Bridges	P.W.Carson	3	_	77	190	63.33
C.W.Jameson	D.C.Jebb	5	_	89	189	37.80
G.M.Dennis	T.Fleming	2	_	112	183	91.50
P.Harris	A.C.Jones	5	_	64	182	36.40
D.Bhandari	M.C.Leahy	5	-	106	181	36.20
T.A.L.Hood	S.D.Robson	2		178*	179	179.00
		4	1	52		
I.C.Foster	T.J.Hoare	10	-		178	44.50
W.A.Kirby	M.C.Leahy			66	162	16.20
M.R.Elliott	R.S.Ferley	6	1	75 155	161	32.20
M.R.Elliott	M.G.Watson	1	-	155	155	155.00
S.J.Cowan	R.A.Dooley	4	-	50	154	38.50
D.Bhandari	M.G.Watson	5	-	40	147	29.40
J.G.Robson	S.D.Robson	6	-	56	145	24.17
G.M.Dennis	C.P.Maxwell	5	-	59	143	28.60
R.J.Bennett	D.C.Jebb	7	1	34	142	23.67
M.R.Elliott	E.J.W.Zehner	1	1	142*	142	-
R.S.Ferley	M.W.O'Connor	6	-	44	139	23.17
A.M.Beach	R.J.Bennett	1	-	134	134	134.00
A.R.Braid	D.C.Jebb	1	-	132	132	132.00
K.Danenbergsons	R.S.Ferley	3	-	51	128	42.67
S.R.Spears	A.Winder	5	-	57	128	25.60
D.S.Schroder	M.S.Weise	2	-	102	127	63.50
D.T.Christian	R.S.Ferley	5	-	72	124	24.80
R.Jayanetti	A.Winder	1	-	123	123	123.00
C.L.Castle	P.B.Mitchell	2	1	121*	122	122.00
D.Bhandari	T.J.Hoare	2	-	66	121	60.50
J.S.Dixon	O.W.Higgins	3	-	73	119	39.67
G.M.Dennis	B.D.Tate	3	-	45	115	38.33
S.A.Bridges	O.W.Higgins	3	-	72	114	38.00
P.B.Mitchell	D.W.Ross	1	-	113	113	113.00
I.C.Foster	O.W.Higgins	5	1	60	111	27.75
T.F.Buckett	D.C.Jebb	2	-	91	110	55.00
T.F.Buckett	S.A.Mohideen	2	1	90	109	109.00
D.Bhandari	W.A.Kirby	4	-	54	109	27.25
M.R.Elliott	M.W.O'Connor	8	1	35	109	15.57
R.S.Ferley	A.M.Neilan	5	-	52	107	21.40
A.B.Azhar	N.Kader	3	-	57	106	35.33
K.R.J.Bingham	K.Danenbergsons	3	-	52	105	35.00
R.Jayanetti	S.R.Spears	5	-	40	104	20.80
T.Fleming	P.B.Mitchell	1	_	102	102	102.00
K.R.J.Bingham	W.A.Kirby	4	_	88	102	25.50
D.J.Carson	M.R.Elloitt	4	_	64	101	25.25
-	1	1 -		-	-	=

PLAYER OF THE YEAR POINTS 2003/2004

PLAYER OF THE YEAR PONTS - 2003/2004

Practice Presented Property Property	Player		Atter	ndance		Atter	ıdance		On - I	Field	Total
Christian, Daniel, T. 8 80.0 80 37 92.5 370 1344 15 89.60 1794			Pract	tice - Pre-s	eason	Pra	ctice - Dur				POY
Buckett, Timothy, F.		No.	%	Points	No.	%	Points	Points	Mts	Avge	Points
Discon, James.S. 10 100.0 100 38 95.0 380 1122 15 74.80 1602 Ferley, Robert.S. 0 0.0 0 29 72.5 290 1259 13 96.85 1549 Nelian, Andrew.M. 6 60.0 60 28 70.0 280 1095 15 73.00 1435 Stephen, Darren, J. 4 40.0 40 24 60.0 240 1075 11 97.73 1355 Bingham, Kenneth, R.J. 3 30.0 30 35 87.5 350 966 15 80.40 1316 Thomas, Christopher, M. 9 90.0 90 27 67.5 270 918 15 61.20 1278 Creed, Murray, W. 1 10.0 10 24 60.0 240 1005 14 76.07 12278 Creed, Murray, W. 1 10.0 10 24 60.0 240 1005 14 76.07 1225 Carson, David, J. 8 80.0 80 33 82.5 330 830 15 53.33 1240 Carson, David, J. 8 80.0 80 27 67.5 270 875 12 72.92 1225 Day, James, R.F. 6 60.0 60 17 42.5 170 982 15 66.47 1212 Day, James, R.F. 6 60.0 60 17 42.5 170 982 15 65.47 1212 Day, James, R.F. 6 60.0 60 17 42.5 170 982 15 65.59 1199 Jebb, David, C. 10 100.0 100 39 97.5 390 690 15 46.00 Cowan, Simon, J. 7 70.0 70 29 72.5 290 839 15 55.93 1199 Jebb, David, C. 10 100.0 100 39 97.5 390 690 15 46.00 1180 Cahener, Fire, J.W. 3 30.0 30 27 67.5 270 878 15 58.53 1178 Bhandari, Danny 8 80.0 80 28 70.0 280 803 15 53.53 1163 Kirby, William, A. 1 10.0 10 35 87.5 350 80 80 15 50.53 1138 Taylor, Lachlan, R. 2 20.0 20 9 22.5 90 1020 15 46.90 Maxwell, Craig, P. 7 70.0 70 26 65.0 260 731 14 52.21 1061 Maxmell, Craig, P. 7 70.0 70 26 65.0 260 731 14 52.21 1061 Maxmell, Dieter, B. 5 50.0 50 13 32.5 130 803 14 57.36 993 Mitchell, Peter, B. 5 50.0 50 7 17.5 70 818 14 67.9 994 Mitchell, Peter, B. 5 50.0 50 7 17.5 70 818 14	Christian, Daniel.T.	8	80.0	80	37	92.5	370	1344	15	89.60	1794
Ferley,Robert.S. 0 0.0 0.0 0.9 29 72.5 290 1259 13 96.85 1549 Nellan,Andrew.M. 6 60.0 60 28 70.0 280 1095 15 73.00 1435 Stephen,Darren.J. 4 40.0 40 24 60.0 240 10075 11 97.73 1355 1358 1349 1348	Buckett, Timothy. F.	4	40.0	40	10	25.0	100	1649	14	117.79	1789
Neilan_Andrew.M.	Dixon, James. S.	10	100.0	100	38	95.0	380	1122	15	74.80	1602
Stephen, Darren, J. 4 40,0 40 24 60,0 240 1075 11 97.73 1355 Bingham, Kenneth, R.J. 3 30,0 30 35 87.5 350 956 15 63.73 1336 Smith, Roger, T. 6 60,0 60 5 12.5 50 1206 15 63.73 1336 Smith, Roger, T. 6 60,0 60 5 12.5 50 1206 15 63.73 1336 Smith, Roger, T. 6 60,0 60 5 12.5 50 1206 15 63.73 1336 Smith, Roger, T. 6 60,0 60 27 67.5 270 918 15 61.20 1278 Creed, Murray, W. 1 10,0 10 24 60,0 240 1023 12 85.25 1273 Robson, Samuel, D. 5 50,0 50 14 35.0 140 1065 14 76,07 1225 Carson, David, J. 8 80,0 80 33 82.5 330 830 15 55.33 1240 Serov, Paul 8 80,0 80 33 82.5 330 830 15 55.33 1240 Serov, Paul 8 80,0 80 27 67.5 270 878 15 55.47 1212 Dooley, Robert, A. 4 40,0 40 35 87.5 350 816 15 54.40 1206 Cowan, Simon, J. 7 70,0 70 29 72.5 290 839 15 54.60 1180 226h, David, C. 10 100,0 100 39 97.5 390 690 15 46.00 1180 226h, David, C. 10 100,0 100 39 97.5 390 690 15 46.00 1180 226h, David, C. 10 100,0 100 34 85.0 340 788 15 55.53 1178 1894 1784 1894	Ferley, Robert.S.	0	0.0	0	29	72.5	290	1259	13	96.85	1549
Bingham, Kenneth, R.J. 3 30.0 30 35 87.5 350 956 15 63.73 1336 Smith, Roger, T. 6 60.0 60 5 12.5 50 1206 15 80.40 1316 Creed, Murray-W. 1 10.0 10 24 60.0 240 1023 12 825 1273 Carson, David, J. 8 80.0 80 33 82.5 330 830 15 55.33 1240 Serov, Paul 8 80.0 80 27 67.5 270 875 12 72.92 1225 Dooley, Robert-A. 4 40.0 40 35 87.5 350 816 15 54.40 1206 Cowan, Simon, J. 7 70.0 70 29 72.5 290 839 15 55.93 1190 Ebb David-C. 10 100.0 100 30 37.5 390 690 15<	Neilan, Andrew.M.	6	60.0	60	28	70.0	280	1095	15	73.00	1435
Bingham, Kenneth, R.J. 3 30.0 30 35 87.5 350 956 15 63.73 1336 Smith, Roger, T. 6 60.0 60 5 12.5 50 1206 15 80.40 1316 Creed, Murray-W. 1 10.0 10 24 60.0 240 1023 12 825 1273 Carson, David, J. 8 80.0 80 33 82.5 330 830 15 55.33 1240 Serov, Paul 8 80.0 80 27 67.5 270 875 12 72.92 1225 Dooley, Robert-A. 4 40.0 40 35 87.5 350 816 15 54.40 1206 Cowan, Simon, J. 7 70.0 70 29 72.5 290 839 15 55.93 1190 Ebb David-C. 10 100.0 100 30 37.5 390 690 15<	Stephen, Darren. J.	4	40.0	40	24	60.0	240	1075	11	97.73	1355
Smith, Roger, T. 6 60.0 60 5 12.5 50 1206 15 80.40 1316 Thomas, Christopher, M. 9 90.0 90 27 67.5 270 1918 15 61.00 1278 Creed, Murray, W. 1 10.0 10 24 60.0 240 1023 12 85.25 1273 Robson, Samuel, D. 5 50.0 50 14 35.0 140 1065 14 76.07 1255 Carson, David, J. 8 80.0 80 33 82.5 330 830 15 55.33 1240 Serov, Paul 8 80.0 80 27 67.5 270 875 12 72.92 122 Dooley, Robert, A. 4 40.0 40 35 87.5 350 816 15 56.47 1212 Dooley, Robert, A. 10 100.0 100 39 97.5 390 690	-	3	30.0	30	35	87.5	350	956	15	63.73	1336
Creed, Murray, W. 1 10.0 10 24 60.0 240 1023 12 85.25 1273 Robson, Samuel, D. 5 50.0 50 14 35.0 140 1065 14 56.07 125 Carson, David, J. 8 80.0 80 33 83.33 83.0 15 55.33 1240 Serov, Paul 8 80.0 80 27 67.5 270 875 12 72.92 1225 Dooley, Robert, A. 4 40.0 40 35 85.75 350 816 15 54.0 1206 Cowan, Simon, J. 7 70.0 70 29 72.5 290 839 15 55.93 1199 Jebb, David, C. 10 100.0 100 39 97.5 390 600 15 46.00 1180 Zehner, Eric J.W. 3 330.0 30 22 70.0 75.2 270 878		6	60.0	60	5	12.5	50	1206	15	80.40	1316
Creed, Murray, W. 1 10.0 10 24 60.0 240 1023 12 85.25 1273 Robson, Samuel, D. 5 50.0 50 14 35.0 140 1065 14 56.07 125 Carson, David, J. 8 80.0 80 33 83.33 83.0 15 55.33 1240 Serov, Paul 8 80.0 80 27 67.5 270 875 12 72.92 1225 Dooley, Robert, A. 4 40.0 40 35 85.75 350 816 15 54.0 1206 Cowan, Simon, J. 7 70.0 70 29 72.5 290 839 15 55.93 1199 Jebb, David, C. 10 100.0 100 39 97.5 390 600 15 46.00 1180 Zehner, Eric J.W. 3 330.0 30 22 70.0 75.2 270 878	Thomas, Christopher. M.	9	90.0	90	27	67.5	270	918	15	61.20	1278
Robson,Samuel.D. 5 50.0 50 14 35.0 140 1065 14 76.07 1255 Carson,David.J. 8 80.0 80 33 82.5 330 15 55.33 1240 Serov,Paul 8 80.0 80 27 67.5 270 875 12 72.92 1225 Dooley,Robert.A. 4 40.0 40 35 87.5 350 816 15 54.40 1206 Cowan,Simon,J. 7 70.0 70 29 72.5 290 839 15 55.93 1199 Jebb,David.C. 10 100.0 100 39 97.5 390 60 15 46.00 1180 Zehner,Eric,J.W. 3 30.0 80 28 70.0 280 803 15 55.53 1178 Bhandari,Danny 8 80.0 80 28 70.0 20 80 102.0 15	Creed, Murray. W.	1	10.0	10	24	60.0	240	1023	12	85.25	1273
Serov,Paul 8 80.0 80 27 67.5 270 875 12 72.92 1225 Day,James,R.F. 6 60.0 60 17 42.5 170 982 15 65.47 1212 Dooley,Robert.A. 4 40.0 40 35 87.5 350 816 15 54.40 1206 Cowan,Simon.J. 7 70.0 70 29 72.5 290 839 15 55.93 11199 Jebb,David.C. 10 100.0 100 39 97.5 390 690 15 46.00 1180 Zehner,Eric,J.W. 3 30.0 30 27 67.5 270 878 15 58.53 1178 Bhandari,Damny 8 80.0 80 28 70.0 280 803 15 58.53 1178 Maxwell,Craig 7 70.0 70 26 65.0 20.0 70 10 <	-	5	50.0	50	14	35.0	140	1065	14	76.07	1255
Day, James, R.F.	Carson, David. J.	8	80.0	80	33	82.5	330	830	15	55.33	1240
Day, James, R.F.	Serov,Paul	8	80.0	80	27	67.5	270	875	12	72.92	1225
Dooley,Robert.A. 4 40.0 40 35 87.5 350 816 15 54.40 1206 Cowan,Simon,J. 7 70.0 70 29 72.5 290 839 15 55.93 1199 Jebb, David.C. 10 100.0 100 39 97.5 390 690 15 56.90 1180 Zehner, Eric,J.W. 3 30.0 30 27 67.5 270 878 15 58.53 1178 Bhandari, Danny 8 80.0 80 28 70.0 280 803 15 53.53 1163 Kirby, William, A. 1 10.0 10 34 85.0 340 788 15 52.53 1138 Taylor, Lachlan, R. 2 20.0 20 9 22.5 90 1020 15 68.00 1130 Maxwell, Craig, P. 7 70.0 70 26 65.0 260 731 <t< td=""><td></td><td>6</td><td>60.0</td><td>60</td><td>17</td><td>42.5</td><td>170</td><td>982</td><td>15</td><td>65.47</td><td>1212</td></t<>		6	60.0	60	17	42.5	170	982	15	65.47	1212
Cowan, Simon J. 7 70.0 70 29 72.5 290 839 15 55.93 1199 Jebb, David. C. 10 100.0 100 39 97.5 390 690 15 46.00 1180 Zehner, Eric, J.W. 3 30.0 30 27 67.5 270 878 15 58.53 1178 Bhandari, Danny 8 80.0 80 28 70.0 280 803 15 53.53 1163 Kirby, William. A. 1 10.0 10 34 85.0 340 788 15 52.53 1138 Taylor, Lachlan. R. 2 20.0 20 9 22.5 90 1020 15 68.00 1130 Azhar, Ashlee. B. 4 40.0 40 35 87.5 350 667 12 55.58 1057 Higgins, Oliver. W. 6 60.0 60 27 67.5 270 671	•	4						816	15	54.40	1206
Jebb, David. C. 10 100.0 100.0 39 97.5 390 690 15 46.00 1180 Zehner, Eric, J.W. 3 30.0 30 27 67.5 270 878 15 58.53 1178 Bhandari, Danny 8 80.0 80 28 70.0 280 803 15 53.53 1163 Kirby, William, A. 1 10.0 10 34 85.0 340 788 15 52.53 1138 Taylor, Lachlan, R. 2 20.0 20 9 22.5 90 1020 15 68.00 1130 Maxwell, Craig, P. 7 70.0 70 26 65.0 260 731 14 52.21 1061 Azhar, Ashlee, B. 4 40.0 40 35 87.5 350 667 12 44.73 1001 Stark, Robert, W. 2 20.0 20 0 0.0 0 979	-	7	70.0	70	29	72.5	290	839	15	55.93	1199
Zehner, Eric J. W. 3 30.0 30 27 67.5 270 878 15 58.53 1178 Bhandari, Danny 8 80.0 80 28 70.0 280 803 15 53.53 1163 Kirby, William, A. 1 10.0 10 34 85.0 340 788 15 52.53 1138 Taylor, Lachlan, R. 2 20.0 20 9 22.5 90 1020 15 68.00 1130 Maxwell, Craig, P. 7 70.0 70 26 65.0 260 731 14 52.21 1061 Azhar, Ashlee, B. 4 40.0 40 35 87.5 350 667 12 55.58 1057 Higgins, Oliver, W. 6 60.0 60 27 67.5 270 671 15 44.73 1001 Stark, Robert, W. 2 20.0 50 13 32.5 130 803		10		100				690	15	46.00	1180
Kirby, William.A. 1 10.0 10 34 85.0 340 788 15 52.53 1138 Taylor, Lachlan.R. 2 20.0 20 9 22.5 90 1020 15 68.00 1130 Maxwell, Craig.P. 7 70.0 70 26 65.0 260 731 14 52.21 1061 Azhar, Ashlee.B. 4 40.0 40 35 87.5 350 667 12 55.58 1057 Higgins, Oliver.W. 6 60.0 60 27 67.5 270 671 15 44.73 1001 Stark, Robert.W. 2 20.0 20 0 0.0 0 97.9 10 97.90 999 Billiott, Michael, R. 4 40.0 40 25 62.5 250 704 15 46.93 994 Mitchell, Peter.B. 5 50.0 50 73 30 597 15 <td< td=""><td></td><td>3</td><td></td><td></td><td></td><td></td><td></td><td>878</td><td>15</td><td>58.53</td><td>1178</td></td<>		3						878	15	58.53	1178
Kirby, William.A. 1 10.0 10 34 85.0 340 788 15 52.53 1138 Taylor, Lachlan.R. 2 20.0 20 9 22.5 90 1020 15 68.00 1130 Maxwell, Craig.P. 7 70.0 70 26 65.0 260 731 14 52.21 1061 Azhar, Ashlee.B. 4 40.0 40 35 87.5 350 667 12 55.58 1057 Higgins, Oliver.W. 6 60.0 60 27 67.5 270 671 15 44.73 1001 Stark, Robert.W. 2 20.0 20 0 0.0 0 97.9 10 97.90 999 Billiott, Michael, R. 4 40.0 40 25 62.5 250 704 15 46.93 994 Mitchell, Peter.B. 5 50.0 50 73 30 597 15 <td< td=""><td>•</td><td>8</td><td></td><td></td><td></td><td></td><td></td><td></td><td>15</td><td></td><td>1163</td></td<>	•	8							15		1163
Taylor, Lachlan. R. 2 20.0 20 9 22.5 90 1020 15 68.00 1130 Maxwell, Craig. P. 7 70.0 70 26 65.0 260 731 14 52.21 1061 Azhar, Ashlee. B. 4 40.0 40 35 87.5 350 667 12 55.58 1057 Higgins, Oliver. W. 6 60.0 60 27 67.5 270 671 15 44.73 1001 Stark, Robert. W. 2 20.0 20 0 0.0 0 979 10 97.90 999 Elliott, Michael. R. 4 40.0 40 25 62.5 250 704 15 46.93 994 Mitchell, Peter. B. 5 50.0 50 13 32.5 130 803 14 57.36 983 Mann, David. L. 7 70.0 70 30 75.0 300 597	5										
Maxwell,Craig.P. 7 70.0 70 26 65.0 260 731 14 52.21 1061 Azhar,Ashlee,B. 4 40.0 40 35 87.5 350 667 12 55.58 1057 Higgins,Oliver,W. 6 60.0 60 27 67.5 270 671 15 44.73 1001 Stark,Robert,W. 2 20.0 20 0 0.0 0 979 10 97.90 999 Billiott,Michael,R. 4 40.0 40 25 62.5 250 704 15 46.93 994 Mitchell,Peter,B. 5 50.0 50 13 32.5 130 803 14 57.36 983 Mann,David,L. 7 70.0 70 30 75.0 300 597 15 39.80 967 Kirby,Robert,A. 1 10.0 10 21 52.5 210 735 12	3 .									68.00	
Azhar, Ashlee, B. 4 40.0 40 35 87.5 350 667 12 55.58 1057 Higgins, Oliver, W. 6 60.0 60 27 67.5 270 671 15 44.73 1001 Stark, Robert, W. 2 20.0 20 0 0.0 0 979 10 97.90 999 Elliott, Michael, R. 4 40.0 40 25 62.5 250 704 15 46.93 994 Mitchell, Peter, B. 5 50.0 50 13 32.5 130 803 14 57.36 983 Man, David, L. 7 70.0 70 30 75.0 300 597 15 39.80 967 Kirby, Robert, A. 1 10.0 10 21 52.5 210 735 12 61.25 955 O'Connor, Mitchell, W. 0 0.0 0 29 72.5 290 655 <	-						260	731	14		1061
Higgins,Oliver.W. 6 60.0 60 27 67.5 270 671 15 44.73 1001 Stark,Robert.W. 2 20.0 20 0 0.0 0 979 10 97.90 999 Elliott,Michael.R. 4 40.0 40 25 62.5 250 704 15 46.93 994 Mitchell,Peter.B. 5 50.0 50 13 32.5 130 803 14 57.36 983 Mann,David.L. 7 70.0 70 30 75.0 300 597 15 39.80 967 Kirby,Robert.A. 1 10.0 10 21 52.5 210 735 12 61.25 955 O'Connor,Mitchell.W. 0 0.0 0 29 72.5 290 655 14 46.79 945 Tate,Benjamin.D. 9 90.0 90 30 75.0 300 551 15	ĕ	4		40				667	12		
Stark,Robert.W. 2 20.0 20 0 0.0 0 979 10 97.90 999 Elliott,Michael.R. 4 40.0 40 25 62.5 250 704 15 46.93 994 Mitchell,Peter.B. 5 50.0 50 13 32.5 130 803 14 57.36 983 Mann,David.L. 7 70.0 70 30 75.0 300 597 15 39.80 967 Kirby,Robert.A. 1 10.0 10 21 52.5 210 735 12 61.25 955 O'Connor,Mitchell.W. 0 0.0 0 29 72.5 290 655 14 46.79 945 Tate,Benjamin.D. 9 90.0 90 30 75.0 300 551 15 36.73 941 Appleton.Mark.S. 5 50.0 50 7 17.5 70 818 14		6						671			
Elliott, Michael.R. 4 40.0 40 25 62.5 250 704 15 46.93 994 Mitchell, Peter.B. 5 50.0 50 13 32.5 130 803 14 57.36 983 Mann, David.L. 7 70.0 70 30 75.0 300 597 15 39.80 967 Kirby, Robert.A. 1 10.0 10 21 52.5 210 735 12 61.25 955 O'Connor, Mitchell.W. 0 0.0 0 29 72.5 290 655 14 46.79 945 Tate, Benjamin.D. 9 90.0 90 30 75.0 300 551 15 36.73 941 Appleton. Mark.S. 5 50.0 50 7 17.5 70 818 14 58.43 938 Dennis, Gregory. M. 0 0.0 0 7 17.5 70 854 13 <td></td> <td>2</td> <td></td> <td></td> <td></td> <td></td> <td></td> <td>979</td> <td></td> <td></td> <td></td>		2						979			
Mitchell,Peter.B. 5 50.0 50 13 32.5 130 803 14 57.36 983 Mann,David.L. 7 70.0 70 30 75.0 300 597 15 39.80 967 Kirby,Robert.A. 1 10.0 10 21 52.5 210 735 12 61.25 955 O'Connor,Mitchell.W. 0 0.0 0 29 72.5 290 655 14 46.79 945 Tate,Benjamin.D. 9 90.0 90 30 75.0 300 551 15 36.73 941 Appleton.Mark.S. 5 50.0 50 7 17.5 70 818 14 58.43 938 Dennis,Gregory.M. 0 0.0 0 7 17.5 70 854 13 65.69 924 Fuss,Gary 0 0.0 0 13 32.5 130 792 8 99.00<			40.0	40	25	62.5	250	704	15	46.93	994
Mann, David. L. 7 70.0 70 30 75.0 300 597 15 39.80 967 Kirby, Robert. A. 1 10.0 10 21 52.5 210 735 12 61.25 955 O'Connor, Mitchell. W. 0 0.0 0 29 72.5 290 655 14 46.79 945 Tate, Benjamin. D. 9 90.0 90 30 75.0 300 551 15 36.73 941 Appleton. Mark. S. 5 50.0 50 7 17.5 70 818 14 58.43 938 Dennis, Gregory. M. 0 0.0 0 7 17.5 70 854 13 65.69 924 Fuss, Gary 0 0.0 0 13 32.5 130 792 8 99.00 922 Maroulis, Jim 6 60.0 60 9 22.5 90 770 9		5	50.0	50	13	32.5	130	803	14	57.36	983
Kirby, Robert. A. 1 10.0 10 21 52.5 210 735 12 61.25 955 O'Connor, Mitchell.W. 0 0.0 0 29 72.5 290 655 14 46.79 945 Tate, Benjamin.D. 9 90.0 90 30 75.0 300 551 15 36.73 941 Appleton.Mark.S. 5 50.0 50 7 17.5 70 818 14 58.43 938 Dennis, Gregory.M. 0 0.0 0 7 17.5 70 854 13 65.69 924 Fuss, Gary 0 0.0 0 13 32.5 130 792 8 99.00 922 Maroulis, Jim 6 60.0 60 9 22.5 90 770 9 85.56 920 Lucas, Mark.S. 10 100.0 100 40 100.0 377 13 29.00											
O'Connor, Mitchell.W. 0 0.0 0 29 72.5 290 655 14 46.79 945 Tate, Benjamin.D. 9 90.0 90 30 75.0 300 551 15 36.73 941 Appleton.Mark.S. 5 50.0 50 7 17.5 70 818 14 58.43 938 Dennis, Gregory.M. 0 0.0 0 7 17.5 70 854 13 65.69 924 Fuss, Gary 0 0.0 0 13 32.5 130 792 8 99.00 922 Maroulis, Jim 6 60.0 60 9 22.5 90 770 9 85.56 920 Lucas, Mark.S. 10 100.0 100 40 100.0 377 13 29.00 877 Kachor, David.M. 7 70.0 70 21 52.5 210 596 14 42.57 8		1						735	12		955
Tate, Benjamin. D. 9 90.0 90 30 75.0 300 551 15 36.73 941 Appleton. Mark. S. 5 50.0 50 7 17.5 70 818 14 58.43 938 Dennis, Gregory. M. 0 0.0 0 7 17.5 70 854 13 65.69 924 Fuss, Gary 0 0.0 0 13 32.5 130 792 8 99.00 922 Maroulis, Jim 6 60.0 60 9 22.5 90 770 9 85.56 920 Lucas, Mark. S. 10 100.0 100 40 100.0 400 377 13 29.00 877 Kachor, David. M. 7 70.0 70 21 52.5 210 596 14 42.57 876 Fleming, Tallaesen 4 40.0 40 0 0.0 0 815 11 74	-	0						655	14		945
Appleton.Mark.S. 5 50.0 50 7 17.5 70 818 14 58.43 938 Dennis,Gregory.M. 0 0.0 0 7 17.5 70 854 13 65.69 924 Fuss,Gary 0 0.0 0 13 32.5 130 792 8 99.00 922 Maroulis,Jim 6 60.0 60 9 22.5 90 770 9 85.56 920 Lucas,Mark.S. 10 100.0 100 40 100.0 400 377 13 29.00 877 Kachor,David.M. 7 70.0 70 21 52.5 210 596 14 42.57 876 Fleming,Tallaesen 4 40.0 40 0 0.0 0 815 11 74.09 855 Zafar,Omar.M. 7 70.0 70 9 22.5 90 694 15 46.27 <		9									
Dennis,Gregory.M. 0 0.0 0 7 17.5 70 854 13 65.69 924 Fuss,Gary 0 0.0 0 13 32.5 130 792 8 99.00 922 Maroulis,Jim 6 60.0 60 9 22.5 90 770 9 85.56 920 Lucas,Mark.S. 10 100.0 100 40 100.0 400 377 13 29.00 877 Kachor,David.M. 7 70.0 70 21 52.5 210 596 14 42.57 876 Fleming, Tallaesen 4 40.0 40 0 0.0 0 815 11 74.09 855 Zafar,Omar.M. 7 70.0 70 9 22.5 90 694 15 46.27 854 Hoare,Todd.J. 3 30.0 30 2 5.0 20 801 14 57.21		5		50							938
Fuss, Gary 0 0.0 0 13 32.5 130 792 8 99.00 922 Maroulis, Jim 6 60.0 60 9 22.5 90 770 9 85.56 920 Lucas, Mark.S. 10 100.0 100 40 100.0 400 377 13 29.00 877 Kachor, David.M. 7 70.0 70 21 52.5 210 596 14 42.57 876 Fleming, Tallaesen 4 40.0 40 0 0.0 0 815 11 74.09 855 Zafar, Omar.M. 7 70.0 70 9 22.5 90 694 15 46.27 854 Hoare, Todd.J. 3 30.0 30 2 5.0 20 801 14 57.21 851 Leahy, Mark.C. 4 40.0 40 22 55.0 220 590 15 39.33	* *	0			7						
Maroulis, Jim 6 60.0 60 9 22.5 90 770 9 85.56 920 Lucas, Mark.S. 10 100.0 100 40 100.0 400 377 13 29.00 877 Kachor, David.M. 7 70.0 70 21 52.5 210 596 14 42.57 876 Fleming, Tallaesen 4 40.0 40 0 0.0 0 815 11 74.09 855 Zafar, Omar.M. 7 70.0 70 9 22.5 90 694 15 46.27 854 Hoare, Todd.J. 3 30.0 30 2 5.0 20 801 14 57.21 851 Leahy, Mark.C. 4 40.0 40 22 55.0 220 590 15 39.33 850 Maguire, Peter. H. 6 60.0 60 17 42.5 170 609 11 56.36											
Lucas,Mark.S. 10 100.0 100 40 100.0 400 377 13 29.00 877 Kachor,David.M. 7 70.0 70 21 52.5 210 596 14 42.57 876 Fleming,Tallaesen 4 40.0 40 0 0.0 0 815 11 74.09 855 Zafar,Omar.M. 7 70.0 70 9 22.5 90 694 15 46.27 854 Hoare,Todd.J. 3 30.0 30 2 5.0 20 801 14 57.21 851 Leahy,Mark.C. 4 40.0 40 22 55.0 220 590 15 39.33 850 Maguire,Peter.H. 6 60.0 60 17 42.5 170 620 11 56.36 850 Robson,James.G. 2 20.0 20 0 0.0 0 821 14 58.64 841 Stuart,Alexander.I. 4 40.0 40 13 32.5	. 3	6		60							
Kachor, David.M. 7 70.0 70 21 52.5 210 596 14 42.57 876 Fleming, Tallaesen 4 40.0 40 0 0.0 0 815 11 74.09 855 Zafar, Omar, M. 7 70.0 70 9 22.5 90 694 15 46.27 854 Hoare, Todd, J. 3 30.0 30 2 5.0 20 801 14 57.21 851 Leahy, Mark, C. 4 40.0 40 22 55.0 220 590 15 39.33 850 Maguire, Peter, H. 6 60.0 60 17 42.5 170 620 11 56.36 850 Robson, James, G. 2 20.0 20 0 0.0 0 821 14 58.64 841 Stuart, Alexander, I. 4 40.0 40 17 42.5 170 609 11 55.36 819 Danenbergsons, Karl 4 40.0 40 13		10							13		
Fleming, Tallaesen 4 40.0 40 0 0.0 0 815 11 74.09 855 Zafar, Omar. M. 7 70.0 70 9 22.5 90 694 15 46.27 854 Hoare, Todd. J. 3 30.0 30 2 5.0 20 801 14 57.21 851 Leahy, Mark. C. 4 40.0 40 22 55.0 220 590 15 39.33 850 Maguire, Peter. H. 6 60.0 60 17 42.5 170 620 11 56.36 850 Robson, James. G. 2 20.0 20 0 0.0 0 821 14 58.64 841 Stuart, Alexander. I. 4 40.0 40 17 42.5 170 609 11 55.36 819 Danenbergsons, Karl 4 40.0 40 13 32.5 130 597 14 42.64 767 Watson, Michael. G. 5 50.0 50 24											
Zafar,Omar.M. 7 70.0 70 9 22.5 90 694 15 46.27 854 Hoare,Todd.J. 3 30.0 30 2 5.0 20 801 14 57.21 851 Leahy,Mark.C. 4 40.0 40 22 55.0 220 590 15 39.33 850 Maguire,Peter.H. 6 60.0 60 17 42.5 170 620 11 56.36 850 Robson,James.G. 2 20.0 20 0 0.0 0 821 14 58.64 841 Stuart,Alexander.I. 4 40.0 40 17 42.5 170 609 11 55.36 819 Danenbergsons,Karl 4 40.0 40 13 32.5 130 597 14 42.64 767 Watson,Michael.G. 5 50.0 50 24 60.0 240 475 12 39.58 765 Ross,David.W. 2 20.0 20 10 25.0 </td <td></td> <td>4</td> <td></td> <td></td> <td></td> <td></td> <td></td> <td></td> <td></td> <td></td> <td></td>		4									
Hoare, Todd.J. 3 30.0 30 2 5.0 20 801 14 57.21 851 Leahy, Mark.C. 4 40.0 40 22 55.0 220 590 15 39.33 850 Maguire, Peter.H. 6 60.0 60 17 42.5 170 620 11 56.36 850 Robson, James.G. 2 20.0 20 0 0.0 0 821 14 58.64 841 Stuart, Alexander.I. 4 40.0 40 17 42.5 170 609 11 55.36 819 Danenbergsons, Karl 4 40.0 40 13 32.5 130 597 14 42.64 767 Watson, Michael.G. 5 50.0 50 24 60.0 240 475 12 39.58 765 Ross, David.W. 2 20.0 20 10 25.0 100 636 10 63.60 756	9										
Leahy, Mark. C. 4 40.0 40 22 55.0 220 590 15 39.33 850 Maguire, Peter. H. 6 60.0 60 17 42.5 170 620 11 56.36 850 Robson, James. G. 2 20.0 20 0 0.0 0 821 14 58.64 841 Stuart, Alexander. I. 4 40.0 40 17 42.5 170 609 11 55.36 819 Danenbergsons, Karl 4 40.0 40 13 32.5 130 597 14 42.64 767 Watson, Michael. G. 5 50.0 50 24 60.0 240 475 12 39.58 765 Ross, David. W. 2 20.0 20 10 25.0 100 636 10 63.60 756											
Maguire, Peter. H. 6 60.0 60 17 42.5 170 620 11 56.36 850 Robson, James. G. 2 20.0 20 0 0.0 0 821 14 58.64 841 Stuart, Alexander. I. 4 40.0 40 17 42.5 170 609 11 55.36 819 Danenbergsons, Karl 4 40.0 40 13 32.5 130 597 14 42.64 767 Watson, Michael. G. 5 50.0 50 24 60.0 240 475 12 39.58 765 Ross, David. W. 2 20.0 20 10 25.0 100 636 10 63.60 756											
Robson, James. G. 2 20.0 20 0 0.0 0 821 14 58.64 841 Stuart, Alexander. I. 4 40.0 40 17 42.5 170 609 11 55.36 819 Danenbergsons, Karl 4 40.0 40 13 32.5 130 597 14 42.64 767 Watson, Michael. G. 5 50.0 50 24 60.0 240 475 12 39.58 765 Ross, David. W. 2 20.0 20 10 25.0 100 636 10 63.60 756	•										
Stuart, Alexander. I. 4 40.0 40 17 42.5 170 609 11 55.36 819 Danenbergsons, Karl 4 40.0 40 13 32.5 130 597 14 42.64 767 Watson, Michael. G. 5 50.0 50 24 60.0 240 475 12 39.58 765 Ross, David. W. 2 20.0 20 10 25.0 100 636 10 63.60 756	o .										
Danenbergsons,Karl 4 40.0 40 13 32.5 130 597 14 42.64 767 Watson,Michael.G. 5 50.0 50 24 60.0 240 475 12 39.58 765 Ross,David.W. 2 20.0 20 10 25.0 100 636 10 63.60 756											
Watson, Michael. G. 5 50.0 50 24 60.0 240 475 12 39.58 765 Ross, David. W. 2 20.0 20 10 25.0 100 636 10 63.60 756											
Ross, David.W. 2 20.0 20 10 25.0 100 636 10 63.60 756											
, , , , , , , , , , , , , , , , , , ,	Cox,Timothy.D.	0	0.0	0	27	67.5	270	472	12	39.33	742

				_			-			_
Bridges, Scott. A.	0	0.0	0	8	20.0	80	633	10	63.30	713
Noble,Daniel.J.	6	60.0	60	14	35.0	140	501	12	41.75	701
Carson, Peter.W.	3	30.0	30	10	25.0	100	556	13	42.77	686
Langdon, Andrew.P.	0	0.0	0	0	0.0	0	630	12	52.50	630
Foster, Ian. C.	1	10.0	10	6	15.0	60	546	12	45.50	616
Beach, Iain. A.	4	40.0	40	20	50.0	200	353	16	22.06	593
Weise, Matthew. S.	4	40.0	40	11	27.5	110	432	9	48.00	582
Spears,Simon.R.	7	70.0	70	13	32.5	130	350	13	26.92	550
Hacikas,Steven	6	60.0	60	18	45.0	180	296	9	32.89	536
Mohideen, Sohail. A.	4	40.0	40	9	22.5	90	389	7	55.57	519
Harris,Peter	0	0.0	0	13	32.5	130	384	9	42.67	514
Bennett,Robert.J.	4	40.0	40	8	20.0	80	382	11	34.73	502
Kader, Nirjon	6	60.0	60	13	32.5	130	296	11	26.91	486
Castle,Craig.L.	8	80.0	80	7	17.5	70	329	7	47.00	479
Clark,Benjamin.G.	0	0.0	0	13	32.5	130	349	8	43.63	479
Smith, Mitchell.D.M.	10	100.0	100	11	27.5	110	251	6	41.83	461
Hood, Timothy. A.L.	7	70.0	70	3	7.5	30	357	11	32.46	457
Roche, Jordan. M.	2	20.0	20	12	30.0	120	303	11	27.55	443
Vonwiller,Benjamin.M.	5	50.0	50	8	20.0	80	298	10	29.80	428
Beach, Adam. M.	0	0.0	0	14	35.0	140	263	8	32.88	403
Beach, Aaron. J.	0	0.0	0	12	30.0	120	267	6	44.50	387
Jameson, Christopher. W.	3	30.0	30	0	0.0	0	346	12	28.83	376
Hayward,Matthew.W.	1	10.0	10	0	0.0	0	356	4	89.00	366
Winder, Adam	2	20.0	20	16	40.0	160	170	11	15.46	350
Garland, Matthew	0	0.0	0	23	57.5	230	95	5	19.00	325
Demitriou, James. J.	5	50.0	50	17	42.5	170	61	5	12.20	281
Bennett, Mark. C.	0	0.0	0	6	15.0	60	218	9	24.22	278
Jones, Andrew.C.	1	10.0	10	8	20.0	80	182	6	30.33	272
Shearing,Ian.R.	2	20.0	20	7	17.5	70	150	2	75.00	240
Allcock,Peter.M.	5	50.0	50	10	25.0	100	84	6	14.00	234
Richardson, Timothy. S.	0	0.0	0	6	15.0	60	168	5	33.60	228
Matthews, Nolan. G.P.	1	10.0	10	0	0.0	0	181	4	45.25	191
Kulkarni,Mayur	3	30.0	30	7	17.5	70	82	7	11.71	182
Hargrave,Jeffrey.M.	0	0.0	0	0	0.0	0	158	4	39.50	158
Slater, Michael. J.	0	0.0	0	0	0.0	0	158	3	52.67	158
Schroder, Daniel.S.	3	30.0	30	1	2.5	10	117	1	117.00	157
Whittock,Keiran	4	40.0	40	3	7.5	30	73	4	18.25	143
Braid, Alexander.R.	0	0.0	0	0	0.0	0	111	2	55.50	111
Tan, Jonathan. J. H.	1	10.0	10	0	0.0	0	68	2	34.00	78
Lawrence, Mitchell. J.	5	50.0	50	1	2.5	10	7	1	7.00	67
McManus,Lliam.K.	5	50.0	50	0	0.0	0	1	1	1.00	51
Janzen, Nicholas.R.	3	30.0	30	0	0.0	0	5	2	2.50	35
Thompson, Tristan. J.	1	10.0	10	0	0.0	0	10	1	10.00	20
Serov,Mark	0	0.0	0	0	0.0	0	2	1	2.00	2
Jayanetti,Randy	0	0.0	0	0	0.0	0	0	1	0.00	0
- 3	•			•			1			ı

Player of the Year Points Explanatory Notes

Description	Points Obtained	Description	Points Obtained
1.Batting		4.Fielding (Wicket K	(eeping)
1 run	1 point	1 dismissal	20 points
50-99 runs / Inn	25 bonus points	3 dismissal's / Inn	25 bonus points
100-199 runs / Inn	100 bonus points	4 dismissal's / Inn	50 bonus points
>200 runs / Inn	200 bonus points	5 dismissal's / Inn	100 bonus points

		6 dismissal's / Inn	150 bonus points			
2.Bowling		5.Fielding (Run Outs)				
1 wicket	20 points	Direct Hit	20 points			
3 wickets / Inn	25 bonus points	In-direct run out	10 points (awarded to			
4 wickets / Inn	50 bonus points		2 players)			
5 wickets / Inn	100 bonus points					
6 wickets / Inn	150 bonus points					
3.Fielding (Catching)		6.For Being in a Winning Side				
1 catch	20 points	Per Team Member	10 points			
3 catches / Inn	25 bonus points					
4 catches / Inn	50 bonus points					
5 catches / Inn	100 bonus points					
6 catches / Inn	150 bonus points					

7.Practice Attendance

10 points awarded per practice session attended.

Inclusion's / Exclusion's

^{*}Includes points obtained through playing Grade's 1 - 6, Rounds 1 - 15.

^{*}Does not include points obtained through playing 1st grade LO games played on a Sunday, Poidevin-Gray Shield ,A.W.Green Shield ,Quarter Finals, Semi - Finals or Finals.

^{*}Only includes official practice sessions were all club members are invited to participate.

^{*}Includedes certain designated pre-season practice sessions.

^{*}Does not include official practice sessions that have been "rained out", or that fall on or around public holidays.

^{*}Points for practice attendance are awarded to those who are absent due to representative duties.

LADIES' TEAM REPORT

Unfortunately the Ladies Team was forced to withdraw from it's competition just prior to the commencement of season 2003-04.

Stay Tuned for bigger things.

CAREER STATISTICS

The career statistics provided are limited to the details of those players who have achieved designated milestones in runs, wickets or dismissals.

At this stage in our Club's relatively short existence (particularly at a Grade level) these milestones have been set at the below indicated levels. For more comprehensive career statistics please refer to the 1998/99 Annual Report, or for the complete details of every club representative, please refer to the Club's database which is (hopefully by now) contained on the UNSWCC Website.

It should be noted that "milestone" thresholds have not been detailed for the 1st Grade one-day statistics or the Womens' career statistics (please also note that the Women's statistics have not been updated from last year due to the unavailability of their statistics for inclusion at the time this Report needed to go to print). This is due to the relatively brief existence of these respective competitions.

The UNSWCC would like to again recognise the enormous amount of work and effort put in by Greg Livingstone in compiling and maintaining the career statistics database after many years of neglect by the Club in maintaining these records. Also, thanks to Darren Sue, our "Stats Nazi" (as Starky likes to call him). The comprehensive stats throughout this report are entirely his efforts and he is teaming with Livo on the Career Statistics as well. He is performing an invaluable job that the entire Club (past and present) can and will benefit from (certainly has made the Annual Report Editor's job much easier). Part of the reason he received the Clubman of the Year Award this year.

ALL GRADES & SHIRES

BATTING

(3000 runs or more)

Players name	Innings	Not outs	Aggregate	Career average	50's	100's
Robson; James George	437	72	12286	33.66	68	10
Martel; Jock B	392	26	9946	27.17	44	8
Taylor; Alexander J	502	44	9383	20.49	20	1
Livingstone; Gregory Robert	306	32	8952	32.67	51	12
Dixon; James Stuart	352	36	6868	21.73	31	3
Jones ; Clayton W	280	21	6297	24.31	32	3
Meagher; David	228	31	6020	30.56	29	8
Bundy; Harold C	243	27	5921	27.41	unavailable	unavailable
Chapman; Christopher J	219	27	5503	28.66	25	4
Epstein; Anthony E	338	45	5245	17.9	10	
Baker; James Michael	179	16	5171	31.72	23	8
Carson; David Jeffrey	209	23	5170	27.8	29	4
Jebb; David Charles	207	17	5076	26.72	27	5
Pratt; Anthony D	242	28	4947	23.12	20	5
Coots; Duncan	165	10	4444	28.67	18	6
Lucas; Robin W	203	24	4285	23.94	unavailable	unavailable
Hayward; Matthew W	159	19	4279	30.56	13	5
Slater; Michael J	83	7	4197	55.22	21	14
Ray; Mark	184	7	4170	23.56	23	1
Jourdain ; Peter W	204	18	3902	20.98	18	
Robertson; Rodger W D	179	31	3895	26.32	unavailable	unavailable
Leahy; Mark Charles	168	4	3867	23.58	24	1
Reidy; Michael J	157	13	3813	26.48	unavailable	unavailable
Johnson; Andrew William	152	14	3760	27.25	13	6
Wijeratne ; Asoka H	180	25	3585	23.13	19	1
Christian; Daniel T	141	16	3563	28.5	14	7
Mullen; Mark	155	19	3484	25.62	18	4
Mohideen; Sohail A	133	14	3420	28.74	20	1
Andrews ; Barry G	152	17	3332	24.68	unavailable	unavailable
Garland; Geoffery M	273	85	3226	17.16	10	
Young; Jason C	87	10	3203	41.6	20	5
Hoare; Todd J	144	11	3173	23.86	15	2
Livingstone; Stanley E	299	34	3172	11.97	unavailable	unavailable
Norbury; Steven A	119	14	3170	30.19	10	5
Crear; Tim	216	17	3136	15.76	unavailable	1
Handley; Bruce	136	18	3093	26.21	13	3
Boyer; Matthew	116	17	3046	30.77	15	4

BOWLING (250 wickets or more)

Players name	Overs	Maidens	Runs	Wickets	Average	5WI
Robinson; Greig G	4238.5	1072	11803	630	18.73	17
Garland; Geoffery M	2370.2	444	8018	592	13.54	5
Stark; Robert William	3833.9	1007	9579	579	16.54	27
Dixon; James Stuart	4611.9	1172	12420	543	22.87	15
Middleton ; John Mck	2062	375	6598	475	13.89	
Schofield; Philip J	1473	221	5528	445	12.42	
Livingstone; Stanley E	1436.2	99	7081	407	17.4	
Robson; James George	3875.8	1297	7986	394	20.27	7
Clark; Glen Alexander	2850.5	683	7459	389	19.17	11
Gregg; Michael John	3402.4	829	9002	383	23.5	8
Merrell; Ralph W	1951.9	290	6724	323	20.82	10
Ray; Mark	2111	586	5657	323	17.51	16
Quinlin; David	2692.4	678	7445	321	23.19	12
Campbell; Steven G	1895.5	359	6574	297	22.13	11
Pym ; Richard E	1989.4	307	6929	290	23.89	5
Grattan-Smith; Padriac J	1972.4	484	5595	286	19.56	10
Lawson; Geoffrey Francis	1903	508	4644	283	16.41	11
Clements; Andrew Paul Retford	2444.6	800	5209	278	18.74	14
Ingleson; John E	1939.9	438	5732	267	21.47	10
Saunders; Warren R	2412.2	572	6975	266	26.22	6
Trafford; David	2120.1	429	6959	264	26.36	7
Turner; Robert A	1217	218	3888	255	15.25	
Gallop; David	2118.1	458	6301	254	24.81	5
Horley; Jon	1981.9	373	6593	254	25.96	8
Mullen; Mark	1699.7	358	5230	251	20.84	5
Ryan; Michael Bede	2160.2	501	6086	250	24.34	6

DISMISSALS

(100 dismissals or more)

Players name	Catches	Stumpings	Total	Position
Kovacs ; Michael	220	35	255	Wicketkeeper
Back; Michael	187	43	230	Wicketkeeper
Barford ; John P	187	32	219	Wicketkeeper
Robson; James George	206		206	
Barrington; Clem H	137	68	205	Wicketkeeper
Neilan; Andrew M	128	51	179	Wicketkeeper
Sanders; Matthew Richard	128	39	167	Wicketkeeper
Martel; Jock B	160	2	162	
Epstein; Anthony E	153	8	161	Wicketkeeper
MacFarlane; John D	139	22	161	Wicketkeeper
Morson; Michael	135	20	155	Wicketkeeper
Nott; Benjamin P J	141	14	155	Wicketkeeper
Dixon; James Stuart	146		146	

105	27	132	Wicketkeeper
115	8	123	
122		122	
102	14	116	Wicketkeeper
116		116	
98	18	116	Wicketkeeper
93	22	115	Wicketkeeper
111		111	
101	5	106	
86	17	103	Wicketkeeper
83	17	100	
100		100	
	115 122 102 116 98 93 111 101 86 83	115 8 122 14 102 14 116 98 18 93 22 111 101 5 86 17 83 17	115 8 123 122 122 102 14 116 116 116 98 18 116 93 22 115 111 111 111 101 5 106 86 17 103 83 17 100

ALL GRADES

BATTING

(3000 runs or more)

Players name	Innings	Not outs	Aggregate	Career average	50's	100's
Robson ; James George	416	67	11773	33.73	65	10
Martel ; Jock B	340	17	8746	27.08	44	8
Livingstone; Gregory Robert	296	32	8718	33.02	48	12
Dixon; James Stuart	341	36	6497	21.3	27	3
Meagher; David	224	31	5986	31.02	29	8
Jones ; Clayton W	266	20	5856	23.8	28	3
Jebb; David Charles	206	17	4969	26.29	27	4
Chapman ; Christopher J	205	26	4924	27.51	21	3
Baker ; James Michael	169	15	4905	31.85	21	8
Pratt; Anthony D	241	28	4904	23.02	20	5
Carson; David Jeffrey	192	23	4766	28.2	27	4
Coots ; Duncan	156	9	4240	28.84	17	6
Taylor ; Alexander J	207	12	4230	21.69	18	1
Hayward; Matthew W	154	19	4091	30.3	13	5
Ray ; Mark	175	7	4025	23.96	23	1
Slater; Michael J	78	7	3984	56.11	19	14
Jourdain ; Peter W	196	18	3750	21.07	18	
Leahy; Mark Charles	159	3	3693	23.67	23	1
Wijeratne ; Asoka H	175	23	3528	23.21	19	1
Epstein; Anthony E	214	25	3419	18.09	8	
Johnson; Andrew William	135	13	3323	27.24	12	5
Norbury; Steven A	119	14	3170	30.19	10	5
Mullen; Mark	147	15	3105	23.52	18	2
Young ; Jason C	82	10	3094	42.97	20	5
Handley ; Bruce	136	18	3093	26.21	13	3
Mohideen ; Sohail A	115	14	3038	30.08	20	1
Boyer ; Matthew	112	17	3007	31.65	15	4

BOWLING (200 wickets or more)

Players name	Overs	Maidens	Runs	Wickets	Average	5WI
Stark; Robert William	3737.9	988	9244	561	16.48	26
Dixon; James Stuart	4485	1136	12079	523	23.1	14
Robinson; Greig G	3656.5	969	9728	461	21.1	17
Clark; Glen Alexander	2840.4	682	7428	386	19.24	11
Robson ; James George	3831.8	1291	7775	380	20.46	6
Quinlin ; David	2692.4	678	7445	321	23.19	12
Gregg; Michael John	2948.1	740	7554	319	23.68	7
Merrell; Ralph W	1930.8	290	6609	315	20.98	10
Ray ; Mark	2111	586	5467	307	17.81	16
Pym ; Richard E	1989.4	307	6929	290	23.89	5
Grattan-Smith; Padriac J	1972.4	484	5595	286	19.56	10
Campbell; Steven G	1800	339	6225	280	22.23	11
Clements; Andrew Paul Retford	2424.6	800	5175	277	18.68	14
Saunders ; Warren R	2412.2	572	6975	266	26.22	6
Ingleson ; John E	1917.7	436	5623	262	21.46	10
Gallop; David	2118.1	458	6301	254	24.81	5
Trafford ; David	1978.8	399	6593	247	26.69	6
Horley; Jon	1874.5	353	6260	244	25.66	8
Lawson; Geoffrey Francis	1734.3	461	4196	244	17.2	8
Mullen ; Mark	1648.7	347	5062	242	20.92	5

DISMISSALS

(100 dismissals or more)

Players name	Catches	Stumpings	Total	Position
Kovacs ; Michael	213	31	244	Wicketkeeper
Back; Michael	184	42	226	Wicketkeeper
Barford ; John P	176	30	206	Wicketkeeper
Robson ; James George	187		187	
Sanders ; Matthew Richard	127	39	166	Wicketkeeper
Martel ; Jock B	160	2	162	
Nott; Benjamin P J	141	14	155	Wicketkeeper
Morson; Michael	135	20	155	Wicketkeeper
Neilan; Andrew M	109	38	147	Wicketkeeper
MacFarlane ; John D	125	18	143	Wicketkeeper
Dixon ; James Stuart	142		142	
Hanger; Christopher	102	23	125	Wicketkeeper
Mitchell; Peter B	98	18	116	Wicketkeeper
Livingstone ; Gregory Robert	114		114	
Epstein; Anthony E	108	2	110	
Sackett ; John	101	5	106	
Stark ; Robert William	103		103	
Ray ; Mark	100		100	

1ST GRADE CAREER STATISTICS

BATTING

(2500 runs or more)

Players name	Innings	Not outs	Aggregate	Career average	50's	100's
Robson ; James George	304	42	8162	31.15	44	6
Livingstone; Gregory Robert	271	26	7470	30.49	42	6
Chapman; Christopher J	191	25	4553	27.43	21	3
Baker ; James Michael	145	14	4180	31.91	14	7
Ray ; Mark	175	7	4025	23.96	23	1
Dixon; James Stuart	224	27	3650	18.53	12	2
Carson; David Jeffrey	147	18	3505	27.17	18	3
Slater; Michael J	67	7	3352	55.87	16	12
Pratt; Anthony D	159	13	2929	20.06	13	1
Young; Jason C	71	8	2912	46.22	20	5

BOWLING

(100 wickets or more)

Players name	Overs	Maidens	Runs	Wickets	Average	5WI
Dixon; James Stuart	3420.4	865	9182	365	25.16	11
Ray ; Mark	2111	586	5467	307	17.81	16
Grattan-Smith; Padriac J	1586.7	373	4648	235	19.78	8
Lawson; Geoffrey Francis	1538	416	3683	212	17.37	7
Robson ; James George	2037	668	4435	180	24.64	3
Horley; Jon	1363	261	4586	167	27.46	6
Pratt; Anthony D	1555.7	361	4797	152	31.56	6
Campbell; Steven G	1198.8	262	3818	149	25.62	3
Pym ; Richard E	1004.5	136	3824	145	26.37	3
Baker ; James Michael	1278.7	299	3987	144	27.69	5
Saunders; Warren R	1236.2	313	3454	139	24.85	5
Trafford ; David	1055.4	229	3553	129	27.54	3
Gallop; David	1138.5	249	3374	124	27.21	2
Heysen; David CH	886.9	143	3285	112	29.33	7
Perger ; Nigel	779.9	197	2197	110	19.97	6
Van der Sluys ; Steven	620.9	114	2161	109	19.83	5
Watson; Gregory G	684.7	143	2081	105	19.82	1
Salisbury ; Ian	768.8	165	2129	101	21.08	5
White ; Adrian	1119.7	327	2995	100	29.95	4

DISMISSALS

(100 dismissals or more)

Players name	Catches	Stumpings	Total	Position
Back ; Michael	139	28	167	Wicketkeeper
Robson ; James George	161		161	
Kovacs ; Michael	102	10	112	Wicketkeeper

Livingstone ; Gregory Robert	105		105	
Dixon ; James Stuart	104		104	
Hanger; Christopher	84	19	103	Wicketkeeper
Ray ; Mark	100		100	

$\underline{\mathbf{1}^{\text{ST}}\ GRADE\ ONE\ DAY\ CAREER\ STATISTICS}$

BATTING

Players name	Innings	Not outs	Aggregate	Career average	50's	100's
Carson; David Jeffrey	35	4	984	31.74	8	
Richardson; Timothy S	23	2	718	34.19	3	1
Watson; Michael G	16	2	676	48.29	4	1
Slater; Michael J	11	0	632	57.45	3	2
Phelps; Matthew J	13	2	562	51.09	4	1
Christian; Daniel T	21	4	423	24.88	3	
Nott; Benjamin P J	15	1	336	24	1	
Sutton; Luke D	11	0	308	28	2	
Hayward; Matthew W	18	1	269	15.82		
Neilan; Andrew M	13	3	262	26.2		
Pratt; Anthony D	18	2	249	15.56	1	
Hoare; Todd J	19	1	241	13.39		
Coots; Duncan	7	0	236	33.71	1	1
Dixon ; James Stuart	17	1	235	14.69		

BOWLING

Players name	Overs	Maidens	Runs	Wickets	Average	5WI
Langford-Smith; David	182.2	13	775	31	25	
Heysen; David C H	166	19	706	31	22.77	1
Horley ; Jon	157.4	14	579	29	19.97	1
Saunders; Warren R	179	19	767	28	27.39	
Salisbury ; Ian	87.4	16	219	26	8.42	2
Dixon; James Stuart	94.1	19	377	22	17.14	
Danenbergsons ; Karl	137	11	627	21	29.86	
Gallop; David	110.6	7	444	19	23.37	
Trafford ; David	117.1	12	372	18	20.67	
Carson ; David Jeffrey	109.9	7	539	18	29.94	
Christian; Daniel T	128.1	8	654	17	38.47	
Mullen ; Mark	86	9	343	16	21.44	
Stephen; Darren J	117	12	462	15	30.8	
Pratt; Anthony D	81.5	4	349	11	31.73	
Hayward; Matthew W	103	5	390	11	35.45	

DISMISSALS

Players name	Catches	Stumpings	Total	Position
Neilan ; Andrew M	25	5	30	Wicketkeeper
Kovacs; Michael	11	6	17	Wicketkeeper
Nott ; Benjamin P J	13	4	17	Wicketkeeper

Sutton ; Luke D	9	2	11	Wicketkeeper
Christian; Daniel T	10		10	

1ST GRADE 2 DAY & LO CAREER STATISTICS

BATTING

(2000 runs or more)

Players name	Innings	Not outs	Aggregate	Career average	50's	100's
Robson ; James George	310	42	8327	31.07	45	6
Livingstone; Gregory Robert	271	26	7470	30.49	42	6
Chapman ; Christopher J	191	25	4553	27.43	21	3
Carson; David Jeffrey	182	22	4489	28.06	26	3
Baker ; James Michael	145	14	4180	31.91	14	7
Ray ; Mark	175	7	4025	23.96	23	1
Slater; Michael J	78	7	3984	56.11	19	14
Dixon; James Stuart	241	28	3885	18.24	12	2
Pratt; Anthony D	177	15	3178	19.62	14	1
Young ; Jason C	82	10	3094	42.97	20	5
Phelps; Matthew J	70	8	2432	39.23	16	2
Meagher ; David	85	13	2173	30.18	9	4
Richardson; Timothy S	82	9	2140	29.32	9	4

BOWLING

Players name	Overs	Maidens	Runs	Wickets	Average	5WI
Dixon ; James Stuart	3514.5	884	9559	387	24.7	11
Ray ; Mark	2111	586	5467	307	17.81	16
Grattan-Smith; Padriac J	1586.7	373	4648	235	19.78	8
Lawson; Geoffrey Francis	1562	419	3753	213	17.62	7
Horley ; Jon	1520.4	275	5165	196	26.35	7
Robson ; James George	2077	669	4600	186	24.73	3
Saunders ; Warren R	1415.2	332	4221	167	25.28	5
Pratt; Anthony D	1637.2	365	5146	163	31.57	6
Campbell; Steven G	1198.8	262	3818	149	25.62	3
Trafford; David	1172.5	241	3925	147	26.7	3
Pym ; Richard E	1004.5	136	3824	145	26.37	3
Baker ; James Michael	1278.7	299	3987	144	27.69	5
Gallop; David	1249.1	256	3818	143	26.7	2
Heysen; David C H	1052.9	162	3991	143	27.91	8
Langford-Smith; David	922	130	3536	128	27.63	4
Salisbury ; Ian	856.2	181	2348	127	18.49	7
Perger; Nigel	779.9	197	2197	110	19.97	6
Van der Sluys ; Steven	620.9	114	2161	109	19.83	5
Stephen ; Darren J	856	170	2940	105	28	4
Watson; Gregory G	684.7	143	2081	105	19.82	1
White ; Adrian	1119.7	327	2995	100	29.95	4

DISMISSALS

Players name	Catches	Stumpings	Total	Position
Back ; Michael	142	30	172	Wicketkeeper
Robson ; James George	162		162	
Kovacs ; Michael	113	16	129	Wicketkeeper
Neilan; Andrew M	90	28	118	Wicketkeeper
Dixon; James Stuart	106		106	
Livingstone ; Gregory Robert	105		105	
Nott ; Benjamin P J	93	12	105	Wicketkeeper
Hanger ; Christopher	84	19	103	Wicketkeeper
Ray ; Mark	100		100	

2ND GRADE CAREER STATISTICS

BATTING

(1000 runs or more)

Players name	Innings	Not outs	Aggregate	Career average	50's	100's
Martel ; Jock B	172	10	4106	25.35	22	2
Coots ; Duncan	97	5	3007	32.68	13	4
Trimble ; Peter Wayne	76	12	1944	30.38	10	1
Wijeratne ; Asoka H	76	10	1924	29.15	13	1
Hayward; Matthew W	52	7	1916	42.58	6	5
Bhandari ; Danny	59	3	1552	27.71	7	2
Mullen; Mark	72	6	1503	22.77	8	1
Jones ; Clayton W	91	8	1460	17.59	3	
Boyer; Matthew	43	7	1451	40.31	8	2
Eades ; Glen	61	2	1442	24.44	6	2
Sinclair; Peter	57	4	1413	26.66	4	1
Norbury; Steven A	61	4	1396	24.49	4	2
Elliott; Michael R	61	4	1356	23.79	3	3
Meagher; David	51	7	1322	30.05	7	1
Kirkwood; Geoffrey	78	9	1301	18.86	5	
Leahy; Mark Charles	66	0	1297	19.65	7	
Nott; Hamish P E	51	2	1297	26.47	10	0
Hamman; Rowan M K	40	3	1286	34.76	8	0
Lamb ; Alexander	40	5	1225	35	6	3
Shaw; Andrew	49	2	1220	25.96	9	1
Johnson; Andrew William	46	2	1201	27.3	2	2
Kilborn; Michael	56	3	1189	22.43	5	2
Hamwood ; Mark	62	9	1170	22.08	5	
Handley; Bruce	49	6	1154	26.84	4	2
Watt ; Michael	44	5	1090	27.95	4	2
Jourdain ; Peter W	58	2	1057	18.88	4	
Clark; Glen Alexander	63	13	1044	20.88	2	1
Large ; James	59	1	1043	17.98	3	1

BOWLING

(100 wickets or more)

Players name	Overs	Maidens	Runs	Wickets	Average	5WI
Clements; Andrew Paul Retford	1596.3	571	3250	185	17.57	7
Mullen ; Mark	900.5	207	2788	150	18.59	4
Pym ; Richard E	984.9	171	3105	145	21.41	2
Gainsford; David J A	977.3	193	2933	135	21.73	3
Kirkwood; Geoffrey	858.7	190	2451	133	18.43	6
Robinson; Greig G	1030.2	248	2805	128	21.91	5
Hamwood ; Mark	1079.8	260	2877	127	22.65	6
Clark; Glen Alexander	912	203	2394	119	20.12	3
Gallop; David	867	201	2475	111	22.3	3
Watkins ; Phillip W	505.6	72	2012	109	18.46	6
Campbell; Steven G	482.2	65	1883	105	17.93	7
White ; Adrian	1043.4	291	2674	103	25.96	5
Buckett; Timothy F	633.7	125	1793	100	17.93	2

DISMISSALS

(50 dismissals or more)

Players name	Catches	Stumpings	Total	Position
Kovacs ; Michael	78	11	89	Wicketkeeper
Morson; Michael	76	7	83	Wicketkeeper
Martel ; Jock B	77	1	78	
Deegan; Paul G	64	10	74	Wicketkeeper
Trimble ; Peter Wayne	57		57	-

3RD GRADE CAREER STATISTICS

BATTING

(1000 runs or more)

Players name	Innings	Not outs	Aggregate	Career average	50's	100's
Meagher ; David	86	11	2364	31.52	13	2
Jones ; Clayton W	92	7	2240	26.35	13	1
Mohideen ; Sohail A	69	8	1885	30.9	12	0
Dixon; James Stuart	60	3	1725	30.26	10	1
Jebb; David Charles	77	8	1612	23.36	8	1
Bowcock; Daniel S	59	6	1508	28.45	9	1
Jourdain ; Peter W	65	9	1410	25.18	7	
Clarke; Michael	74	8	1348	20.42	2	2
Darmody; Leon	56	11	1245	27.67	7	
Smith; Ian Edward	61	5	1229	21.95	7	
Leahy; Mark Charles	49	2	1197	25.47	4	1
Pratt; David T	37	5	1176	36.75	6	1
Palin; Martin Nicholas	52	6	1078	23.43	9	
Kellaway ; Ian	40	7	1030	31.21	3	3

Pratt; Anthony D	28	4	1028	42.83	4	3
Campbell ; Richard	42	7	1010	28.86	4	
Urguhart ; Paul	42	2	1010	25.25	3	1

BOWLING

(100 wickets or more)

Players name	Overs	Maidens	Runs	Wickets	Average	5WI
Ingleson ; John E	1337.5	335	3662	189	19.38	9
Hetherington; William	725.1	211	1808	112	16.14	4
Robinson; Greig G	811.2	213	2197	110	19.97	5
Ryan ; Michael Bede	821.1	204	2374	106	22.4	2
Dennis; Gregory M	947.7	202	2760	106	26.04	1

DISMISSALS

(35 dismissals or more)

Players name	Catches	Stumpings	Total	Position
Cummins ; Damien	46	4	50	Wicketkeeper

4TH GRADE CAREER STATISTICS

BATTING

(1000 runs or more)

Players name	Innings	Not outs	Aggregate	Career average	50's	100's
Jebb; David Charles	114	7	3123	29.19	18	3
Robson ; James George	71	17	2454	45.44	14	3
Martel ; Jock B	57	2	2097	38.13	10	4
Garland; Geoffery M	79	10	1514	21.94	9	
Carmichael ; John	77	11	1232	18.67	3	
Jones ; Clayton W	50	2	1217	25.35	5	1
McLachlan; Robert	45	7	1102	29	8	
Jameson; Christopher W	52	6	1085	23.59	6	
McCoy; Scott	48	4	1052	23.91	4	1

BOWLING

(100 wickets or more)

Players name	Overs	Maidens	Runs	Wickets	Average	5WI
Stark ; Robert William	1759.9	502	4131	260	15.89	12
Robson ; James George	1416.5	526	2445	159	15.38	2
Gregg; Michael John	973.6	254	2564	114	22.49	1

DISMISSALS

(35 dismissals or more)

Players name	Catches	Stumpings	Total	Position
Barford ; John P	98	20	118	Wicketkeeper
Sanders ; Matthew Richard	60	22	82	Wicketkeeper

5TH GRADE CAREER STATISTICS

BATTING

(1000 runs or more)

Players name	Innings	Not outs	Aggregate	Career average	50's	100's
Epstein; Anthony E	138	16	2437	19.98	7	
Taylor; Alexander J	88	8	2118	26.48	9	
James ; Peter E	90	15	1704	22.72	3	1
Richardson; William G	84	5	1453	18.39	2	
Plunkett-Cole; Matthew	55	1	1424	26.37	3	3
Jameson; Christopher W	67	8	1368	23.19	6	
Murray; Ian Frederick	90	1	1320	14.83	3	
Martin ; John	64	5	1302	22.07	5	1
Harris; Gavin J	53	6	1213	25.81	6	
Madden ; Keith	54	15	1163	29.82	8	
Gerber; Simon B H	34	4	1110	37	7	
Lindsay; Andrew	33	3	1043	34.77	5	2
Popovich; Valco	62	3	1017	17.24	2	

BOWLING

(100 wickets or more)

Players name	Overs	Maidens	Runs	Wickets	Average	5WI
Merrell; Ralph W	1642.1	265	5375	259	20.75	9
Stark; Robert William	1575.9	410	3833	252	15.21	13
Gregg; Michael John	1438.1	358	3685	165	22.33	6
Robinson; Greig G	1111	363	2724	141	19.32	6
Taylor; Lachlan R	908.6	193	2535	132	19.2	5
Quinlin; David	745.9	211	2082	103	20.21	4

DISMISSALS

(35 dismissals or more)

Players name	Catches	Stumpings	Total	Position
MacFarlane ; John D	70	8	78	Wicketkeeper
Barford ; John P	66	10	76	Wicketkeeper
Epstein; Anthony E	68	2	70	Wicketkeeper
Rudd ; Jason	62	4	66	Wicketkeeper
Mitchell; Peter B	40	11	51	Wicketkeeper
Sanders ; Matthew Richard	42	9	51	Wicketkeeper

SHIRES CAREER STATISTICS

BATTING

(2500 runs or more)

Players name	Inns	NOs	HS	Agg	Average
Bundy ;H.C.	225	23	151	5536	27.41
Taylor ;A.J.	260	31	105*	4556	19.90
Lucas; R.W.	197	24	129	4227	24.43
Reidy; M.J.	155	12	118	3807	26.62
Andrews; B.G.	148	15	97	3297	24.79
Livingstone; S.E.	276	33	103*	3004	12.36
Creer; T.D.	203	15	121	2836	15.09
Downes; T.J.	183	11	74*	2596	15.09

BOWLING

(100 or more)

Players name	Overs	Maidens	Runs	Wickets	Average
Schofield; P.J,	1473	221	5528	445	12.42
Middleton; J.McK.	1869	356	6008	439	13.69
Garland; G.M.	1366	266	4381	408	10.74
Livingstone; S.E.	1364	96	6728	390	17.25
Turner; A.R.	1217	218	3888	255	15.25
Dockrill; B.	826	122	2983	246	12.13
Bayfield; R.F.	867	155	2690	200	13.45
Lowe; I.	852	128	3368	199	16.92
Preiss; R.	943	138	3017	198	15.24
Ward; P.A.	781	130	2487	193	12.89
Cole; G.J.	718	72	2985	192	15.55
Robinson; G.G.	565	102	1997	164	12.18
Pratley; J.E.	716	82	2871	161	17.83
Emery; P.C.	668	125	2362	152	15.54
Schofield; K.J.	536	85	1939	139	13.95
Beard; J.R.	555	62	2454	124	19.79
Southwell-Keely; P.	362	56	1413	123	11.49
Stockley; D.M.	329	25	1433	114	12.57
Clark; D.	436	40	2140	113	18.94
Warrener; R.	523	54	2225	107	20.79
Downes; T.J.	305	25	1881	104	18.09

DISMISSALS

(50 or more)

Players name	Catches	Stumpings	Total
Barrington; C.H.	137	68	205
Hopkins; H.W.	67	13	80
Robertson; R.W.D.	71	7	78
Garland; G.M.	74		74
Middleton; J.McK.	68		68
Schofield; P.J.	68		68
Wills; D.E.	55	10	65
Cole; G.J.	65		65
Pigott; J.	50	13	63
Lucas; R.W.	58	4	62
Levi; R.S.J.	38	23	61
Taylor; A.J.	56		56
Chegwyn; J.	48	6	54
Epstein; A.	45	6	51

WOMEN'S CAREER STATISTICS

BATTING

Players name	Innings	Not outs	Aggregate	Career average	50's	100's
Van Ardenne ; Joy	55	8	1582	33.66	10	1
Lees; Cassandra	41	17	1169	48.71	8	
Zeppos; Sonia	46	17	865	29.83	2	
Connelly; Gemma	36	6	765	25.5	4	

BOWLING

Players name	Overs	Maidens	Runs	Wickets	Average
Van Ardenne ; Joy	529	119	1139	107	10.64
Connelly; Gemma	177.7	30	395	52	7.60
Conoplia; Zoy	182.4	55	316	42	7.52
Lees; Cassandra	172	33	418	38	11.00
Martel; Nikki	137.5	6	581	34	17.09
Van Oploo ; Pam	128	20	348	33	10.55
Firklin; Cathy	133.1	9	486	30	16.20
Bunton ; J	108	16	352	23	15.30
Wallace ; P	101	15	312	23	13.57
Rickard-Bell ; T	122	11	451	21	21.48

DISMISSALS

Players name	Catches	Stumpings	Total	Position
Newin; Wendy	26	0	26	Wicketkeeper
Van Ardenne ;Joy	22		22	
Zeppos ; Sonia	16		16	

CLUB RECORDS

Team and partnership records apply to the years in the Sydney Grade Competition - from and including the season 1973-74. For records prior to the 1972-73 season refer to the 1972-73 Annual Report Municipal and Shires Competition. Performances in teams for which not all club members are eligible (Poidevin-Gray and Intervarsity) are not included - details can be obtained in past annual reports. Records for the Women's teams are still being collated. A minimum of 250 runs or 15 wickets is required to qualify for batting or bowling records. Only the initial record maker is identified for individuals and partnerships in the event of tied records.

INDIVIDUAL GRADE RECORDS

FIRST GRADE				
Highest Score	5/400	v	Manly	1997/98
Batting Aggregate	874		M. Phelps	1994/95
Batting Average	72.13		C. Adams	2000/01
Record Score	213*		M. Slater	1999/00
Bowling Aggregate	55		M. Ray	1980/81
Bowling Average	9.3		G. Lawson	1980/81
Record Figures	8/38		G. Lawson	1979/80
Most Catches	17		M. Ray	1975/76
Wicket Keeper	41/5		L. Sutton	2002/03
SECOND GRADE				
Highest Score	471	v	Balmain	1978/79
Batting Aggregate	847		A Lamb	1999/00
Batting Average	102.5		M. Hayward	2002/03
Record Score	204*		G. Livingstone	1991/92
Bowling Aggregate	50		P. Watkins	1974/75
Bowling Average	12.1		G. Robinson	1977/78
Record Figures	9/18		G. Clark	1984/85
Most Catches	19		P. Trimble	1990/91
Wicket Keeper	30/3		P. Mitchell	1999/00

Third Grade				
Highest Score	359	\mathbf{v}	North Sydney	2003/04
Batting Aggregate	625		D. Meagher	1988/89
Batting Average	71.0		M. Boyer	1990/91
Record Score	163		D. Coots	1988/89
Bowling Aggregate	41		W. Hetherington	1980/81
Bowling Average	9.6		A. Clements	1987/88
Record Figures	9/22		J. Bolton	1979/80
Most Catches	15		D. Pratt	1979/80
Wicket Keeper	25/0		D. Cummins	1987/88
FOURTH GRADE				
Highest Score	5/373	v	Sydney University	1990/91
Batting Aggregate	767		J. Martel	1989/90
Batting Average	81.8		D. Dermody	1997/98
Record Score	212*		J. Martel	1989/90
Bowling Aggregate	40		J. Robson	1995/96
Bowling Average	11.46		J. Robson	1997/98
			R. Stark	1997/98
Record Figures	10/19		P. Besgrove	1975/76
Most Catches	12		A. Epstein	1973/74
Wicket Keeper	21/4		J. Barford	1976/77
FIFTH GRADE				
Highest Score	3/445	V	North Sydney	1996/97
Batting Aggregate	590		A. Lindsay	1996/97
Batting Average	259.00		J.Stamm	1997/98
Record Score	222		D. Bowcock	1996/97
Bowling Aggregate	58		R. Stark	2001/02
Bowling Average	8.55		G. Holt	1981/82
Record Figures	8/48		D. Graham	1987/88
Most Catches	11		A. Epstein	1975/76
Wicket Keeper	29/2		J. Barford	1981/82

SIXTH GRADE

Highest Score	6/416	V	Sutherland	1977/78
Batting Aggregate	504		A. Epstein	1981/82
Batting Average	300		M. Mullen	1990/91
Record Score	231*		M. Mullen	1990/91
Bowling Aggregate	40		W. Hetherington	1977/78
Bowling Average	9.1		W. Hetherington	1977/78
Record Figures	8/30		S. Hamilton	1976/77
Most Catches	12		S. Gonski	1976/77
Wicket Keeper	29/8		D. Hughes	1986/87

LADIES

Batting Aggregate	566	J. Van Ardenne	1990/91
Batting Average	87.0	S. Zeppos	1995/96
Record Score	108	J. Van Ardenne	1990/91
Bowling Aggregate	44	J. Van Ardenne	1990/91
Bowling Average	5.88	G. Connolly	2000/01
Record Figures	9/34	J. Van Ardenne	1990/91
Most Catches	15	W. Newin	1990/91

PARTNERSHIP RECORDS

FIRST GRADE

Wicket	Score	Player	Player	Opponent	Season
First	174	M Phelps (81)	A Johnson (154*)	Fairfield	1995/96
Second	253	M Slater (184)	G Livingstone (126)	Randwick	1991/92
Third	212	M Hayward (75)	J Young (161)	Campbelltown	1995/96
Fourth	165	J Robson (75*)	S Keers (97)	Manly	1984/85
	165	D Carson (119)	D Christian (68)	Parramatta	2002/03
Fifth	151	M Elliott (59)	M Watson (96)	Mosman	2003/04
Sixth	173*	P Tout (140*)	T Buddin (93*)	Sutherland	1979/80
Seventh	141	J Horley (77)	M Hayward (89)	Manly	1995/96
Eighth	142*	M Elliott (131*)	E Zehner (50*)	Wests	2003/04
Ninth	111	S Campbell (57)	N Perger (54*)	Wests	1983/84
Tenth	90	J Dixon (68*)	D Stephen (36)	Sutherland	1997/98
	90	J Horley (55)	W Saunders (35*)	Mosman	1998/99

SECOND GRADE

Wicket	Score	Player	Player	Opponent	Season
First	171	D Bhandari (87)	H Nott (82)	Wests	1999/00
Second	240*	A Pratt (130*)	M Phelps (118*)	Sutherland	1992/93
Third	216	G Eades (171)	D Coots (88)	Manly	1989/90
Fourth	202	P Sinclair (102)	P Trimble (129)	Campbelltown	1990/91
Fifth	147	M Delgigante (61)	P Scolari (71)	Northern District	1985/86
Sixth	161	M Hayward (89*)	M Elliott (164)	Sydney University	2002/03
Seventh	167	M Hayward (106*)	E Zehner (93)	Fairfield-Liverpool	2002/03
Eighth	172	M Hayward (155)	E Zehner (73)	St George	2002/03
Ninth	73	P Mitchell (46)	E Zehner (28)	Norths	1999/00
Tenth	124	T Buckett (54*)	E Zehner (72)	St George QF	1999/00

THIRD GRADE

Wicket	Score	Player	Player	Opponent	Season
First	140	G Holt (107)	J Wilcher (26*)	Randwick	1984/85
Second	204	M Boyer (120)	N Prattent (107*)	Parramatta	1990/91
Third	250	M Creed (110)	I Foster (197)	North Sydney	2003/04
Fourth	212	A Pratt (108)	A Johnson (131*)	Easts	2001/02
Fifth	113	A Johnson (85)	S Bridges (30)	Gordon	2002/03
Sixth	179	P Day (106)	J Sackett (88)	Gordon	1983/84
Seventh	125	P Carson (153)	O Higgins (40)	Wests	2002/03
Eighth	100*	M Morson	D Quinlin	Gordon	1993/94
Ninth	79	S Price (42)	A Dillon (36)	Sydney	1982/83
Tenth	88	R Campbell (99)	P Thompson (35*)	Sydney	1978/79

FOURTH GRADE

Wicket	Score	Player	Player	Opponent	Season
First	165	G MacDonald (95)	G Garland (51)	Balmain	1980/81
Second	195	G Hill (109)	C De Silva (60)	Penrith	1993/94
Third	196	J Martel (196)	D Jebb (102*)	Sydney Uni	1990/91
Fourth	205*	J Horley (131*)	N Prattent (70*)	Balmain	1990/91
Fifth	160	S Mohideen ()	R McLachlan ()	Penrith	1999/00
Sixth	148	A Wheeler (63)	S Norbury (103)	Penrith	1991/92
Seventh	142	J Ingleson (92)	M Woodley (61)	Gordon	1982/83
Eighth	112	S Tait (87)	J Robertson (54)	Mosman	1974/75
	112	P Mitchell (47)	D Ross (58)	Randwick-	2003/04
Ninth	100*	J Martel (212*)	G Robinson (26*)	North Sydney	1989/90
Tenth	82	S Norbury (126)	W Saunders (15*)	Mosman	1991/92

FIFTH GRADE

Wicket	Score	Player	Player	Opponent	Season
First	188	C Jones (81)	R McLachlan (95)	Manly	1991/92
Second	214*	S Dejong (119)	T Thompson (98)	Easts	2001/02
Third	289	D Bowcock (222)	C Vonwiller (101*)	North Sydney	1996/97
Fourth	173	R Wickramasena (78)	B Christie (103*)	Bankstown	1992/93
Fifth	213	D Sue (69)	J Martel (173)	Hawkesbury	1992/93
Sixth	255	J Robson (111)	P Carson (144)	Parramatta	2002/03
Seventh	82*	G.Clark (55*)	B Calver (27*)	Campbelltown	1997/98
Eighth	112*	G Clark (54*)	M Mag (50*)	Eastern Suburbs	1996/97
Ninth	69	G Robinson (34)	G Sendall (42*)	Petersham	1989/90
Tenth	84	D Bell (73*)	G Clark (18)	Sutherland	1984/85

SIXTH GRADE

Wicket	Score	Player	Player	Opponent	Season
First	104	A Taylor (24)	C McIntosh (67)	Sydney University	1988/89
Second	171	A Jones (72)	C Neal (100)	Randwick	1994/95
Third	165	J Martin (100*)	E Robb (100)	Randwick	1981/82
Fourth	269	M Mullen (231*)	S Schirmer (88)	Randwick	1990/91
Fifth	87*	M Mag (73*)	P Child (16*)	Woolpack Wolves	1995/96
Sixth	150	M Back (77)	V Popovich (67)	Sydney University	1984/85
Seventh	123	V Popovich (98)	R Glenister (57)	Southern Districts	1983/83
Eighth	123	C Vonwiller (92*)	A Wunsch (43)	Woolpack Wolves	1995/96
Ninth	112*	L Darmody (106*)	S Gibbs (25*)	UNSW A	1980/81
Tenth	53	M Nagarajan (53*)	G Varatharajan (20)	Northern District	1984/85